

32nd St.Souljaz

	32110	ı Sı.Soui	jaz		
Week 1			Week 3		
David Garrard Ryan Grant DeAngelo Williams Maurice Jones-Drew Patrick Crayton Braylon Edwards Dwayne Bowe Kevin Boss Jeff Reed Minnesota Vikings Eric Mangini Chad Pennington Jason Campbell Kevin O'Connell Leon Washington Ahmad Bradshaw Felix Jones Kevin Curtis Jabar Gaffney Buster Davis Malcolm Kelly Donald Lee Martellus Bennett Brandon Coutu Oakland Raiders Jon Gruden	QB JAC \$1000000 @ TEN * RB GNB \$750000 vs MIN * RB CAR \$750000 @ SDG * RB JAC \$750000 @ TEN * WR DAL \$750000 @ CLE * WR CLE \$750000 @ NWE * WR KAN \$750000 @ NWE * KR PIT \$4500000 vs HOU * D/ST MIN \$500000 @ GNB * HC NYJ \$700000 @ MIA * HC NYJ \$700000 @ MIA * QB MIA \$10000000 vs NYJ VS QB NWE \$1000000 vs WAS RAN RB NYJ \$750000 WAS RAN RB NYJ \$750000 vs WAS RAN RB NYG \$750000 vs KAN WS	13 11 11 5 8 1 10 0 9 19 12 29 16 0 2 0 13 0 0 0 0 1 0 0 8 -6	Jason Campbell Maurice Jones-Drew Le'Ron McClain Felix Jones Braylon Edwards Roscoe Parrish Dwayne Bowe David Martin Rian Lindell Minnesota Vikings Jon Gruden Chad Pennington David Garrard Ryan Grant DeAngelo Williams Ahmad Bradshaw Kevin Curtis Patrick Crayton Malcolm Kelly Donald Lee Kevin Boss Jeff Reed Arizona Cardinals Eric Mangini	RB NYG \$750000 vs CIN CWR PHI \$750000 vs PIT CWR DAL \$750000 @ GNB	9 9 9 9 2 2 0 0 0 2 6 8 2 7 1 4 5 0 0 0 0 0 0 0 0 0 0 0 0 0 0 0 0 0 0
W 10	4.1.00000		Jason Campbell	QB WAS \$1000000 @ DAL * 29	9
Week 2 David Garrard Felix Jones Maurice Jones-Drew Ryan Grant Dwayne Bowe Braylon Edwards Patrick Crayton Kevin Boss Jeff Reed Minnesota Vikings Eric Mangini Kevin O'Connell Jason Campbell Chad Pennington Ahmad Bradshaw Leon Washington DeAngelo Williams Malcolm Kelly Buster Davis Jabar Gaffney Kevin Curtis Martellus Bennett Donald Lee Brandon Coutu Arizona Cardinals Jon Gruden	QB JAC \$1000000 vs BUF * RB DAL \$750000 vs PHI * RB JAC \$750000 vs PHI * RB GNB \$750000 vs DUF * WR KAN \$750000 vs DUF * WR CLE \$750000 vs OAK * WR CLE \$750000 vs PHI * TE NYG \$400000 @ STL * K PIT \$450000 @ STL * K PIT \$450000 ws IND * HC NYJ \$700000 vs IND * HC NYJ \$700000 vs NWE * QB NWE \$1000000 @ NYJ QB WAS \$1000000 ws NOR QB MIA \$1000000 @ ARI RB NYG \$750000 ws NOR QB MIA \$1000000 ws NWE RB NYG \$750000 ws NWE RB NYG \$750000 ws NWE RB NYG \$750000 vs NWE RB NYG \$750000 vs CHI WR WAS \$750000 vs NOR WR SDG \$750000 ws NOR WR SDG \$750000 @ DEN WR NWE \$750000 @ DEN WR NWE \$750000 @ DEN TE DAL \$400000 vs PHI TE GNB \$500000 @ DET K SEA \$4500000 vs MIA HC TAM \$200000 vs MIA	15 25 11 5 9 3 2 0 6 37 -6 0 41 7 19 4 5 0 0 0 0 0 0 0 0 0 0 0 0 0 0 0 0 0 0	Jason Campbell Felix Jones Le'Ron McClain Maurice Jones-Drew Dwayne Bowe Braylon Edwards Patrick Crayton Donald Lee Jeff Reed Minnesota Vikings Jon Gruden David Garrard Chad Pennington DeAngelo Williams Ryan Grant T.J. Duckett Malcolm Kelly Roscoe Parrish Kevin Curtis Amani Toomer Kevin Boss David Martin Rian Lindell Arizona Cardinals Eric Mangini	RB DAL \$750000 vs WAS * CO RB BAL \$750000 @ PIT * 21 RB JAC \$750000 vs HOU * 5 WR KAN \$750000 vs DEN * 8 WR CLE \$750000 @ CIN * 8 WR DAL \$750000 WAS * 8 TE GNB \$500000 @ TAM * 0 K PIT \$450000 ws BAL * 15 D/ST MIN \$500000 @ TEN * 33 HC TAM \$200000 vs GNB * 12 QB JAC \$1000000 vs ATL 8 8 RB CAR \$750000 W ATL 8 RB SEA \$750000 @ TAM 2 RB SEA \$750000 @ DAL W WR	0 1 5 8 8 0 5 3 2 4 0 8 2 0 0 0 0 0 0 0 0 0 0 0 0 0 0 0 0 0
	\$17850000 \$17850000		Jason Campbell Maurice Jones-Drew Le'Ron McClain Felix Jones Amani Toomer Dwayne Bowe Steve Breaston Vernon Davis Jeff Reed Minnesota Vikings Jim Zorn Chad Pennington David Garrard T.J. Duckett DeAngelo Williams Kevin Smith Kevin Curtis Braylon Edwards Miles Austin Malcolm Kelly David Martin Kevin Boss Rian Lindell Oakland Raiders Jon Gruden	WR KAN \$750000 @ CAR * 5 WR ARI \$750000 vs BUF * 7 TE SFO \$500000 vs NWE * 0 K PIT \$450000 @ JAC * 9 D/ST MIN \$500000 @ NOR * 81 HC WAS \$650000 @ PHI * 12 QB MIA \$1000000 vs DIG 23 QB JAC \$1000000 vs PIT 21 RB SEA \$750000 ws KAN 41 RB CAR \$750000 vs KAN 41 RB DET \$750000 vs WAS I/R 0 WR PHI \$750000 vs VAS I/R 0 WR DAL \$750000 vs CIN 0 WR WAS \$750000 vs CIN 0 WR WAS \$750000 vs C	38665709123111200002070



32nd St.Souljaz

Week 6	3	Week 9
Jason Campbell Felix Jones Le'Ron McClain Maurice Jones-Drew Steve Breaston Braylon Edwards Amani Toomer Kevin Boss Shaun Suisham Minnesota Vikings Jim Zorn David Garrard Chad Pennington Kevin Smith DeAngelo Williams Malcolm Kelly Dwayne Bowe Miles Austin Kevin Curtis Vernon Davis David Martin Jeff Reed Rian Lindell Arizona Cardinals Jon Gruden	QB WAS \$1000000 vs STL * 17 RB DAL \$750000 @ ARI * 2 RB BAL \$750000 @ IND * -3 RB JAC \$750000 @ DEN * 39 WR ARI \$750000 vs DAL * 21 WR CLE \$750000 vs DAL * 21 WR RYG \$750000 Ws NYG * 28 WR NYG \$750000 @ CLE * 0 TE NYG \$400000 @ CLE * 2 K WAS \$450000 vs DET * 51 HC WAS \$650000 vs DET * 51 HC WAS \$1000000 @ DEN 25 25 QB JAC \$1000000 @ HOU 36 36 RB CAR \$750000 @ MIN 8 <	Jason Campbell QB WAS \$1000000 vs PIT * 8 Maurice Jones-Drew RB JAC \$750000 @ CIN * 17 Le'Ron McClain RB BAL \$750000 @ CIE * 15 Kevin Curtis WR PHI \$750000 @ SEA * 8 Braylon Edwards WR CLE \$750000 vs BAL * 14 Dwayne Bowe WR KAN \$750000 vs BAL * 14 Dwayne Bowe WR KAN \$750000 vs TAM * 8 Steve Breaston WR ARI \$750000 @ STL * 3 David Martin TE MIA \$400000 @ DEN * 0 Shaun Suisham K WAS \$450000 vs PIT * 8 Minnesota Vikings D/ST MIN \$500000 vs PIT * 6 Shaun Suisham HC WAS \$650000 vs PIT * 6 Chad Pennington QB MIA \$1000000 @ DEN 15 David Garrard QB JAC \$1000000 @ CIN 17 DeAngelo Williams RB CAR \$750000 SPIC 0 Chad Pennington RB DAL \$750000 @ CHI 16 Malcolm Kelly WR WAS \$750000 SPIT 0 Chad Pennington TE CAR \$400000 @ STL 0 Dante Rosario TE CAR \$400000 @ STL 56 Jon Gruden HC TAM \$200000 @ KAN 12 TAM \$15200000 TE CAR \$400000 @ STL 56 Jon Gruden HC TAM \$200000 @ KAN 12 TAM \$15200000 TE CAR \$400000 @ STL 56 Jon Gruden HC TAM \$200000 @ KAN 12 TAM \$15200000 TE TAM \$15200000 T
Week 7 Jason Campbell DeAngelo Williams Le'Ron McClain Kevin Smith Braylon Edwards Miles Austin Dwayne Bowe David Martin Jeff Reed Minnesota Vikings Jon Gruden Chad Pennington David Garrard Maurice Jones-Drew Felix Jones Kevin Curtis Domenik Hixon Steve Breaston Malcolm Kelly Vernon Davis Kevin Boss Rian Lindell Arizona Cardinals Jim Zorn	QB WAS \$1000000 vs CLE * 18 RB CAR \$750000 vs NOR * 15 RB BAL \$750000 @ MIA * 3 RB DET \$750000 @ HOU * 14 WR CLE \$750000 @ WAS * 7 WR DAL \$750000 @ STL * 4 WR KAN \$750000 vs TEN * 8 TE MIA \$400000 vs TEN * 8 TE MIA \$400000 vs BAL * 7 K PIT \$450000 @ CIN * 8 D/ST MIN \$500000 @ CIN * 29 HC TAM \$200000 vs SEA * 12 QB MIA \$1000000 vs BAL 25 QB JAC \$1000000 vs BAL 25 QB JAC \$1000000 vs SEA * 12 QB JAC \$1000000 vs SEA * 00 RB DAL \$750000 vs SEA * 12 WR PHI \$750000 vs SEO 0 WR NYG \$750000 vs Vs SEO 0 WR ARI \$750000 vs CLE 0 TE SFO \$500000 @ NYG 0 TE NYG \$400000 vs CLE 0 K BUF \$450000 vs CLE 12 D/ST ARI \$500000 vs CLE 12 \$16050000 vs CLE 12	Chad Pennington QB MIA \$1000000 vs vs 25 Mevin Smith RB DET \$750000 vs JAC * 25 Maurice Jones-Drew RB JAC \$750000 @ DAK * 33 DeAngelo Williams RB CAR \$750000 @ OAK * 36 Braylon Edwards WR CLE \$750000 vs DEN * 1 Steve Breaston WR ARI \$750000 vs SFO * 17 Dwayne Bowe WR KAN \$750000 vs SFO * 17 Brent Celek TE PHI \$4400000 vs NYG * 0 Rian Lindell K BUF \$450000 ws NYG * 0 Rian Lindell K BUF \$450000 ws NYG * 0 Rian Lindell K BUF \$450000 ws SFO * 36 Brad Childress HC MIN \$500000 ws SFO
Week 8 Jason Campbell Le'Ron McClain Maurice Jones-Drew DeAngelo Williams Steve Breaston Dwayne Bowe Braylon Edwards David Martin Jeff Reed Arizona Cardinals Jim Zorn Chad Pennington David Garrard Kevin Smith Felix Jones Correll Buckhalter Malcolm Kelly Kevin Curtis Martellus Bennett Rian Lindell Minnesota Vikings Jon Gruden	QB WAS \$1000000 @ DET * 47 RB BAL \$750000 vs OAK * 4 RB JAC \$750000 vs CLE * 5 RB CAR \$750000 vs ARI * 25 WR ARI \$750000 @ CAR * 9 WR KAN \$750000 @ JAC * 6 TE MIA \$400000 vs BUF * 2 K PIT \$450000 @ CAR * 25 HC WAS \$650000 @ DET * 12 QB MIA \$1000000 vs BUF 37 QB JAC \$1000000 vs CLE 38 RB DET \$750000 vs WAS 6 RB DAL \$750000 vs WAS 6 RB DAL \$750000 vs ATL 2 WR WAS \$750000 vs ATL 4 TE DAL \$400000 vs DAL 66 \$14800000 @ DAL 66	Week 11 QB WAS \$1000000 vs DAL * 19 DeAngelo Williams RB CAR \$750000 vs DAL * 19 Maurice Jones-Drew RB JAC \$750000 vs TEN * 31 Braylon Edwards WR CLE \$750000 @ BUF * 15 Kevin Curtis WR PHI \$750000 @ CIN * 6 Dwayne Bowe WR KAN \$750000 @ SEA * 17 Steve Breaston WR ARI \$750000 @ SEA * 1 David Martin TE MIA \$4400000 vs OAK 0 * Rian Lindell K BUF \$450000 vs CLE * 8 * 1 Rian Lindell K BUF \$450000 vs CLE * 8 * 58 Jon Gruden HC TAM \$200000 vs MIN * 12 *



32nd St.Souljaz

	0211d 0t.00t	anjaz
Week 12		Playoff Week 1
Chad Pennington Kevin Smith Maurice Jones-Drew DeAngelo Williams Steve Breaston Dwayne Bowe Braylon Edwards David Martin David Akers Arizona Cardinals Jon Gruden Jason Campbell David Garrard Felix Jones Le'Ron McClain Early Doucet Malcolm Kelly Kevin Curtis Martellus Bennett Brent Celek Rian Lindell Minnesota Vikings Jim Zorn	QB MIA \$1000000 vs NWE * 52 RB DET \$750000 vs TAM * 11 RB JAC \$750000 vs MIN * 16 RB CAR \$750000 vs MIN * 16 RB CAR \$750000 vs NYG * 8 WR ARI \$750000 vs NYG * 8 WR KAN \$750000 vs BUF * 11 WR CLE \$750000 vs HOU * 8 TE MIA \$400000 vs NWE * 6 K PHI \$450000 @ BAL * 1 D/ST ARI \$500000 vs NYG * 31 HC TAM \$200000 @ DET * 12 QB WAS \$1000000 @ DET * 12 QB JAC \$1000000 vs MIN 35 RB DAL \$750000 vs MIN 35 RB DAL \$750000 vs SFO I/R 0 RB BAL \$750000 vs PHI 21 WR ARI \$750000 vs PHI 21 WR ARI \$750000 vs SYG 0 WR WAS \$750000 @ SEA 1 TE DAL \$400000 @ BAL 1 TE DAL \$400000 @ BAL 1 TE DAL \$400000 ws SFO 66 TE PHI \$450000 @ BAL 2 K BUF \$450000 @ BAL 2 K BUF \$450000 @ BAL 2 D/ST MIN \$500000 @ JAC 88 HC WAS \$650000 @ SEA 12	Chad Pennington QB MIA \$1000000 vs SFO * 26 DeAngelo Williams RB CAR \$750000 vs DEN * 22 Maurice Jones-Drew RB JAC \$750000 vs GNB * 24 Reggie Bush RB NOR \$750000 @ CHI * 5 Dwayne Bowe WR KAN \$750000 vs SDG * 10 Steve Breaston WR ARI \$750000 vs SDG * 10 Steve Breaston WR ARI \$750000 vs SDG * 10 Steve Breaston WR ARI \$750000 vs SDG * 10 Steve Breaston WR ARI \$750000 vs SDG * 12 Stevin Mill * * * 4 * * * 2 David Martin TE MIA \$450000 @ NYJ * * * * *
	\$15200000	Jon Gruden HC TAM \$200000 @ ATL -6 \$15950000
Week 13		
Chad Pennington DeAngelo Williams Maurice Jones-Drew Kevin Smith Dwayne Bowe Kevin Curtis Braylon Edwards David Martin Rian Lindell Minnesota Vikings Jon Gruden David Garrard Jason Campbell Le'Ron McClain Felix Jones Steve Breaston Malcolm Kelly Early Doucet Davone Bess Brent Celek Martellus Bennett Jay Feely Arizona Cardinals Jim Zorn	QB MIA \$1000000 @ STL * 11 RB CAR \$750000 @ GNB * 52 RB JAC \$750000 @ HOU * 5 RB DET \$750000 @ HOU * 4 WR KAN \$750000 WO AK * 2 WR PHI \$750000 VS ARI * 5 WR CLE \$750000 VS IND * 3 TE MIA \$400000 @ STL * -2 K BUF \$450000 VS SFO * -6 D/ST MIN \$500000 VS NOR * 12 QB JAC \$1000000 WOR * 12 QB JAC \$1000000 WOR * 12 QB WAS \$1000000 WOR * 12 QB JAC \$1000000 WOR * 18	Playoff Week 2 Chad Pennington QB MIA \$1000000 ® KAN * 34 Kevin Smith RB DET \$750000 vs NOR * 30 Maurice Jones-Drew RB JAC \$750000 vs IND * 20 DeAngelo Williams RB CAR \$750000 @ NWE * 47 Steve Breaston WR ARI \$750000 @ NWE * 0 Dwayne Bowe WR KAN \$750000 vs MIA * 2 Joshua Cribbs WR CLE \$750000 vs MIA * 2 Joshua Cribbs WR CLE \$750000 vs CIN * 4 David Martin TE MIA \$400000 @ KAN * 7 Jeff Reed K PIT \$450000 @ TEN * -1 Minnesota Vikings D/ST MIN \$500000 vs ATL * 24 Jon
Week 14		Jim Zorn HC WAS \$650000 vs PHI 12 \$16950000
Chad Pennington Reggie Bush Maurice Jones-Drew DeAngelo Williams Mark Clayton Amani Toomer Steve Breaston David Martin Jeff Reed Minnesota Vikings Jim Zorn Jason Campbell David Garrard Kevin Smith Felix Jones Le'Ron McClain Malcolm Kelly Dwayne Bowe Kevin Curtis Martellus Bennett Brent Celek Rian Lindell Arizona Cardinals Jon Gruden	QB MIA \$1000000 @ BUF * 21 RB NOR \$750000 vs ATL * 18 RB JAC \$750000 @ CHI * 17 RB CAR \$750000 vs TAM * 38 WR BAL \$750000 vs WAS * 2 WR NYG \$750000 vs PHI * 2 WR ARI \$450000 @ BUF * 2 K PIT \$450000 @ BAL * 6 D/ST MIN \$500000 @ BAL * -6 QB WAS \$1000000 @ BAL * -6 QB JAC \$1000000 @ PIT I/R <t< td=""><td></td></t<>	



32nd St.Souljaz

Playoff Week 3

QB	MIA	\$1000000	@ NYJ	*	25
RB	CAR	\$750000	@ NOR	*	27
RB	JAC	\$750000	@ BAL	*	9
RB	BAL	\$750000	vs JAC	*	28
WR	KAN	\$750000	@ CIN	*	2
WR	KAN	\$750000	@ CIN	*	15
WR	ARI	\$750000	vs SEA	*	15
TE	MIA	\$400000	@ NYJ	*	0
K	BUF	\$450000	vs NWE	*	-1
D/ST	ARI	\$500000	vs SEA	*	52
HC	TAM	\$200000	vs OAK	*	-6
QB	JAC	\$1000000	@ BAL		12
QB	WAS	\$1000000	@ SFO		32
QB	MIA	\$1000000	@ NYJ		0
RB	NOR	\$750000	vs CAR	I/R	0
RB	DAL	\$750000	@ PHI	I/R	0
RB	DET	\$750000	@ GNB		20
WR	CLE	\$750000	@ PIT		0
WR	PHI	\$750000	vs DAL		1
WR	WAS	\$750000	@ SFO		0
WR	MIA	\$750000	@ NYJ		3
TE	PHI	\$400000	vs DAL		9
TE	DAL	\$400000	@ PHI		1
K	MIA	\$450000	@ NYJ		8
D/ST	MIN	\$500000	vs NYG		28
HC	MIN	\$650000	vs NYG		12
		\$17700000			
	RB RB RWR WR TE K OC QBB RB RWR WR THE K OC QBB RB RWR WR THE K	RB CAR RB JAC RB BAL WR KAN WR ARI TE MIA LOST HC TAM QB JAC QB WIA QB MIA RB NOOR RB DAL RB DET WR CLE WR PHI WR WAS WR MIA TE DMIA D/ST MIN	RB CAR \$750000 RB JAC \$750000 RB BAL \$750000 WR KAN \$750000 WR KAN \$750000 WR ARI \$750000 WR ARI \$450000 D/ST ARI \$500000 HC TAM \$200000 QB JAC \$1000000 QB MIA \$1000000 QB MIA \$750000 RB DAL \$750000 RB DET \$750000 WR CLE \$750000 WR WAS \$750000	RB CAR \$750000 @ NOR RB JAC \$750000 @ BAL RB BAL \$750000 % BAL RB BAL \$750000 @ CIN WR KAN \$750000 @ CIN WR ARI \$750000 % CIN WR ARI \$750000 % SEA TE MIA \$450000 vs NWE D/ST ARI \$500000 vs OAK QB JAC \$1000000 @ SAL QB MIA \$1000000 @ SFO QB MIA \$1000000 WS OAK QB MIA \$1000000 WS OAK QB MIA \$1000000 WS OAK QB MIA \$1000000 WS PJ RB DAL \$750000 WS PJ WR PHI \$750000 WS PJ WR WH \$750000 WS PJ WR WH \$750000 WS	RB CAR \$1000000 @ NOR * RB JAC \$750000 @ NOR * RB JAC \$750000 @ BAL * RB BAL \$750000 @ CIN * WR KAN \$750000 @ CIN * WR ARI \$750000 WS SEA * TE MIA \$400000 @ NYJ * K BUF \$450000 VS NWE * D/ST ARI \$500000 VS OAK * HC TAM \$200000 VS OAK * QB WAS \$1000000 @ BAL * QB WAS \$1000000 @ NYJ R RB NDA \$750000 @ PHI I/R RB DAL \$750000 @ PHI I/R RB DET \$750000 @ PHI I/R RB DET \$750000 @ PHI I/R </td



		3xSBC		
Week 1			Week 3	
Matt Hasselbeck Sammy Morris QB SEA \$1000000 @ BL Sammy Morris RB NWE \$750000 vs KA Earnest Graham RB TAM \$750000 @ NG Julius Jones RB SEA \$750000 @ NG Joey Galloway WR TAM \$750000 @ NG Antwaan Randle El WR WAS \$750000 @ NG Wes Welker WR NWE \$750000 w KA Benjamin Watson TE NWE \$500000 vs KA Rob Bironas K TEN \$450000 vs KA New England Patriots D/ST NWE \$500000 vs KA Bill Belichick HC NWE \$200000 vs KA Kurt Warner QB ARI \$1000000 vs DE Matt Ryan QB GB ARI \$1000000 vs DE Brian Brohm QB GB ARI \$1000000 vs DE Joe Jurevicius	N R F R G N N C N N O T N M N L T B L A F N L	16 16 13 7 5 7 2 0 7 54 12 22 22 20 0 13 0 5 9 0 0 5 4 18	Kurt Warner Sammy Morris Earnest Graham Julius Jones Antwaan Randle El Wes Welker Roddy White John Carlson Rob Bironas New England Patriots Bill Belichick Matt Hasselbeck Matt Ryan Brian Brohm Deuce McAllister Justin Fargas Pierre Thomas Joey Galloway Joe Jurevicius Sidney Rice Jerome Simpson Benjamin Watson Dustin Keller Mason Crosby Detroit Lions Rod Marinelli	QB ARI \$1000000 @ WAS * 25 RB NWE \$750000 vs MIA * 3 RB TAM \$750000 @ CHI * 3 RB SEA \$750000 vs ARI * 29 WR WAS \$750000 vs ARI * 14 WR NWE \$750000 vs MIA * 6 WR ATL \$750000 vs KAN * 22 TE SEA \$400000 vs HOU * 8 MY NWE \$500000 vs MIA * -6 QB SEA \$1000000 vs STL 19 QB ATL \$1000000 vs KAN 24 QB GNB \$1000000 vs KAN 24 QB GNB \$1000000 vs MAL 0 RB NOR \$750000 @ DEN 0 RB NOR \$750000 </td
·			Rod Marinelli	\$17350000
Week 2 Matt Ryan QB ATL \$1000000 @ TA	M *	5	Week 4	
Matt Hasselbeck QB SEA S750000 SEA	LNJJR LONJJT A OOSN) M. /EJTB	34 5 11 7 2 1 7 6 31 12 0 56 8 29 1 0 0 5 0 1 0 0 1 0	Kurt Warner Pierre Thomas Earnest Graham Roddy White Brandon Lloyd Bryant Johnson Antwaan Randle El Dustin Keller Rob Bironas Atlanta Falcons John Harbaugh Brian Brohm Matt Ryan Matt Hasselbeck Julius Jones Justin Fargas Deuce McAllister Sammy Morris Sidney Rice Wes Welker Joe Jurevicius Joey Galloway John Carlson Benjamin Watson Mason Crosby New England Patriots Bill Belichick	QB ARI \$1000000 @ NYJ * 52 RB NOR \$750000 vs SFO * 0 RB TAM \$750000 vs GNB * 30 WR ATL \$750000 @ CAR * 9 WR CHI \$750000 @ NOR * 0 WR SFO \$750000 @ NOR * 0 WR WAS \$750000 @ DAL * 9 TE NYJ \$400000 vs ARI * 8 K TEN \$450000 vs MIN * 14 D/ST ATL \$500000 vs ARI * 8 K TEN \$450000 ws ARI * 4 HC BAL \$650000 @ CAR 32 HC BAL \$650000 @ TAM 0 QB SEA \$1000000 CDAR 12 QB SEA<



		3xSBC			
Week 5			Week 7		
Matt Ryan QB ATL Earnest Graham RB TAM Julius Jones RB SEA Antwaan Randle EI WR WAS Bryant Johnson WR SFO Wes Welker WR NWE Roddy White WR ATL Benjamin Watson TE NWE Rob Bironas K TEN Atlanta Falcons D/ST ATL Bill Belichick HC NWE Matt Hasselbeck QB SEA Kurt Warner QB ARI Brian Brohm QB GNB Sammy Morris RB NWE Deuce McAllister RB NOR Justin Fargas RB OAK Pierre Thomas RB NOR Joey Galloway WR TAM Joe Jurevicius WR CLE Brandon Lloyd WR CHI Roscoe Parrish WR BUF Dustin Keller TE NYJ John Carlson TE SEA Mason Crosby New England Patriots John Harbaugh	\$1000000 @ GNB	25 9 10 21 2 7 24 1 8 43 12 4 33 0 9 2 0 0 0 0 0 0 0 7 31 -6	Earnest Graham Julius Jones Antwaan Randle El Bryant Johnson Brandon Lloyd Wes Welker Dustin Keller Rob Bironas New England Patriots John Harbaugh Matt Hasselbeck Kurt Warner Matt Ryan Brian Brohm Sammy Morris Deuce McAllister Justin Fargas Pierre Thomas Joey Galloway Joe Jurevicius Roddy White Roscoe Parrish Benjamin Watson John Carlson Mason Crosby Atlanta Falcons	QB CIN \$1000000 vs PIT * RB TAM \$750000 vs SEA * RB SEA \$750000 @ TAM * WR WAS \$750000 vs CLE * WR SFO \$750000 vs CLE * WR CHI \$750000 vs MIN * WR NWE \$750000 vs DEN * TE NYJ \$400000 @ OAK * K TEN \$450000 @ SAN * D/ST NWE \$500000 vs DEN * HC BAL \$650000 @ MIA * QB SEA \$1000000 @ TAM I/R QB ARI \$1000000 de TAM I/R QB ARI \$1000000 vs IND RB NWE \$750000 vs DEN * RB NOR \$750000 vs DEN RB RB NOR \$750000 vs NYJ RB NOR \$750000 @ CAR RB OAK \$750000 @ CAR WR TAM \$750000 @ CAR WR TAM \$750000 @ CAR WR TAM \$750000 @ WAS WR CLE \$750000 @ WAS WR ATL \$750000 de CAR WR TAM \$750000 vs SDG TE NWE \$500000 vs DEN TE SEA \$400000 @ TAM K GNB \$450000 vs DEN TE SEA \$400000 @ TAM K GNB \$4500000 vs DEN TE SEA \$400000 ws IND D/ST ATL \$500000 vs DEN TE SEA \$400000 de TAM K GNB \$4500000 vs IND D/ST ATL \$500000 vs DEN	18 20 5 5 0 0 12 0 14 76 12 0 0 0 31 5 12 0 0 0 14 7 0 0 0 14 15 10 0 0 0 0 0 0 0 0 0 0 0 0 0 0 0 0 0
Week 6	\$ 18330000		DIII Delichick	\$19550000 VS DEN	12
Kurt Warner Julius Jones RB SEA Earnest Graham Roddy White WR ATL Wes Welker Bryant Johnson Antwaan Randle El Dustin Keller Mason Crosby Atlanta Falcons Bill Belichick Brian Brohm Matt Ryan Justin Fargas Deuce McAllister Sammy Morris Ramy Morris	\$1000000 vs DAL * \$750000 vs GNB * \$750000 vs CAR * \$750000 vs CHI * \$750000 vs PHI * \$750000 vs STL * \$400000 vs CIN * \$450000 vs CHI * \$200000 vs CHI * \$1000000 vs CHI vs C	23 6 16 22 7 0 8 0 17 40 -6 0 37 0 1 5 8 18 0 0 0 0 1 1 5 8 0 1 1 1 5 8 0 0 0 0 0 0 0 0 0 0 0 0 0 0 0 0 0 0	Julius Jones Earnest Graham Roddy White Wes Welker Bryant Johnson Antwaan Randle El Benjamin Watson Rob Bironas New England Patriots Bill Belichick Brian Brohm Matt Ryan Ryan Fitzpatrick Matt Hasselbeck Pierre Thomas Justin Fargas Deuce McAllister Sammy Morris Roscoe Parrish Brandon Lloyd Joe Jurevicius Joey Galloway John Carlson Dustin Keller Mason Crosby Atlanta Falcons	QB ARI \$1000000 @ CAR * RB SEA \$750000 @ SFO * RB TAM \$750000 @ DAL * WR ATL \$750000 @ DAL * WR NWE \$750000 vs STL * WR SFO \$750000 vs STL * WR WAS \$750000 vs STL * TE NWE \$500000 vs STL * K TEN \$450000 vs STL * HC NWE \$500000 vs STL * HC NWE \$200000 vs STL * HC NWE \$200000 vs STL * HC NWE \$1000000 vs STL * HC NWE \$200000 vs STL * HC NWE \$1000000 @ HOU QB SEA \$1000000 @ HOU QB SEA \$1000000 @ SFO I/R RB NOR \$750000 vs SDG RB NWE \$750000 vs SDG RB NWE \$750000 vs SDG RB NWE \$750000 vs STL WR BUF \$750000 ws STL WR BUF \$750000 @ BAL RB NOR \$750000 @ SFO TE NYJ \$400000 @ SFO TE NYJ \$400000 vs KAN K GNB \$450000 K GNB \$450000 vs OAK \$19550000 vs OAK	48 3 9 28 7 3 4 1 11 52 12 0 25 9 0 2 4 21 0 3 1 3 0 3 1 1 0 0 0 0 0 0 0 0 0 0 0 0 0



		3xSBC		
Week 9			Week 11	
Matt Ryan QB Earnest Graham RB Julius Jones RB Joey Galloway WR Antwaan Randle EI WR Wes Welker WR Roddy White WR John Carlson TE Rob Bironas K Atlanta Falcons D/ST Bill Belichick HC Matt Hasselbeck QB Kurt Warner QB Ryan Fitzpatrick QB Brian Brohm QB Sammy Morris RB Deuce McAllister RB Justin Fargas RB Jierre Thomas RB Joe Jurevicius WR Bryant Johnson WR Brandon Lloyd WR Brandon Lloyd WR Roscoe Parrish WR Benjamin Watson TE Mason Crosby New England Patriots JO/ST JOHN	NWE \$200000 @ IND * SEA \$1000000 vs PHI I/R ARI \$1000000 @ STL CIN \$1000000 @ TEN NWE \$750000 @ IND NOR \$750000 <bye> OAK \$750000 <bye> CLE \$750000 <bye> CLE \$750000 <bye> CHI \$750000 <bye> CHI \$750000 vs DET BUF \$750000 vs NYJ NWE \$500000 @ IND NYJ \$400000 @ BUF GNB \$450000 @ TEN</bye></bye></bye></bye></bye>	26 23 6 2 2 3 5 3 13 51 -6 0 47 28 0 0 0 0 0 1 1 1 11 118 112	Deuce McAllister Earnest Graham Julius Jones Jerheme Urban Wes Welker Roddy White John Carlson Bill Belichick Matt Hasselbeck J.T. O'Sullivan Ryan Fitzpatrick Matt Ryan Sammy Morris Justin Fargas Pierre Thomas Joey Galloway Joe Jurevicius Antwaan Randle El Brandon Lloyd Roscoe Parrish Benjamin Watson TE Roddy White West West West West Matt Ryan Dustin Keller Mason Crosby New England Patriots RI Roddy West Roddy Wes	D/ST MIA \$500000 vs OAK * 43 HC NWE \$200000 vs NYJ * -6 QB SEA \$1000000 vs ARI I/R 10 QB SFO \$1000000 vs PHI 28 QB CIN \$1000000 vs PHI 28 QB ATL \$1000000 vs DEN 17 RB NWE \$750000 ws NYJ 2 RB OAK \$750000 @ KAN 26 WR TAM \$750000 ws MIN 0 WR CLE \$750000 ws DAL 1/R 0 WR WAS \$750000 ws DAL 2 WR CHI \$750000 ws DAL 2 WR CHI \$750000 ws CLE 2 TE NWE \$500000 vs NYJ 11 TE NYJ \$400000 ® NWE 8
Week 10	\$19550000		Week 12	\$19550000
Kurt Warner Julius Jones RB Justin Fargas RB Deuce McAllister RB Roddy White WR Wes Welker WR Jerheme Urban John Carlson TE Rob Bironas Kimiami Dolphins D/ST John Harbaugh HC Brian Brohm QB Matt Ryan Ryan Fitzpatrick QB Pierre Thomas Earnest Graham Sammy Morris RB Roscoe Parrish Brandon Lloyd Antwaan Randle El Joe Jurevicius WR Joey Galloway Dustin Keller Benjamin Watson Mason Crosby K Atlanta Falcons BIR RB	BAL \$650000 @ HOU * GNB \$1000000 @ MIN ATL \$1000000 vs NOR CIN \$1000000 vs NOR CIN \$1000000 @ MIA I/R NOR \$750000 @ ATL TAM \$750000 vs BUF BUF \$750000 vs BUF BUF \$750000 vs TEN WAS \$750000 vs DEN I/R TAM \$750000 vs DEN I/R TAM \$750000 vs STL NYJ \$400000 vs STL NWE \$500000 vs BUF GNB \$450000 @ MIN	52 11 12 10 12 15 3 5 2 36 12 0 33 0 0 6 0 0 0 0 0 21 0	Julius Jones Justin Fargas Ri Deuce McAllister Roddy White Wes Welker Antwaan Randle El Benjamin Watson Mason Crosby Miami Dolphins Bill Belichick Matt Ryan Ryan Fitzpatrick J.T. O'Sullivan Qi Matt Hasselbeck Pierre Thomas Earnest Graham Sammy Morris Ri Roscoe Parrish Brandon Lloyd Jerheme Urban Joe Jurevicius Woey Galloway John Carlson Dustin Keller Rob Bironas Keller Rob Bironas Ri Ri Roscoe Rerish Roscoe Parrish Roscoe Parrish Roscoe Parrish Roscoe Rerish Roscoe Rerish Rob Bironas Ri Rob Bironas	D/ST MIA \$500000 vs NWE * 37 HC NWE \$200000 @ MIA * 12 QB ATL \$1000000 @ PIT 15 QB CIN \$1000000 @ PIT 15 QB SFO \$1000000 @ DAL 0 QB SEA \$1000000 vs WAS I/R 14 RB NOR \$750000 ws GNB 30 RB TAM \$750000 @ MIA 2 WR BUF \$750000 @ KAN 0 WR CHI \$750000 @ STL 0 WR CLE \$750000 vs HOU I/R 0 WR CLE \$750000 vs HOU I/R 0 WR TAM \$750000 @ DET 0 WR TAM \$750000 Ws HOU I/R 0 WR TAM \$750000 @ DET 0 <



		3xSBC		
Week 13			Playoff Week 1	
Roddy White Johnnie Lee Higgins WR Dustin Keller TE Rob Bironas K Miami Dolphins D/ST John Harbaugh HC Matt Hasselbeck QB Kurt Warner QB J.T. O'Sullivan QB Sammy Morris RB Earnest Graham Julius Jones RB Joey Galloway Joe Jurevicius WR Antwaan Randle El WR Brandon Lloyd Benjamin Watson TE Mason Crosby K WR WR WR WR HORDER WR HORDER WR WR HORDER HORDER WR HORDER HORD	ATL \$1000000 @ SDG * NOR \$750000 @ TAM * OAK \$750000	2	Wes Welker W Roddy White W John Carlson TE Rob Bironas K Miami Dolphins D Bill Belichick H Matt Hasselbeck QI J.T. O'Sullivan QI Matt Ryan QI Deuce McAllister RI Earnest Graham RI Julius Jones RI Joey Galloway W Joe Jurevicius W Jerheme Urban W Brandon Lloyd W Johnnie Lee Higgins W Benjamin Watson TE Mason Crosby K	RB NWE \$750000 @ OAK * 24 RB OAK \$750000 vs NWE * 10 RB NOR \$750000 @ CHI * 29 WR WAS \$750000 @ CHI * 0 WR NWE \$750000 @ OAK * 12 WR ATL \$750000 ws TAM * 6 TE SEA \$400000 @ STL * 7 (TEN \$450000 @ OAK * 12 OST MIA \$500000 ws SFO * 60 OHC NWE \$200000 @ OAK * 12 DB SEA \$1000000 @ STL 0 DB SFO \$1000000 @ STL 0 DB SFO \$1000000 @ STL 0 DB SFO \$1000000 ws TAM 12 DB ATL \$1000000 ws TAM 12 DB SEA \$750000 @ CHI 0 DB SEA \$750000 @ CHI 0 DB SEA \$750000 @ CHI 0 DB SEA \$750000 @ ATL 1/R 0 DB SEA \$750000 @ ATL 1/R 0 DB TAM \$750000 @ ATL 1/R 0 DB TAM \$750000 @ ATL 1/R 0 DB TAM \$750000 @ TAM 12 DB TAM \$750000 @ TAM 14 DB TAM \$750000 @ TAM 15 DB TAM \$750000 WS TAM 15 DB TAM \$750000 WS TAM 16 DB TAM \$750000 WS TAM 17 DB TAM \$750000 WS TAM 17 DB TAM \$750000 WS TAM 18 DB TAM \$750000 WS TAM 19 DB TAM \$750000 WS
Week 14			Playoff Week 2	
Wes Welker WR Antwaan Randle EI WR Dustin Keller TE Mason Crosby K Miami Dolphins D/ST John Harbaugh HC Matt Ryan QB J.T. O'Sullivan QB Matt Hasselbeck QB Julius Jones RB Earnest Graham RB Deuce McAllister RB Johnnie Lee Higgins WR Brandon Lloyd WR Jerheme Urban WR Joe Jurevicius WR Joey Galloway WR John Carlson TE Benjamin Watson TE Rob Bironas K New England Patriots D/ST	ARI \$1000000 vs STL * NOR \$750000 vs ATL * OAK \$750000 @ SDG * NWE \$750000 @ SEA * NWE \$750000 @ NOR * NWE \$750000 @ SEA * WAS \$750000 @ BAL * NYJ \$400000 @ SFO * GNB \$450000 vs HOU * BAL \$650000 vs WAS * ATL \$1000000 @ NOR * SFO \$1000000 vs NYJ SEA \$1000000 vs NWE SEA \$750000 vs NWE SEA \$750000 vs ATL OAK \$750000 @ CAR I/R NOR \$750000 ws ATL OAK \$750000 vs ATL OAK \$750000 ws ATL OAK \$7500000 ws ATL OAK \$750000 ws ATL OAK \$7500000 ws ATL OAK	0 2 0 0	Roddy White W Wes Welker W John Carlson TE Rob Bironas K Miami Dolphins D Bill Belichick H Matt Ryan QI J.T. O'Sullivan QI Matt Hasselbeck QI Julius Jones RE Earnest Graham RE Deuce McAllister RE Jabar Gaffney W Jorheme Urban W Antwaan Randle El Joe Jurevicius W Joey Galloway W Dustin Keller TE Benjamin Watson TE Mason Crosby K	RB NOR \$750000 @ DET * 18 RB OAK \$750000 vs HOU * 13 RB NWE \$750000 vs ARI * 15 WR OAK \$750000 vs HOU * 35 WR ATL \$750000 ws HOU * 35 WR ATL \$750000 vs HOU * 35 WR ATL \$750000 vs HOU * 35 WR ATL \$750000 ws HOU * 35 WR ATL \$750000 ws HOU * 35 WR ATL \$750000 @ MIN * 2 WR NWE \$750000 vs ARI * 12 TE SEA \$400000 vs NYJ * 7 K TEN \$450000 vs PIT * 8 DOST MIA \$500000 @ KAN * 56 HC NWE \$200000 vs ARI * 12 DB ATL \$1000000 @ MIN 14 DB SFO \$1000000 @ STL 0 DB SEA \$1000000 ws NYJ 0 DB SEA \$750000 vs NYJ 0 DB SEA \$750000 vs NYJ 0 DB SEA \$750000 vs NYJ 0 DB SEA \$750000 ws ARI 9 WR NWE \$750000 ws ARI 9 WR NWE \$750000 @ DET 17 WR NWE \$750000 ws PHI 17 WR NWE \$750000 ws PHI 1 1 WR CLE \$750000 vs CIN I/R 0 WR TAM \$750000 vs CIN I/R 0 WR TAM \$750000 vs CIN I/R 0 WR TAM \$750000 ws CIN I/R 0 WR TAM \$750000 vs ARI 0 WR GOS TAN TAM \$750000 vs CIN I/R 0 WR GOS TAN TAM \$750000 vs CIN I/R 0 WR GOS TAN TAM \$750000 vs CIN I/R 0 WR GOS TAN TAM \$750000 vs CIN I/R 0 WR GOS TAN TAM \$750000 vs CIN I/R 0 WR GOS TAN TAM \$750000 vs CIN I/R 0 WR GOS TAN TAM \$750000 vs CIN I/R 0 WR GOS TAN TAM \$750000 vs CIN I/R 0 WR GOS TAN TAM \$750000 vs CIN I/R 0 WR GOS TAN TAM \$750000 vs CIN I/R 0 WR GOS TAN TAM \$750000 vs CIN I/R 0 WR GOS TAN TAM \$750000 vs CIN I/R 0 WR GOS TAN TAM \$750000 vs CIN I/R 0 WR GOS TAN TAM \$750000 vs CIN I/R 0 WR GOS TAN TAM \$750000 vs CIN I/R 0 WR GOS TAN TAM \$750000 vs CIN I/R 0 WR GOS TAN TAM \$750000 vs CIN I/R 0 WR GOS TAN TAM \$750000 vs CIN I/R 0 WR GOS TAN TAM \$750000 vs CIN I/R 0 WR GOS TAN TAM

www.rtsports.com Rosters by Week 16-Mar-2009 12:48 PM Eastern

3xSBC

Playoff W	eek	3
-----------	-----	---



Death Dealerz

Week 1		_			Week 4					
Week 1 Peyton Manning Jamal Lewis Joseph Addai Maurice Morris Isaac Bruce T.J. Houshmandzadeh Greg Jennings Antonio Gates Stephen Gostkowski Tennessee Titans Wade Phillips Matt Cassel Vince Young Tarvaris Jackson Ahman Green Kenton Keith Steve Slaton Hines Ward Dennis Northcutt Nate Burleson Shaun McDonald Early Doucet Marcedes Lewis Owen Daniels Jason Hanson Green Bay Packers	RB CLE SRB IND SRB SEA SWR SFO SWR CIN SRB SEA	1000000 vs CHI \$750000 vs DAL \$750000 vs CHI \$750000 @ BUF \$750000 ws ARI \$750000 vs MIN \$500000 vs CAR \$500000 vs KAN \$500000 vs KAN \$500000 vs JAC \$200000 @ CLE 1000000 ws JAC 1000000 ws JAC 1000000 ws JAC 1000000 ws JAC 1000000 ws HOU \$750000 @ PIT \$750000 @ TEN \$750000 @ TEN \$750000 @ TEN \$750000 @ TEN \$500000 @ TEN	* * * * * * * * * * *	26 9 6 4 0 4 9 9 6 64 12 18 7 22 3 0 6 19 1 1 2 2 3 3 5 5 8 8 9 9 1 1 2 3 5 6 6 7 9 9 9 1 1 2 3 6 6 6 7 9 9 9 1 1 2 2 3 6 6 7 8 9 9 9 9 9 9 9 9 9 9 9 9 9	Week 4 Brian Griese Steve Slaton Jamal Lewis Hank Baskett Greg Jennings T.J. Houshmandzadeh Hines Ward Antonio Gates Josh Scobee Tennessee Titans Jeff Fisher Tarvaris Jackson Matt Cassel Peyton Manning Maurice Morris Joseph Addai Shaun McDonald Dennis Northcutt Isaac Bruce Owen Daniels Stephen Gostkowski Jason Hanson Green Bay Packers Wade Phillips	QB RBB WR WR WR TE K D/ST HCB QB RBB WR WR TE K D/ST HCB CB RBB WR WR TE K K D/ST HC	TAM HOU CLE PHI GNB CIN PIT SDG JAC TEN MWE IND SEA IND SFO HOW DET GNB DAL	\$1000000 vs GNB \$750000 @ JAC \$750000 @ CIN \$750000 @ CHI \$750000 vs CLE \$750000 vs BAL \$500000 vs MIN \$200000 vs MIN \$1000000 vs MIN \$1000000 dbye> \$1000000 dbye> \$750000 dbye> \$750000 dbye> \$750000 dbye> \$750000 vs HOU \$750000 vs HOU \$750000 dbye> \$750000 dbye> \$750000 ws HOU \$750000 ws HOU \$750000 ws HOU \$750000 ws HOU \$750000 ws HOU \$750000 dbye> \$500000 dbye> \$4500000 dbye> \$4500000 dbye> \$4500000 dbye> \$4500000 ws WAS \$160500000 ws WAS	* * * * * * * * * * * * *	8 19 23 1 27 5 5 11 16 76 12 12 0 0 0 0 0 11 8 0 0 5 3
Jeff Fisher	HC TEN \$	\$200000 vs JAC		12	Week 5					
Week 2 Peyton Manning Joseph Addai Jamal Lewis Hank Baskett Greg Jennings Hines Ward Isaac Bruce Antonio Gates Stephen Gostkowski Tennessee Titans Jeff Fisher Tarvaris Jackson Matt Cassel Maurice Morris Steve Slaton Shaun McDonald T.J. Houshmandzadeh Dennis Northcutt Owen Daniels Jason Hanson Green Bay Packers Wade Phillips	QB IND \$1 RB IND \$ RB CLE \$ WR PHI \$ WR GNB \$ WR PIT \$ WR SFO \$ TE SDG \$ K NWE \$ D/ST TEN \$ HC TEN \$ QB MIN \$1 QB NWE \$1 RB SEA \$ RB HOU \$ WR DET \$ WR DET \$ WR JAC \$ TE HOU \$ K DET \$ HC GNB \$ HC DAL \$	1000000 @ MIN \$750000 @ MIN \$750000 @ MIN \$750000 @ DAL \$750000 @ DET \$750000 @ DET \$750000 @ DEN \$500000 @ DEN \$500000 @ CIN \$500000 @ CIN \$500000 W SFO \$750000 vs SFO \$750000 vs GNB \$750000 vs GNB	· · · · · · · · · · · · · · · · · · ·	33 16 8 1 21 11 20 6 14 50 12 5 14 0 0 2 2 3 0 22 76	Matt Cassel Joseph Addai Steve Slaton Hines Ward T.J. Houshmandzadeh Greg Jennings Hank Baskett Antonio Gates Josh Scobee Tennessee Titans Jeff Fisher Brian Griese Peyton Manning Jamal Lewis Maurice Morris Isaac Bruce Dennis Northcutt Shaun McDonald Owen Daniels Jason Hanson Green Bay Packers Wade Phillips Week 6 Peyton Manning	QB RB WR WR WR TE K D/ST HCB QB RB WR WR TE K D/ST HCB QB RB RB WR WR TE K D/ST HCB QB RB RB WR WR TE K D/ST HCB RB RB WR RB WR RB RB RB RB RB RB RB RB RB RB RB RB RB	TEN TAM IND CLE SEA SFO JAC DET HOU DET	\$1000000 @ SFO \$750000 @ HOU \$750000 vs IND \$750000 @ DAL \$750000 ws ATL \$750000 ws ATL \$500000 @ BAL \$200000 @ BAL \$1000000 @ HOU \$750000 ws PIT \$500000 ws PIT \$750000 vs PIT \$750000 vs PIT \$750000 vs PIT \$750000 vs CHI \$500000 vs CHI \$4500000 vs CHI \$4500000 vs CHI \$2000000 vs CIN \$1000000 vs CIN	* * * * * * * * * * * * * * * * * * * *	21 20 32 15 20 14 0 1 3 40 12 8 29 0 0 16 0 0 4 1 3 3 12
Week 3 Matt Cassel Jamal Lewis Joseph Addai Isaac Bruce Hines Ward Greg Jennings Hank Baskett Antonio Gates Stephen Gostkowski Tennessee Titans Jeff Fisher Peyton Manning Tarvaris Jackson Steve Slaton Maurice Morris Dennis Northcutt T.J. Houshmandzadeh Shaun McDonald Owen Daniels Jason Hanson Green Bay Packers Wade Phillips	RB CLE	1000000 vs MIA \$750000 @ BAL \$750000 vs JAC \$750000 vs DET \$750000 vs DAL \$750000 vs PIT \$500000 vs NYJ \$500000 vs HOU \$500000 vs HOU \$200000 vs HOU 1000000 vs JAC 1000000 vs CAR \$750000 @ TEN \$750000 @ IND \$750000 @ IND \$750000 @ SFO \$500000 @ SFO \$500000 ws DAL \$200000 @ GNB \$600000 ws DAL	* * * * * * * * * * * * * * * * * * * *	12 9 31 7 3 16 8 8 9 83 12 15 0 25 0 0 25 1 7 16 53 12	Steve Slaton Joseph Addai Hank Baskett Greg Jennings T.J. Houshmandzadeh Isaac Bruce Antonio Gates Josh Scobee Green Bay Packers Wade Phillips Matt Cassel Brian Griese Kevin Faulk Jamal Lewis Shaun McDonald Dennis Northcutt Hines Ward Owen Daniels Jason Hanson Tennessee Titans Jeff Fisher	RB RB WR WR WR TE K D/ST HC QB RB RB WR WR TE K	HOU IND PHI GNB CIN SFO SDG JAC	\$750000 vs MIA \$750000 vs BAL \$750000 @ SFO \$750000 @ SEA \$750000 @ SEA \$750000 vs PHI \$500000 @ DEN \$450000 @ SEA \$200000 @ SEA \$200000 @ SEA \$200000 @ SDG \$1000000 vs CAR \$750000 @ SDG \$750000 @ SDG \$750000 @ SDG \$750000 ws NYG \$750000 @ DEN \$750000 @ DEN \$750000 dybe> \$500000 vs MIA \$450000 @ MIN \$500000 cbye> \$200000 \$200000 \$200000 \$14550000	* * * * * * * * *	8 0 9 14 4 2 9 8 36 -6 14 0 7 22 0 4 0 7 5 0 0



Death Dealerz

	_ •	Jan Doalo			
Week 7			Week 10		
Peyton Manning Jamal Lewis Steve Slaton Isaac Bruce Hines Ward T.J. Houshmandzadeh Greg Jennings Antonio Gates Jason Hanson Tennessee Titans Jeff Fisher Brian Griese Matt Cassel Kevin Faulk Joseph Addai Dennis Northcutt Shaun McDonald Hank Baskett Owen Daniels Josh Scobee Green Bay Packers Wade Phillips	QB IND \$1000000 @ GNB * RB CLE \$750000 @ WAS * RB HOU \$750000 WS DET * WR SFO \$750000 @ NYG * WR PIT \$750000 @ CIN * WR CIN \$750000 Vs PIT * WR GNB \$750000 Vs IND * TE SDG \$500000 @ BUF * K DET \$450000 @ HOU * D/ST TEN \$500000 @ KAN * HC TEN \$200000 @ KAN * HC TEN \$200000 Vs SEA VS DEN RB IND \$750000 Vs DEN NB RB IND \$750000 CDR VS WR DET \$750000 VS DEN VS WR PHI \$750000 VS DEN VS </td <td>9 12 21 4 12 5 3 5 23 37 12 0 33 5 0 0 18 0 69 -6</td> <td>Peyton Manning Steve Slaton Kevin Faulk Jamal Lewis Greg Jennings Hines Ward Isaac Bruce Antonio Gates Jason Hanson Tennessee Titans Jeff Fisher Matt Cassel Brian Griese Joseph Addai Hank Baskett Shaun McDonald T.J. Houshmandzadeh Dennis Northcutt Owen Daniels Josh Scobee Green Bay Packers Wade Phillips</td> <td>RB CLE \$750000 vs DEN</td> <td>* 37 * 1 * 1 * 21 * 3 * 16 * 1 * 12 * -1 * 41 * 12 23 0 6 6 3 0 2 1 8 80 0</td>	9 12 21 4 12 5 3 5 23 37 12 0 33 5 0 0 18 0 69 -6	Peyton Manning Steve Slaton Kevin Faulk Jamal Lewis Greg Jennings Hines Ward Isaac Bruce Antonio Gates Jason Hanson Tennessee Titans Jeff Fisher Matt Cassel Brian Griese Joseph Addai Hank Baskett Shaun McDonald T.J. Houshmandzadeh Dennis Northcutt Owen Daniels Josh Scobee Green Bay Packers Wade Phillips	RB CLE \$750000 vs DEN	* 37 * 1 * 1 * 21 * 3 * 16 * 1 * 12 * -1 * 41 * 12 23 0 6 6 3 0 2 1 8 80 0
Week 8			Week 11		
Peyton Manning Steve Slaton Kevin Faulk Jamal Lewis T.J. Houshmandzadeh Hines Ward Isaac Bruce Antonio Gates Jason Hanson Tennessee Titans Wade Phillips Matt Cassel Brian Griese Joseph Addai Hank Baskett Greg Jennings Shaun McDonald Dennis Northcutt Owen Daniels Josh Scobee Green Bay Packers Jeff Fisher	QB IND \$1000000 @ TEN * RB HOU \$750000 vs CIN * RB NWE \$750000 vs STL * RB CLE \$750000 @ JAC * WR CIN \$750000 @ HOU * WR PIT \$750000 vs NYG * WR SFO \$750000 vs NYG * TE SDG \$500000 @ NOR * K DET \$450000 vs IND * HC DAL \$200000 vs TAM * QB TAM \$1000000 Ws TAM * QB TAM \$1000000 @ DAL R RB IND \$750000 @ TEN W WR PHI \$750000 vs WAS W WR DET \$750000 vs WAS W WR JAC \$750000 vs CLE TE <td>35 15 18 22 5 3 4 15 6 49 12 22 0 0 0 0 6 4 2 10 0</td> <td>Peyton Manning Jamal Lewis Steve Slaton Isaac Bruce Hines Ward T.J. Houshmandzadeh Greg Jennings Antonio Gates Jason Hanson Tennessee Titans Jeff Fisher Brian Griese Matt Cassel Kevin Faulk Joseph Addai Dennis Northcutt Shaun McDonald Hank Baskett Owen Daniels Josh Scobee Green Bay Packers Wade Phillips</td> <td>QB IND \$1000000 vs HOU RB CLE \$750000 @ BUF RB HOU \$750000 @ IND WR SFO \$750000 vs STL WR PIT \$750000 vs PHI WR GIN \$750000 vs PHI WR GNB \$750000 vs PHI WR GNB \$500000 @ PIT K DET \$450000 @ CAR D/ST TEN \$500000 @ JAC HC TEN \$200000 @ JAC HC TEN \$200000 vs MIN QB NWE \$1000000 vs NYJ RB NWE \$750000 vs NYJ RB IND \$750000 vs TEN WR DET \$750000 @ CAR WR PHI \$750000 @ CIN TE HOU \$500000 @ IND K JAC \$450000 vs</td> <td>* 46 * 39 * 22 * 17 * 25 * 12 * 12 * 21 * 21 * 21 * 21 * 21 2 3 7 1 2 43 12</td>	35 15 18 22 5 3 4 15 6 49 12 22 0 0 0 0 6 4 2 10 0	Peyton Manning Jamal Lewis Steve Slaton Isaac Bruce Hines Ward T.J. Houshmandzadeh Greg Jennings Antonio Gates Jason Hanson Tennessee Titans Jeff Fisher Brian Griese Matt Cassel Kevin Faulk Joseph Addai Dennis Northcutt Shaun McDonald Hank Baskett Owen Daniels Josh Scobee Green Bay Packers Wade Phillips	QB IND \$1000000 vs HOU RB CLE \$750000 @ BUF RB HOU \$750000 @ IND WR SFO \$750000 vs STL WR PIT \$750000 vs PHI WR GIN \$750000 vs PHI WR GNB \$750000 vs PHI WR GNB \$500000 @ PIT K DET \$450000 @ CAR D/ST TEN \$500000 @ JAC HC TEN \$200000 @ JAC HC TEN \$200000 vs MIN QB NWE \$1000000 vs NYJ RB NWE \$750000 vs NYJ RB IND \$750000 vs TEN WR DET \$750000 @ CAR WR PHI \$750000 @ CIN TE HOU \$500000 @ IND K JAC \$450000 vs	* 46 * 39 * 22 * 17 * 25 * 12 * 12 * 21 * 21 * 21 * 21 * 21 2 3 7 1 2 43 12
Week 9			Week 12		
Peyton Manning Jamal Lewis Kevin Faulk Steve Slaton Hines Ward T.J. Houshmandzadeh Greg Jennings Owen Daniels Josh Scobee Tennessee Titans Wade Phillips Brian Griese Matt Cassel Joseph Addai Isaac Bruce Dennis Northcutt Shaun McDonald Hank Baskett Antonio Gates Jason Hansoo Green Bay Packers Jeff Fisher	QB IND \$1000000 vs NWE * RB CLE \$750000 vs BAL * RB NWE \$750000 @ IND * RB HOU \$750000 @ MIN * WR PIT \$750000 @ WAS * WR CIN \$750000 @ TEN * WR GNB \$750000 @ TEN * TE HOU \$500000 @ MIN * K JAC \$450000 @ CIN * D/ST TEN \$500000 WS GNB * HC DAL \$200000 @ NYG * QB TAM \$1000000 @ IND * QB NWE \$1000000 @ IND * WR SFO \$750000 cbye> WR WR JAC \$750000 @ CHI WR WR PHI \$750000 @ SEA TEN	32 8 23 14 3 6 7 18 15 61 -6 0 18 7 0 2 12 2 0 12 44 12	Peyton Manning Steve Slaton Joseph Addai Jamal Lewis Greg Jennings T.J. Houshmandzadeh Hines Ward Antonio Gates Jason Hanson Tennessee Titans Wade Phillips Matt Cassel Brian Griese Kevin Faulk Hank Baskett Isaac Bruce Owen Daniels Josh Scobee Green Bay Packers Jeff Fisher	QB IND \$1000000 @ SDG RB HOU \$750000 @ CLE RB IND \$750000 @ SDG RB CLE \$750000 @ NOR WR GNB \$750000 @ NOR WR CIN \$750000 @ PIT WR PIT \$750000 vs CIN TE SDG \$500000 vs CIN TE SDG \$500000 vs TAM D/ST TEN \$500000 vs TAM D/ST TEN \$500000 vs SFO QB NWE \$1000000 @ MIA QB TAM \$1000000 @ DET RB NWE \$750000 @ BAL WR PHI \$750000 @ DAL TE HOU \$500000 @ CLE K JAC \$450000 ws MIN D/ST GNB \$500000 @ NOR HC TEN \$200000 <t< td=""><td>* 29 * 11 * 13 * 5 * 21 * 2 * 3 * 2 * 10 * 46 * 12 75 0 17 0 23 2 0 21 -6</td></t<>	* 29 * 11 * 13 * 5 * 21 * 2 * 3 * 2 * 10 * 46 * 12 75 0 17 0 23 2 0 21 -6



Death Dealerz

				L	Jean	ii Deale	#I Z					
Week 13							Playoff Week 2					
Peyton Manning Jamal Lewis Joseph Addai Steve Slaton Hines Ward T.J. Houshmandzadeh Greg Jennings Antonio Gates Jason Hanson Tennessee Titans Jeff Fisher Brian Griese Matt Cassel Kevin Faulk Isaac Bruce Hank Baskett Owen Daniels Josh Scobee Green Bay Packers Wade Phillips	QB RB RB WR WR TE K D/ST HC QB RB WR WR TE K D/ST HC	TEN TAM NWE NWE SFO PHI HOU JAC	\$1000000 @ \$750000 v \$750000 v \$750000 v \$750000 v \$750000 v \$750000 v \$500000 v \$500000 v \$100000 v \$750000 v \$750000 v \$50000 v \$500000 v \$500000 v \$50000 v \$750000 v \$750000 v \$550000 v	S IND O CLE S JAC S MWE S BAL S CAR S TEN O DET O DET S PIT S PIT S PIT S AR S HOU S CAR		6 11 5 39 9 6 17 2 12 60 12 0 0 12 12 12 4 2 2 23 12	Peyton Manning Steve Slaton Joseph Addai Jamal Lewis Greg Jennings T.J. Houshmandzadeh Hines Ward Antonio Gates Jason Hanson Tennessee Titans Jeff Fisher Matt Cassel Brian Griese Kevin Faulk Hank Baskett Isaac Bruce Owen Daniels Josh Scobee Green Bay Packers Wade Phillips	HC QB QB RB WR TE K	IND HOU IND CLB CIN PIT SDET TEN TEN NWE PHI SFOU JAC GNB DAL	\$1000000 @ JAC \$750000 @ OAK \$750000 @ JAC \$750000 vs CIN \$750000 @ CHI \$750000 @ TEN \$500000 vs NOR \$500000 vs PIT \$200000 vs PIT \$1000000 vs ARI \$1000000 vs ARI \$750000 @ WAS \$750000 @ STL \$500000 ws SDG \$750000 ws LI \$1000000 vs BAI \$750000 WS SDG \$750000 ws ARI \$750000 ws CIL \$500000 ws IND \$500000 ws IND \$500000 ws BAL \$13050000	* * * * * * * * *	64 12 0 10 9 0 21 16 1 103 12 54 0 8 0 12 16 7 42 -6
Week 14							Playoff Week 3					
Peyton Manning Steve Slaton Joseph Addai Jamal Lewis Greg Jennings T.J. Houshmandzadeh Hines Ward Antonio Gates Jason Hanson Tennessee Titans Jeff Fisher Matt Cassel Brian Griese Kevin Faulk Hank Baskett Isaac Bruce Owen Daniels Josh Scobee Green Bay Packers Wade Phillips	QB RB RB WR WR WR TE K D/ST HC QB RB WR TE K D/ST HC	IND HOU IND CLE GNB CIN PIT SDET TEN NWE TAWE PHI SFO HOU JACB DAL	\$1000000 v: \$750000 @ \$750000 v: \$750000 v: \$750000 v: \$750000 v: \$500000 v: \$450000 v: \$200000 v: \$1000000 @ \$750000 @ \$750000 v: \$200000 v: \$200000 v: \$200000 v: \$300000 v:	Q GNB S CIN TEN S HOU DIA S HOU DIA S HOU C HO C HOU C	* * * * * * * * * * * * * * * * * * * *	49 23 5 1 7 7 0 0 11 35 12 29 0 3 1 7 3 5 67	Peyton Manning Jamal Lewis Joseph Addai Steve Slaton Hines Ward T.J. Houshmandzadeh Greg Jennings Antonio Gates Jason Hanson Tennessee Titans Jeff Fisher Brian Griese Matt Cassel Kevin Faulk Isaac Bruce Hank Baskett Owen Daniels Josh Scobee Green Bay Packers Wade Phillips	QB RB RB WR WR WR TE K D/ST HC QB RB WR TE K D/ST HC	IND CLE IND HOU PIT CIN GNB SDG DET TEN TAM NWE SFO PHI HOU JAC GNB DAL	\$1000000 vs TEN \$750000 @ PIT \$750000 vs TEN \$750000 vs CHI \$750000 vs CLE \$750000 vs DEN \$500000 vs DEN \$450000 @ IND \$200000 @ IND \$1000000 vs OAK \$1000000 @ BUF \$750000 ws WAS \$750000 vs DAL \$500000 vs CHI \$450000 ws DAL \$500000 vs DH \$450000 vs DH \$450000 ws DH \$450000 ws DH \$450000 vs DH \$450000 vs DH \$500000 vs DH \$500000 vs DH \$500000 vs DH \$500000 vs DH \$500000 vs DH \$500000 vs DH	* * * * * * * * *	26 13 11 23 7 0 15 4 3 35 -6 0 8 0 0 0 3 1 4 4 5 -6
Playoff Week 1												
Peyton Manning Jamal Lewis Joseph Addai Steve Slaton Hines Ward T.J. Houshmandzadeh Greg Jennings Antonio Gates Jason Hanson Tennessee Titans Jeff Fisher Brian Griese Matt Cassel Kevin Faulk Isaac Bruce Hank Baskett Owen Daniels Josh Scobee Green Bay Packers Wade Phillips	QB RB RB WR WR WR TE K D/ST HC QB RB WR TE K D/ST HC	TEN TAM NWE NWE SFO PHI HOU JAC	\$1000000 v: \$750000 v: \$750000 v: \$750000 v: \$750000 v: \$750000 v: \$750000 v: \$500000 v: \$500000 v: \$1000000 v: \$750000 v: \$750000 v: \$500000 v: \$500000 v: \$500000 v: \$1000000 v: \$100000 v:	PHI S DET N D BAL S WAS D JAC N IND D HOU D HOU D HOU D ATL D OAK D OAK D OAK D JAC S GNB D JAC	* * * * * * * * * * * * * * * * * * * *	39 6 0 20 15 1 8 7 15 50 -6 24 39 17 7 1 4 1 24						

16-Mar-2009 12:48 PM Eastern

Week 1						Week 3					
Eli Manning	QB NY	G \$1000000	vs WAS	*	21	Eli Manning	QB	NYG	\$1000000 vs CIN	*	28
Larry Johnson	RB KA		@ NWE	*	12	Larry Johnson	RB	KAN	\$750000 @ ATL	*	31
Marshawn Lynch	RB BU			*	17	Marshawn Lynch	RB	BUF	\$750000 vs OAK	*	31
Plaxico Burress	WR NY			*	18	Plaxico Burress	WR	NYG	\$750000 vs CIN	*	4
Santana Moss	WR WA		-	*	9	Santana Moss	WR	WAS	\$750000 vs ARI	*	13
Chris Chambers	WR SD			*	10	Chris Chambers	WR	SDG	\$750000 vs NYJ	*	8
Margues Colston	WR NC			*	2	Eddie Royal	WR	DEN	\$750000 vs NOR	*	1
Heath Miller	TE PI			*	2	Heath Miller	TE	PIT	\$500000 @ PHI	*	6
Josh Brown	K ST			*	5	Matt Prater	K	DEN	\$450000 vs NOR	*	10
Baltimore Ravens	D/ST BA			*	36	Buffalo Bills	D/ST	BUF	\$500000 vs OAK	*	23
Tony Dungy	HC INI			*	-6	Tony Dungy	HC.	IND	\$200000 vs JAC	*	-6
Ben Roethlisberger	QB PIT				30	Ben Roethlisberger	QB	PIT	\$1000000 @ PHI		-1
Alex Smith	QB SF	T			0	Vince Young	QB	TEN	\$1000000 vs HOU	I/R	0
John David Booty	QB MII				Ö	Kellen Clemens	QB	NYJ	\$1000000 @ SDG	1/13	0
Warrick Dunn	RB TA				7	Ahman Green	RB	HOU	\$750000 @ TEN		0
Rudi Johnson	RB DE				1	Rudi Johnson	RB	DET	\$750000 @ SFO		20
Ronnie Brown	RB MI				5	Ronnie Brown	RB	MIA	\$750000 @ NWE		73
Rashard Mendenhall	RB PIT				4	Rashard Mendenhall	RB	PIT	\$750000 @ PHI		1
Javon Walker	WR OA				Ö	Javon Walker	WR	OAK	\$750000 @ BUF		1
Anthony Gonzalez	WR IN				4	Marques Colston	WR	NOR	\$750000 @ DEN	I/R	Ö
James Hardy	WR BU				Ö	Anthony Gonzalez	WR	IND	\$750000 vs JAC	,,,,	3
Alge Crumpler	TE TE				Ö	James Hardy	WR	BUF	\$750000 vs OAK		0
Randy McMichael	TE ST				7	Alge Crumpler	TE	TEN	\$500000 vs HOU		2
Lawrence Tynes	K NY				0	Randy McMichael	ΤĒ	STL	\$500000 @ SEA		1
Buffalo Bills	D/ST BU				85	Josh Brown	K	STL	\$500000 @ SEA		8
Jim Zorn	HC WA				-6	Baltimore Ravens	D/ST	BAL	\$500000 vs CLE		70
···· 20		\$18150000	O O		Ü	Dick Jauron	HC.	BUF	\$650000 vs OAK		12
		ψ.σ.σσσσσ				2.01.044.01.		_	\$18800000		
Week 2											
	OB NY	G \$1000000	@ STI	*	37	Week 4					
Eli Manning	QB NY RB BU			*	37 14		QB	PIT	\$1000000 vs BAI	*	14
Eli Manning Marshawn Lynch	RB BU	F \$750000	@ JAC	* *	14	Ben Roethlisberger	QB RB	PIT PIT	\$1000000 vs BAL \$750000 vs BAL	*	14 4
Eli Manning Marshawn Lynch Larry Johnson	RB BU RB KA	F \$750000 N \$750000	@ JAC vs OAK	* * *	14 4	Ben Roethlisberger Rashard Mendenhall	RB	PIT	\$750000 vs BAL	* *	4
Eli Manning Marshawn Lynch Larry Johnson Eddie Royal	RB BU RB KA WR DE	F \$750000 N \$750000 N \$750000	@ JAC vs OAK vs SDG	* * * *	14 4 11	Ben Roethlisberger Rashard Mendenhall Marshawn Lynch	RB RB	PIT BUF	\$750000 vs BAL \$750000 @ STL	* * *	4 10
Eli Manning Marshawn Lynch Larry Johnson Eddie Royal Chris Chambers	RB BU RB KA WR DE WR SD	F \$750000 N \$750000 N \$750000 G \$750000	@ JAC vs OAK vs SDG @ DEN	* * * * * *	14 4 11 20	Ben Roethlisberger Rashard Mendenhall Marshawn Lynch Larry Johnson	RB RB RB	PIT BUF KAN	\$750000 vs BAL \$750000 @ STL \$750000 vs DEN	* * * * *	4 10 42
Eli Manning Marshawn Lynch Larry Johnson Eddie Royal Chris Chambers Santana Moss	RB BU RB KA WR DE	F \$750000 N \$750000 N \$750000 G \$750000 S \$750000	@ JAC vs OAK vs SDG @ DEN vs NOR	* * * * * *	14 4 11	Ben Roethlisberger Rashard Mendenhall Marshawn Lynch Larry Johnson Eddie Royal	RB RB	PIT BUF KAN DEN	\$750000 vs BAL \$750000 @ STL \$750000 vs DEN \$750000 @ KAN	* * * * * *	4 10
Eli Manning Marshawn Lynch Larry Johnson Eddie Royal Chris Chambers	RB BU RB KA WR DE WR SD WR WA	F \$750000 N \$750000 N \$750000 G \$750000 S \$750000 G \$750000	@ JAC vs OAK vs SDG @ DEN vs NOR @ STL	* * * * * * * * *	14 4 11 20 29	Ben Roethlisberger Rashard Mendenhall Marshawn Lynch Larry Johnson	RB RB RB WR	PIT BUF KAN	\$750000 vs BAL \$750000 @ STL \$750000 vs DEN	* * * * * *	4 10 42 12 4
Eli Manning Marshawn Lynch Larry Johnson Eddie Royal Chris Chambers Santana Moss Plaxico Burress	RB BU RB KA WR DE WR SD WR WA WR NY TE PIT	F \$750000 N \$750000 N \$750000 G \$750000 S \$750000 G \$750000 F \$500000	@ JAC vs OAK vs SDG @ DEN vs NOR @ STL @ CLE	* * * * * * * * *	14 4 11 20 29 14	Ben Roethlisberger Rashard Mendenhall Marshawn Lynch Larry Johnson Eddie Royal Chris Chambers	RB RB RB WR WR	PIT BUF KAN DEN SDG	\$750000 vs BAL \$750000 @ STL \$750000 vs DEN \$750000 @ KAN \$750000 @ OAK \$750000 @ DAL	* * * * * * * *	4 10 42 12 4 19
Eli Manning Marshawn Lynch Larry Johnson Eddie Royal Chris Chambers Santana Moss Plaxico Burress Heath Miller	RB BU RB KA WR DE WR SD WR W# WR NY TE PIT	F \$750000 N \$750000 N \$750000 G \$750000 S \$750000 G \$750000 N \$450000	@ JAC vs OAK vs SDG @ DEN vs NOR @ STL @ CLE vs SDG	* * * * * * * * * * *	14 4 11 20 29 14 3	Ben Roethlisberger Rashard Mendenhall Marshawn Lynch Larry Johnson Eddie Royal Chris Chambers Santana Moss	RB RB RB WR WR	PIT BUF KAN DEN SDG WAS	\$750000 vs BAL \$750000 @ STL \$750000 vs DEN \$750000 @ KAN \$750000 @ OAK	*	4 10 42 12 4
Eli Manning Marshawn Lynch Larry Johnson Eddie Royal Chris Chambers Santana Moss Plaxico Burress Heath Miller Matt Prater	RB BU RB KA WR DE WR SD WR WA WR NY TE PIT K DE	F \$750000 N \$750000 N \$750000 G \$750000 S \$750000 G \$750000 N \$450000 N \$450000 F \$500000	@ JAC vs OAK vs SDG @ DEN vs NOR @ STL @ CLE vs SDG @ JAC	* * * * * * * * * * * *	14 4 11 20 29 14 3	Ben Roethlisberger Rashard Mendenhall Marshawn Lynch Larry Johnson Eddie Royal Chris Chambers Santana Moss Heath Miller	RB RB RB WR WR TE	PIT BUF KAN DEN SDG WAS PIT	\$750000 vs BAL \$750000 @ STL \$750000 vs DEN \$750000 @ KAN \$750000 @ OAK \$750000 @ DAL \$500000 vs BAL	*	4 10 42 12 4 19 0
Eli Manning Marshawn Lynch Larry Johnson Eddie Royal Chris Chambers Santana Moss Plaxico Burress Heath Miller Matt Prater Buffalo Bills	RB BU RB KA WR DE WR SD WR WA WR NY TE PIT K DE D/ST BU	F \$750000 N \$750000 N \$750000 G \$750000 G \$750000 G \$750000 \$500000 F \$500000 D \$200000	@ JAC vs OAK vs SDG @ DEN vs NOR @ STL @ CLE vs SDG @ JAC @ MIN	* * * * * * * * * * *	14 4 11 20 29 14 3 15	Ben Roethlisberger Rashard Mendenhall Marshawn Lynch Larry Johnson Eddie Royal Chris Chambers Santana Moss Heath Miller Matt Prater	RB RB RB WR WR TE K	PIT BUF KAN DEN SDG WAS PIT DEN	\$750000 vs BAL \$750000 @ STL \$750000 ws DEN \$750000 @ KAN \$750000 @ OAK \$750000 @ DAL \$500000 vs BAL \$450000 @ KAN	* *	4 10 42 12 4 19 0 28
Eli Manning Marshawn Lynch Larry Johnson Eddie Royal Chris Chambers Santana Moss Plaxico Burress Heath Miller Matt Prater Buffalo Bills Tony Dungy John David Booty	RB BU RB KA WR DE WR SD WR W/ WR NY TE PIT K DE D/ST BU HC INI	F \$750000 N \$750000 N \$750000 G \$750000 G \$750000 G \$750000 N \$450000 N \$200000 N \$1000000	@ JAC vs OAK vs SDG @ DEN vs NOR @ STL @ CLE vs SDG @ JAC @ MIN vs IND	* * * * * * * * * * *	14 4 11 20 29 14 3 15 41	Ben Roethlisberger Rashard Mendenhall Marshawn Lynch Larry Johnson Eddie Royal Chris Chambers Santana Moss Heath Miller Matt Prater Buffalo Bills	RB RB WR WR WR TE K	PIT BUF KAN DEN SDG WAS PIT DEN BUF	\$750000 vs BAL \$750000 @ STL \$750000 @ STL \$750000 @ KAN \$750000 @ OAK \$750000 @ DAL \$4500000 @ KAN \$500000 @ STL	* *	4 10 42 12 4 19 0 28 63
Eli Manning Marshawn Lynch Larry Johnson Eddie Royal Chris Chambers Santana Moss Plaxico Burress Heath Miller Matt Prater Buffalo Bills Tony Dungy John David Booty Vince Young	RB BU RB KA WR DE WR SD WR W/ WR NY TE PIT K DE D/ST BU HC INI QB MII	F \$750000 N \$750000 N \$750000 G \$750000 G \$750000 G \$750000 N \$450000 N \$450000 N \$1000000 N \$1000000 N \$1000000	@ JAC vs OAK vs SDG @ DEN vs NOR @ STL @ CLE vs SDG @ JAC @ JAC @ MIN vs IND @ CIN	* * * * * * * * * * * * * * * * * * * *	14 4 11 20 29 14 3 15 41 12 0	Ben Roethlisberger Rashard Mendenhall Marshawn Lynch Larry Johnson Eddie Royal Chris Chambers Santana Moss Heath Miller Matt Prater Buffalo Bills Dick Jauron	RB RB WR WR TE K D/ST HC	PIT BUF KAN DEN SDG WAS PIT DEN BUF BUF	\$750000 vs BAL \$750000 @ STL \$750000 @ STL \$750000 @ KAN \$750000 @ OAK \$750000 @ DAL \$500000 vs BAL \$450000 @ KAN \$500000 @ STL \$650000 @ STL	* *	4 10 42 12 4 19 0 28 63 12
Eli Manning Marshawn Lynch Larry Johnson Eddie Royal Chris Chambers Santana Moss Plaxico Burress Heath Miller Matt Prater Buffalo Bills Tony Dungy John David Booty Vince Young Ben Roethlisberger	RB BU RB KA WR DE WR SD WR W/ WR NY TE PIT K DE D/ST BU HC INIE QB MIII QB TE	F \$750000 N \$750000 G \$750000 G \$750000 G \$750000 S \$750000 N \$450000 N \$450000 F \$500000 N \$1000000 N \$1000000	@ JAC vs OAK vs SDG @ DEN vs NOR @ STL @ CLE vs SDG @ JAC @ JAC @ JAC @ IND @ CIN @ CLE	* * * * * * * * * * * * * * * * * * * *	14 4 11 20 29 14 3 15 41 12 0	Ben Roethlisberger Rashard Mendenhall Marshawn Lynch Larry Johnson Eddie Royal Chris Chambers Santana Moss Heath Miller Matt Prater Buffalo Bills Dick Jauron Kellen Clemens Vince Young	RB RB WR WR TE K D/ST HC QB	PIT BUF KAN DEN SDG WAS PIT DEN BUF BUF NYJ TEN	\$750000 VS BAL \$750000 @ STL \$750000 VS DEN \$750000 @ KAN \$750000 @ OAK \$750000 @ DAL \$500000 WS BAL \$4500000 @ STL \$6500000 @ STL \$1000000 VS ARI \$1000000 VS MIN	* * * *	4 10 42 12 4 19 0 28 63 12 0
Eli Manning Marshawn Lynch Larry Johnson Eddie Royal Chris Chambers Santana Moss Plaxico Burress Heath Miller Matt Prater Buffalo Bills Tony Dungy John David Booty Vince Young	RB BU RB KA WR DE WR SD WR WY TE PIT K DE D/ST BU HC INI QB MIII QB TE QB PIT	F \$750000 N \$750000 N \$750000 N \$750000 S \$750000 S \$750000 S \$750000 S \$500000 S \$500000 N \$450000 F \$500000 N \$1000000 N \$1000000 S \$750000	© JAC vs OAK vs SDG @ DEN vs NOR @ STL @ CLE vs SDG @ MIN vs IND @ CLE @ CLE @ CLE	* * * * * * * * * * * * * * * * * * * *	14 4 11 20 29 14 3 15 41 12 0	Ben Roethlisberger Rashard Mendenhall Marshawn Lynch Larry Johnson Eddie Royal Chris Chambers Santana Moss Heath Miller Matt Prater Buffalo Bills Dick Jauron Kellen Clemens	RB RB RB WR WR TE K D/ST HC QB QB	PIT BUF KAN DEN SDG WAS PIT DEN BUF BUF NYJ	\$750000 vs BAL \$750000 @ STL \$750000 @ STL \$750000 @ KAN \$750000 @ OAK \$750000 @ DAL \$500000 @ BAL \$450000 @ STL \$650000 @ STL \$650000 vs ARI \$1000000 vs MIN \$1000000 \$1000000 vs bye>	* * * *	4 10 42 12 4 19 0 28 63 12 0
Eli Manning Marshawn Lynch Larry Johnson Eddie Royal Chris Chambers Santana Moss Plaxico Burress Heath Miller Matt Prater Buffalo Bills Tony Dungy John David Booty Vince Young Ben Roethlisberger Rashard Mendenhall Ronnie Brown	RB BU RB KA WR DE WR SD WR W/ WR NY TE PI K DE HC INI QB MII QB PI RB PI RB	F \$750000 N \$750000 N \$750000 N \$750000 S \$750000 G \$750000 S \$500000 F \$500000 N \$1000000 N \$1000000 S \$750000 N \$750000 N \$750000	© JAC vs OAK vs SDG @ DEN vs NOR @ STL @ CLE vs SDG G MIN vs IND @ CLE @ CLE @ ARI	* * * * * * * * * * * * * * * * * * * *	14 4 11 20 29 14 3 15 41 12 0 0 18 0	Ben Roethlisberger Rashard Mendenhall Marshawn Lynch Larry Johnson Eddie Royal Chris Chambers Santana Moss Heath Miller Matt Prater Buffalo Bills Dick Jauron Kellen Clemens Vince Young Eli Manning Ronnie Brown	RB RB WR WR WR TE K D/ST HC QB QB RB	PIT BUF KAN DEN SDG WAS PIT DEN BUF BUF NYJ TEN NYG	\$750000 vs BAL \$750000 @ STL \$750000 @ STL \$750000 @ KAN \$750000 @ DAL \$500000 @ BAL \$4500000 @ KAN \$500000 @ STL \$650000 @ STL \$1000000 vs ARI \$1000000 vs MIN \$1000000 vs WIN \$1000000 vs bye>	* * * *	4 10 42 12 4 19 0 28 63 12 0 0
Eli Manning Marshawn Lynch Larry Johnson Eddie Royal Chris Chambers Santana Moss Plaxico Burress Heath Miller Matt Prater Buffalo Bills Tony Dungy John David Booty Vince Young Ben Roethlisberger Rashard Mendenhall	RB BU RB KA WR DE WR SD WR W/ WR NY TE PI K DE D/ST BU QB MII QB TE QB PI RB MI	F \$750000 N \$750000 N \$750000 S \$750000 G \$750000 S \$750000 S \$750000 N \$450000 D \$200000 N \$1000000 N \$1000000 N \$1500000 N \$750000 N \$750000	© JAC vs OAK vs SDG © DEN vs NOR © STL © CLE vs SDG © JAIN vs IND © CIN © CLE © CLE © CLE vs SDG	* * * * * * * * * * * * *	14 4 11 20 29 14 3 15 41 12 0 0	Ben Roethlisberger Rashard Mendenhall Marshawn Lynch Larry Johnson Eddie Royal Chris Chambers Santana Moss Heath Miller Matt Prater Buffalo Bills Dick Jauron Kellen Clemens Vince Young Eli Manning	RB RB WR WR WR TE K D/ST HC QB QB	PIT BUF KAN DEN SDG WAS PIT DEN BUF BUF NYJ TEN NYG MIA	\$750000 vs BAL \$750000 @ STL \$750000 @ STL \$750000 @ KAN \$750000 @ OAK \$750000 @ DAL \$500000 @ BAL \$450000 @ STL \$650000 @ STL \$650000 vs ARI \$1000000 vs MIN \$1000000 \$1000000 vs bye>	* * * *	4 10 42 12 4 19 0 28 63 12 0 0
Eli Manning Marshawn Lynch Larry Johnson Eddie Royal Chris Chambers Santana Moss Plaxico Burress Heath Miller Matt Prater Buffalo Bills Tony Dungy John David Booty Vince Young Ben Roethlisberger Rashard Mendenhall Ronnie Brown Rudi Johnson	RB BU RB KA WR DE WR SD WR WY WR NY TE PIT K DE D/ST BU QB MII QB TE QB PIT RB PIT RB MI RB DE	F \$750000 N \$750000 S \$750000 G \$750000 G \$750000 N \$450000 N \$450000 F \$500000 N \$41000000 N \$1000000 N \$1000000 N \$750000 U \$750000 U \$750000	@ JAC vs OAK vs SDG @ DEN vs NOR @ STL @ CLE @ AG MIN vs IND @ CLE @ CLE @ ARN s GNB by SDG @ CLE @ ARN s GNB	*	14 4 11 20 29 14 3 15 41 12 0 0 18 0 15	Ben Roethlisberger Rashard Mendenhall Marshawn Lynch Larry Johnson Eddie Royal Chris Chambers Santana Moss Heath Miller Matt Prater Buffalo Bills Dick Jauron Kellen Clemens Vince Young Eli Manning Ronnie Brown Rudi Johnson	RB RB RB WR WR TE K D/ST HC QB QB RB RB	PIT BUF KAN DEN SDG WAS PIT DEN BUF NYJ TEN NYG MIA DET	\$750000 vs BAL \$750000 @ STL \$750000 @ STL \$750000 @ KAN \$750000 @ DAL \$500000 vs BAL \$450000 @ KAN \$500000 @ STL \$650000 @ STL \$1000000 vs ARI \$1000000 vs MIN \$1000000 vs Vs STS \$750000 vs Vs STS	* * * * * * I/R	4 10 42 12 4 19 0 28 63 12 0 0
Eli Manning Marshawn Lynch Larry Johnson Eddie Royal Chris Chambers Santana Moss Plaxico Burress Heath Miller Matt Prater Buffalo Bills Tony Dungy John David Booty Vince Young Ben Roethlisberger Rashard Mendenhall Ronnie Brown Rudi Johnson Ahman Green	RB BU RB KA WR DE WR SD WR WY WR NY TE PIT K DE D/ST BU HC INI QB MII QB TE QB PIT RB MI RB DE RB HC	F \$750000 N \$750000 S \$750000 G \$750000 G \$750000 S \$750000 S \$750000 F \$500000 N \$450000 N \$1000000 N \$1000000 S \$750000 N \$750000 U \$750000 F \$750000 F \$750000 F \$750000	@ JAC vs OAK vs SDG @ DEN vs NOR @ STL @ CLE vs SDG Ø JAC @ MIN vs IND @ CILE @ CLE @ ARI vs GMS vs QPA	*	14 4 11 20 29 14 3 15 41 12 0 0 18 0 15 0	Ben Roethlisberger Rashard Mendenhall Marshawn Lynch Larry Johnson Eddie Royal Chris Chambers Santana Moss Heath Miller Matt Prater Buffalo Bills Dick Jauron Kellen Clemens Vince Young Eli Manning Ronnie Brown Rudi Johnson Ahman Green	RB RB RB WR WR TE K D/ST HC QB QB RB RB RB	PIT BUF KAN DEN SDG WAS PIT DEN BUF NYJ TEN NYG MIA DET HOU	\$750000 vs BAL \$750000 @ STL \$750000 ws DEN \$750000 @ KAN \$750000 @ DAL \$500000 @ DAL \$450000 @ KAN \$500000 @ STL \$650000 @ STL \$1000000 vs ARI \$1000000 vs MIN \$1000000 vs WIN \$1000000 vs STD \$750000 vs STD \$750000 vs STD \$750000 vs STD \$750000 vs STD	* * * * * * I/R	4 10 42 12 4 19 0 28 63 12 0 0 0
Eli Manning Marshawn Lynch Larry Johnson Eddie Royal Chris Chambers Santana Moss Plaxico Burress Heath Miller Matt Prater Buffalo Bills Tony Dungy John David Booty Vince Young Ben Roethlisberger Rashard Mendenhall Ronnie Brown Rudi Johnson Ahman Green James Hardy	RB BU RB KA WR DE WR SD WR W/ WR NY TE PI L L L L L L L L L L L L L L L L L L L	F \$750000 N \$750000 N \$750000 N \$750000 S \$750000 S \$750000 S \$750000 S \$500000 P \$500000 N \$1000000 N \$1000000 N \$100000 N \$750000	@ JAC vs OAK vs SDG @ DEN vs NOR @ STL @ CLE vs SDG Ø JAC @ MIN vs IND @ CILE @ CLE @ ARI vs GMS vs QPA	*	14 4 11 20 29 14 3 15 41 12 0 0 18 0 15 0	Ben Roethlisberger Rashard Mendenhall Marshawn Lynch Larry Johnson Eddie Royal Chris Chambers Santana Moss Heath Miller Matt Prater Buffalo Bills Dick Jauron Kellen Clemens Vince Young Eli Manning Ronnie Brown Rudi Johnson Ahman Green James Hardy	RB RB RB WR WR TE K D/ST HC QB QB RB RB RB RB WR	PIT BUF KAN DEN SDG WAS PIT DEN BUF NYJ TEN NYG MIA DET HOU BUF	\$750000 vs BAL \$750000 @ STL \$750000 @ STL \$750000 @ KAN \$750000 @ OAK \$750000 @ DAL \$500000 @ STL \$650000 @ STL \$650000 vs ARI \$1000000 vs ARI \$1000000 vs MIN \$1000000 vs bye> \$750000 \$750000 @ STL	* * * * * * I/R	4 10 42 12 4 19 0 28 63 12 0 0 0 0
Eli Manning Marshawn Lynch Larry Johnson Eddie Royal Chris Chambers Santana Moss Plaxico Burress Heath Miller Matt Prater Buffalo Bills Tony Dungy John David Booty Vince Young Ben Roethlisberger Rashard Mendenhall Ronnie Brown Rudi Johnson Ahman Green James Hardy Anthony Gonzalez	RB BU RB KA WR DE WR SD WR W/ WR NY TE PIT K DE D/ST BU HC INI QB MII QB PIT RB PIT RB MI RB DE RB HC WR BU WR INI	F \$750000 N \$750000 N \$750000 S \$750000 G \$750000 S \$750000 F \$500000 N \$1000000 N \$1000000 N \$1000000 T \$750000 T \$750000 T \$750000 T \$750000 T \$750000 R \$750000 R \$750000	@ JAC vs OAK vs SDG @ DEN NOR @ STL @ CLE vs SDG @ MIN vs IND @ CIN @ CLE @ ARI vs GNB 	* *	14 4 11 20 29 14 3 15 41 12 0 0 18 0 0 15 0	Ben Roethlisberger Rashard Mendenhall Marshawn Lynch Larry Johnson Eddie Royal Chris Chambers Santana Moss Heath Miller Matt Prater Buffalo Bills Dick Jauron Kellen Clemens Vince Young Eli Manning Ronnie Brown Rudi Johnson Ahman Green James Hardy Anthony Gonzalez	RB RB RB WR WR TE K D/ST HC QB RB RB RB RB RB WR WR	PIT BUF KAN DEN SDG WAS PIT DEN BUF NYJ TEN NYG MIA DET HOU BUF IND	\$750000 vs BAL \$750000 @ STL \$750000 @ STL \$750000 @ CAK \$750000 @ DAL \$500000 @ BAL \$450000 @ STL \$650000 @ STL \$1000000 vs ARI \$1000000 vs MIN \$1000000 vs MIN \$1000000 vs MIN \$1000000 vs WIN \$1000000 vs WIN \$1000000 vs WIN \$1500000 ws WIN \$1500000 ws WIN \$1500000 ws WIN \$1500000 ws WIN	* * * * * I/R	4 10 42 12 4 19 0 28 63 12 0 0 0 0
Eli Manning Marshawn Lynch Larry Johnson Eddie Royal Chris Chambers Santana Moss Plaxico Burress Heath Miller Matt Prater Buffalo Bills Tony Dungy John David Booty Vince Young Ben Roethlisberger Rashard Mendenhall Ronnie Brown Rudi Johnson Ahman Green James Hardy Anthony Gonzalez Marques Colston	RB BU RB KA WR DE WR SD WR W/ WR NY TE PII K DE D/ST BU QB MII QB PII RB PII RB MI RB DE RB HC WR BU WR INI WR	F \$750000 N \$750000 N \$750000 S \$750000 G \$750000 S \$750000 N \$450000 D \$200000 N \$1000000 N \$1000000 N \$1500000 N \$750000 N \$750000 T \$750000 T \$750000 R \$750000 R \$750000	@ JAC vs OAK vs SDG @ DEN vs NOR vs STL @ CLE vs SDG @ JAIN vs IND @ CIN @ CLE @ CLE @ CLE @ STR vs GNB dye> @ JAC @ MAS @ KAN	* *	14 4 11 20 29 14 3 15 41 12 0 0 18 0 0 7 18 0	Ben Roethlisberger Rashard Mendenhall Marshawn Lynch Larry Johnson Eddie Royal Chris Chambers Santana Moss Heath Miller Matt Prater Buffalo Bills Dick Jauron Kellen Clemens Vince Young Eli Manning Ronnie Brown Rudi Johnson Ahman Green James Hardy Anthony Gonzalez Marques Colston	RB RB WR WR TE K D/ST HC QB RB RB RB RB WR WR WR	PIT BUF KAN DEN SDG WAS PIT DEN BUF NYJ TEN NYG MIA DET HOUF IND NOR	\$750000 vs BAL \$750000 @ STL \$750000 @ STL \$750000 @ KAN \$750000 @ DAL \$500000 vs BAL \$450000 @ STL \$650000 @ STL \$1000000 vs ARI \$1000000 vs MIN \$1000000 vs WS MIN \$1000000 vs MIN \$1000000 vs MIN \$1000000 vs MIN \$1000000 vs WSP> \$750000 @ STL \$750000 @ STL \$750000 ws SFO	* * * * * I/R	4 10 42 12 4 19 0 28 63 12 0 0 0 0 0 0
Eli Manning Marshawn Lynch Larry Johnson Eddie Royal Chris Chambers Santana Moss Plaxico Burress Heath Miller Matt Prater Buffalo Bills Tony Dungy John David Booty Vince Young Ben Roethlisberger Rashard Mendenhall Ronnie Brown Rudi Johnson Ahman Green James Hardy Anthony Gonzalez Marques Colston Javon Walker	RB BU RB KA WR DE WR SD WR WY WR NY TE PIT K DE D/ST BU QB TE QB PIT RB PIT RB MI RB DE RB HC WR INI WR NO WR	F \$750000 N \$750000 S \$750000 G \$750000 G \$750000 N \$450000 N \$450000 F \$500000 N \$1000000 S \$1000000 T \$750000 U \$750000 U \$750000 U \$750000 K \$750000	@ JAC vs OAK vs SDG @ DEN vs NOR @ STL @ CLE @ JAC @ MIN vs IND @ CLE @ ARI vs GNB CD G MIN S WS NYG	* *	14 4 11 20 29 14 3 15 41 12 0 18 0 15 0 18 0 7 18 0	Ben Roethlisberger Rashard Mendenhall Marshawn Lynch Larry Johnson Eddie Royal Chris Chambers Santana Moss Heath Miller Matt Prater Buffalo Bills Dick Jauron Kellen Clemens Vince Young Eli Manning Ronnie Brown Rudi Johnson Ahman Green James Hardy Anthony Gonzalez Marques Colston Javon Walker	RB RB RB WR WR TE K D/C QB RB RB WR WR WR WR	PIT BUF KAN DEN SDG WAS PIT DEN BUF NYJ TEN MIA DET HOU BUF INOR OAK	\$750000 vs BAL \$750000 @ STL \$750000 @ STL \$750000 @ KAN \$750000 @ DAL \$500000 ws BAL \$450000 @ STL \$650000 @ STL \$1000000 vs MIN \$1000000 vs MIN \$1000000 vbye> \$750000 dbye> \$750000 @ STL \$750000 ws STO \$750000 vs SFO \$750000 vs SFO \$750000 vs SFO	* * * * * I/R	4 10 42 12 4 19 0 28 63 12 0 0 0 0 0 0 0
Eli Manning Marshawn Lynch Larry Johnson Eddie Royal Chris Chambers Santana Moss Plaxico Burress Heath Miller Matt Prater Buffalo Bills Tony Dungy John David Booty Vince Young Ben Roethlisberger Rashard Mendenhall Ronnie Brown Rudi Johnson Ahman Green James Hardy Anthony Gonzalez Marques Colston Javon Walker Randy McMichael	RB BU RB KA WR DE WR SD WR WY WR NY TE PIT K DE D/ST BU HC INI QB MII QB TE QB PIT RB MI RB DE RB HC WR BU WR INI WR NO TE ST	F \$750000 N \$750000 N \$750000 S \$750000 S \$750000 S \$750000 S \$750000 S \$500000 N \$450000 F \$500000 N \$1000000 N \$1000000 N \$750000 A \$750000 F \$750000 F \$750000 F \$750000 F \$750000 R \$750000 N \$1000000 N \$10000000 N \$1000000000000000000000000000000000000	@ JAC vs OAK vs SDG @ DEN vs NOR @ STL @ CLE vs SDG @ MIN vs IND @ CIN @ CLE @ ARI vs GNB vbye> cbye> cbye> cle @ MIN ws MYA @ WAS @ KAN WS NYG @ CIN	* *	14 4 11 20 29 14 3 15 41 12 0 0 18 0 15 0 7 18 0 0 7	Ben Roethlisberger Rashard Mendenhall Marshawn Lynch Larry Johnson Eddie Royal Chris Chambers Santana Moss Heath Miller Matt Prater Buffalo Bills Dick Jauron Kellen Clemens Vince Young Eli Manning Ronnie Brown Rudi Johnson Ahman Green James Hardy Anthony Gonzalez Marques Colston Javon Walker Plaxico Burress	RB RB RB WR WR TE K D/ST H QB QB RB RB WR WR WR WR WR	PIT BUF KAN DEN SDG WAS PIT DEN BUF NYJ TEN NYG MIA DET HOU BUF IND NOR NYG	\$750000 vs BAL \$750000 @ STL \$750000 ws DEN \$750000 @ KAN \$750000 @ DAL \$500000 @ DAL \$500000 @ SAL \$450000 @ STL \$650000 @ STL \$1000000 vs MIN \$1000000 vs STO \$750000 dbye> \$750000 dbye> \$750000 vs SFO \$750000 vs SFO \$750000 vs SDG \$750000 vs SDG \$750000 vs SDG	* * * * * I/R	4 10 42 12 4 19 0 28 63 12 0 0 0 0 0 0 0
Eli Manning Marshawn Lynch Larry Johnson Eddie Royal Chris Chambers Santana Moss Plaxico Burress Heath Miller Matt Prater Buffalo Bills Tony Dungy John David Booty Vince Young Ben Roethlisberger Rashard Mendenhall Ronnie Brown Rudi Johnson Ahman Green James Hardy Anthony Gonzalez Marques Colston Javon Walker Randy McMichael Alge Crumpler	RB BU RB KA WR DE WR SD WR WY WR NY TE PIT K DE D/ST BU HC INI QB MII QB PIT RB MI RB DE RB HO WR BU WR INI WR NO WR OA TE TE	F \$750000 N \$750000 N \$750000 N \$750000 S \$750000 G \$750000 S \$500000 F \$500000 N \$1000000 N \$1000000 N \$750000 N \$750000 T \$750000 F \$7500000 F \$7500000 F \$7500000 F \$7500000	@ JAC vs OAK vs SDG @ DEN @ DEN COUNTY COUNT	* *	14 4 11 20 29 14 3 15 41 12 0 0 18 0 0 15 0 17 18 0 0 15 0 15 16 17 18 18 19 19 19 19 19 19 19 19 19 19	Ben Roethlisberger Rashard Mendenhall Marshawn Lynch Larry Johnson Eddie Royal Chris Chambers Santana Moss Heath Miller Matt Prater Buffalo Bills Dick Jauron Kellen Clemens Vince Young Eli Manning Ronnie Brown Rudi Johnson Ahman Green James Hardy Anthony Gonzalez Marques Colston Javon Walker Plaxico Burress Randy McMichael	RB RB RB WR WR TE K D/ST QB RB RB WR WR WR WR TE	PIT BUF KAN DEN SDG WAS PIT DEN BUF NYJ TENG MIA DET HOUF INOR NYG STL	\$750000 vs BAL \$750000 @ STL \$750000 @ STL \$750000 @ CAK \$750000 @ DAL \$500000 @ BAL \$450000 @ STL \$650000 @ STL \$650000 vs ARI \$1000000 vs MIN \$1000000 vs MIN \$1000000 vs MIN \$1000000 vs Dye> \$750000 @ JAC \$750000 @ JAC \$750000 @ STL \$750000 vs SFO \$750000 vs SFO	* * * * * I/R	4 10 42 12 4 19 0 28 63 12 0 0 0 0 0 0 0 0
Eli Manning Marshawn Lynch Larry Johnson Eddie Royal Chris Chambers Santana Moss Plaxico Burress Heath Miller Matt Prater Buffalo Bills Tony Dungy John David Booty Vince Young Ben Roethlisberger Rashard Mendenhall Ronnie Brown Rudi Johnson Ahman Green James Hardy Anthony Gonzalez Marques Colston Javon Walker Randy McMichael Alge Crumpler Josh Brown	RB BU RB KA WR DE WR SD WR WY WR NY TE PIT K DE HC INI QB MII QB TE QB PIT RB PIT RB HC WR BU WR NO WR OA TE ST K ST	F \$750000 N \$750000 N \$750000 S \$750000 G \$750000 S \$750000 F \$500000 N \$1000000 N \$1000000 N \$1000000 N \$750000 T \$750000 T \$750000 T \$750000 T \$750000 R \$750000 R \$750000 R \$750000 R \$750000 R \$750000 L \$5000000 L \$5000000 L \$5000000000000000000000000 L \$5000000000000000000000000000000000000	@ JAC vs OAK vs SDG @ DEN S DEN S DEN S DEN S SDG G CLE Vs SDG G JAIN Vs IND C CLE G CARI VS GNB S SDB S SDG C SAR VS SUB S SU	* *	14 4 11 20 29 14 3 15 41 12 0 0 18 0 0 15 0 7 18 0 0 2 18 0 0 2 18 18 18 18 18 18 18 18 18 18 18 18 18	Ben Roethlisberger Rashard Mendenhall Marshawn Lynch Larry Johnson Eddie Royal Chris Chambers Santana Moss Heath Miller Matt Prater Buffalo Bills Dick Jauron Kellen Clemens Vince Young Eli Manning Ronnie Brown Rudi Johnson Ahman Green James Hardy Anthony Gonzalez Marques Colston Javon Walker Plaxico Burress Randy McMichael Alge Crumpler	RB RB WR WR TE K /ST HC QB QB RB RB WR WR WR WR TE TE	PIT BUF KAN DEN SDG WAS PIT DENF BUF NYJ TENG MIA DET HOUF NOAK NYG STL TEN	\$750000 vs BAL \$750000 @ STL \$750000 @ STL \$750000 @ CAN \$750000 @ DAL \$500000 @ SAL \$450000 @ STL \$650000 @ STL \$650000 ws ARI \$1000000 vs MIN \$1000000 vs MIN \$1000000 vs MIN \$1000000 dbye> \$750000 @ STL \$750000 @ STL \$750000 ws SFO \$750000 vs SFO \$750000 vs SPO \$750000 vs SDG \$750000 vs BUF \$500000 vs MIN	* * * * * I/R	4 10 42 12 4 19 0 28 63 12 0 0 0 0 0 0 0 0 0 0 0 0 0 0 0 0 0 0
Eli Manning Marshawn Lynch Larry Johnson Eddie Royal Chris Chambers Santana Moss Plaxico Burress Heath Miller Matt Prater Buffalo Bills Tony Dungy John David Booty Vince Young Ben Roethlisberger Rashard Mendenhall Ronnie Brown Rudi Johnson Ahman Green James Hardy Anthony Gonzalez Marques Colston Javon Walker Randy McMichael Alge Crumpler Josh Brown Baltimore Ravens	RB BU RB KA WR DE WR SD WR W/ WR NY TE PII K DE D/ST BU QB TE QB PII RB PII RB MI RB DE RB HC WR BU WR NC WR OA TE TE K ST D/ST BA	F \$750000 N \$750000 N \$750000 S \$750000 G \$750000 S \$750000 F \$500000 N \$1000000 N \$1000000 N \$1000000 N \$750000 T \$750000 T \$750000 T \$750000 T \$750000 R \$750000 R \$750000 R \$750000 R \$750000 R \$750000 L \$5000000 L \$5000000 L \$5000000000000000000000000 L \$5000000000000000000000000000000000000	@ JAC vs OAK vs SDG @ DEN S DEN S DEN S DEN S SDG G CLE Vs SDG G JAIN Vs IND C CLE G CARI VS GNB S SDB S SDG C SAR VS SUB S SU	* *	14 4 11 20 29 14 3 15 41 12 0 0 18 0 0 15 0 0 7 18 0 0 2 1 1 2 0 0 1 1 1 1 1 1 1 1 1 1 1 1 1	Ben Roethlisberger Rashard Mendenhall Marshawn Lynch Larry Johnson Eddie Royal Chris Chambers Santana Moss Heath Miller Matt Prater Buffalo Bills Dick Jauron Kellen Clemens Vince Young Eli Manning Ronnie Brown Rudi Johnson Ahman Green James Hardy Anthony Gonzalez Marques Colston Javon Walker Plaxico Burress Randy McMichael Alge Crumpler Josh Brown	RB RB RWR WR TE K DHC QBB RB RB WR WR TE K DHC QBB RB RB WR WR TE K	PIT BUF KAN DEN SDG WAS PIT DENF BUF NYJ TEN GET HOUBUD NORK NYG STLN STL	\$750000 vs BAL \$750000 @ STL \$750000 @ STL \$750000 @ KAN \$750000 @ DAL \$500000 vs BAL \$450000 @ STL \$650000 @ STL \$1000000 vs MIN \$1000000 vs MIN \$1000000 vs MIN \$1000000 dbye> \$750000 @ STL \$750000 @ STL \$750000 ws SFO \$750000 vs SFO \$750000 vs SFO \$750000 vs SFO \$750000 vs BUF \$500000 vs BUF \$500000 vs BUF	* * * * * I/R	4 10 42 12 4 19 0 28 63 12 0 0 0 0 0 0 0 0 0 0 0
Eli Manning Marshawn Lynch Larry Johnson Eddie Royal Chris Chambers Santana Moss Plaxico Burress Heath Miller Matt Prater Buffalo Bills Tony Dungy John David Booty Vince Young Ben Roethlisberger Rashard Mendenhall Ronnie Brown Rudi Johnson Ahman Green James Hardy Anthony Gonzalez Marques Colston Javon Walker Randy McMichael Alge Crumpler Josh Brown Baltimore Ravens	RB BU RB KA WR DE WR SD WR W/ WR NY TE PII K DE D/ST BU QB TE QB PII RB PII RB MI RB DE RB HC WR BU WR NC WR OA TE TE K ST D/ST BA	F \$750000 N \$750000 S \$750000 G \$750000 G \$750000 N \$450000 N \$450000 N \$450000 N \$1000000 N \$1000000 N \$750000 N \$500000 N \$5000000 N \$5000000 N \$5000000 N \$5000000 N \$5000000 N \$5000000	@ JAC vs OAK vs SDG @ DEN S DEN S DEN S DEN S SDG G CLE Vs SDG G JAIN Vs IND C CLE G CARI VS GNB S SDB S SDG C SAR VS SUB S SU	* *	14 4 11 20 29 14 3 15 41 12 0 0 18 0 0 15 0 0 7 18 0 0 2 1 1 2 0 0 1 1 1 1 1 1 1 1 1 1 1 1 1	Ben Roethlisberger Rashard Mendenhall Marshawn Lynch Larry Johnson Eddie Royal Chris Chambers Santana Moss Heath Miller Matt Prater Buffalo Bills Dick Jauron Kellen Clemens Vince Young Eli Manning Ronnie Brown Rudi Johnson Ahman Green James Hardy Anthony Gonzalez Marques Colston Javon Walker Plaxico Burress Randy McMichael Alge Crumpler Josh Brown Baltimore Ravens	RB RB RB WR WR TE K D/C QB QB RB RB WR WR WR TE TE K D/ST	PIT BUF KAN DEN SDG WAS PIT DEUF BUF NYJN TEN BUF NYJN TEN BUF NORK STL TEN STAL BIND	\$750000 vs BAL \$750000 @ STL \$750000 @ STL \$750000 @ KAN \$750000 @ DAL \$500000 vs BAL \$450000 @ STL \$650000 @ STL \$1000000 vs MIN \$1000000 vs MIN \$1000000 vs MIN \$1000000 dbye> \$750000 @ STL \$750000 @ STL \$750000 @ STL \$750000 ws SFO \$750000 vs SPO \$750000 vs BUF \$500000 vs MIN \$500000 vs BUF	* * * * * I/R	4 10 42 12 4 19 0 28 63 12 0 0 0 0 0 0 0 0 0 0 0 0 0 1 1 1 1 1



Week 5					Week 7					
Eli Manning	QB NYG	\$1000000 vs SEA	*	31	Eli Manning	QB	NYG	\$1000000 vs SFO	*	18
Larry Johnson	RB KAN	\$750000 @ CAR	*	1	Ronnie Brown	RB	MIA	\$750000 vs BAL	*	4
Ronnie Brown	RB MIA	\$750000 vs SDG	*	27	Marshawn Lynch	RB	BUF	\$750000 vs SDG	*	18
Marshawn Lynch	RB BUF	\$750000 @ ARI	*	7	Santana Moss	WR	WAS	\$750000 vs CLE	*	13
Santana Moss	WR WAS	\$750000 @ PHI	*	0	Steve Smith	WR	CAR	\$750000 vs NOR	*	23
Chris Chambers	WR SDG	\$750000 @ MIA	*	9	Marques Colston	WR	NOR	\$750000 @ CAR	*	0
Eddie Royal	WR DEN	\$750000 vs TAM		2	Eddie Royal	WR	DEN	\$750000 @ NWE		7
Heath Miller Matt Prater	TE PIT K DEN	\$500000 @ JAC \$450000 vs TAM	*	10 19	Heath Miller Matt Prater	TE K	PIT DEN	\$500000 @ CIN \$450000 @ NWE	*	1 1
Buffalo Bills	D/ST BUF	\$50000 VS TAIN \$500000 @ ARI	*	31	Baltimore Ravens	D/ST		\$50000 @ NVE	*	52
Tony Dungy	HC IND	\$200000 @ HOU	*	12	Tony Dungy	HC	IND	\$200000 @ MIA \$200000 @ GNB	*	-6
Ben Roethlisberger	QB PIT	\$1000000 @ JAC		48	Tom Brady	QB	NWE	\$1000000 vs DEN	I/R	Õ
Vince Young	QB TEN	\$1000000 @ BAL		0	Vince Young	QB	TEN	\$1000000 @ KAN	.,	0
Kellen Clemens	QB NYJ	\$1000000 <bye></bye>		0	Kellen Clemens	QB	NYJ	\$1000000 @ OAK		0
Ahman Green	RB HOU	\$750000 vs IND		6	Ahman Green	RB	HOU	\$750000 vs DET		18
Rudi Johnson	RB DET	\$750000 vs CHI		3	Rudi Johnson	RB	DET	\$750000 @ HOU		1
Mewelde Moore	RB PIT	\$750000 @ JAC		13	Larry Johnson	RB	KAN	\$750000 vs TEN		0
Rashard Mendenhall	RB PIT	\$750000 @ JAC	I/R	0	Mewelde Moore	RB	PIT	\$750000 @ CIN		44
Plaxico Burress	WR NYG	\$750000 vs SEA		0	Rashard Mendenhall	RB	PIT	\$750000 @ CIN	I/R	0
Javon Walker	WR OAK	\$750000 <bye></bye>	L/D	0	Chris Chambers	WR	SDG	\$750000 @ BUF	I/R	0
Marques Colston Anthony Gonzalez	WR NOR WR IND	\$750000 vs MIN \$750000 @ HOU	I/R	0 0	Javon Walker Deion Branch	WR WR	OAK SEA	\$750000 vs NYJ \$750000 @ TAM		13 0
James Hardy	WR BUF	\$750000 @ HOU \$750000 @ ARI		3	James Hardy	WR	BUF	\$750000 @ TAM \$750000 vs SDG		0
Alge Crumpler	TE TEN	\$500000 @ AKI		3 7	Alge Crumpler	TE	TEN	\$500000 V\$ SDG \$500000 @ KAN		3
Randy McMichael	TE STL	\$500000		Ó	Marcedes Lewis	ΤĒ	JAC	\$400000		0
Josh Brown	K STL	\$500000 <bye></bye>		Ö	Josh Brown	K	STL	\$500000 vs DAL		18
Baltimore Ravens	D/ST BAL	\$500000 vs TEN		35	Buffalo Bills	D/ST	BUF	\$500000 vs SDG		35
Dick Jauron	HC BUF	\$650000 @ ARI		-6	Dick Jauron	HC	BUF	\$650000 vs SDG		12
		\$19550000						\$19450000		
Week 6					Week 8					
Week 6 Eli Manning	QB NYG	\$1000000 @ CLE	*	13	Week 8 Eli Manning	QB	NYG	\$1000000 @ PIT	*	19
	QB NYG RB MIA	\$1000000 @ CLE \$750000 @ HOU	*	13 17		QB RB	NYG BUF	\$1000000 @ PIT \$750000 @ MIA	*	19 17
Eli Manning Ronnie Brown Rudi Johnson	RB MIA RB DET	\$750000 @ HOU \$750000 @ MIN	* *	17 6	Eli Manning Marshawn Lynch Ronnie Brown	RB RB	BUF MIA	\$750000 @ MIA \$750000 vs BUF	* *	17 6
Eli Manning Ronnie Brown Rudi Johnson Eddie Royal	RB MIA RB DET WR DEN	\$750000 @ HOU \$750000 @ MIN \$750000 vs JAC	* * *	17 6 0	Eli Manning Marshawn Lynch Ronnie Brown Mewelde Moore	RB RB RB	BUF MIA PIT	\$750000 @ MIA \$750000 vs BUF \$750000 vs NYG	* * *	17 6 18
Eli Manning Ronnie Brown Rudi Johnson Eddie Royal Javon Walker	RB MIA RB DET WR DEN WR OAK	\$750000 @ HOU \$750000 @ MIN \$750000 vs JAC \$750000 @ NOR	* * * * * * * * * * * * * * * * * * * *	17 6 0 0	Eli Manning Marshawn Lynch Ronnie Brown Mewelde Moore Marques Colston	RB RB RB WR	BUF MIA PIT NOR	\$750000 @ MIA \$750000 vs BUF \$750000 vs NYG \$750000 vs SDG	* * * * * * * * * * * * * * * * * * * *	17 6 18 5
Eli Manning Ronnie Brown Rudi Johnson Eddie Royal Javon Walker Santana Moss	RB MIA RB DET WR DEN WR OAK WR WAS	\$750000 @ HOU \$750000 @ MIN \$750000 vs JAC \$750000 @ NOR \$750000 vs STL	* * * * * * *	17 6 0 0 2	Eli Manning Marshawn Lynch Ronnie Brown Mewelde Moore Marques Colston Steve Smith	RB RB RB WR WR	BUF MIA PIT NOR CAR	\$750000 @ MIA \$750000 vs BUF \$750000 vs NYG \$750000 vs SDG \$750000 vs ARI	* * * * * * *	17 6 18 5 28
Eli Manning Ronnie Brown Rudi Johnson Eddie Royal Javon Walker Santana Moss Plaxico Burress	RB MIA RB DET WR DEN WR OAK WR WAS WR NYG	\$750000 @ HOU \$750000 @ MIN \$750000 vs JAC \$750000 @ NOR \$750000 vs STL \$750000 @ CLE	* * * * * * * *	17 6 0 0 2 11	Eli Manning Marshawn Lynch Ronnie Brown Mewelde Moore Marques Colston Steve Smith Santana Moss	RB RB RB WR WR	BUF MIA PIT NOR CAR WAS	\$750000 @ MIA \$750000 vs BUF \$750000 vs NYG \$750000 vs SDG \$750000 vs ARI \$750000 @ DET	* * * * * * * *	17 6 18 5 28 49
Eli Manning Ronnie Brown Rudi Johnson Eddie Royal Javon Walker Santana Moss Plaxico Burress Marcedes Lewis	RB MIA RB DET WR DEN WR OAK WR WAS WR NYG TE JAC	\$750000 @ HOU \$750000 @ MIN \$750000 vs JAC \$750000 vs STL \$750000 vs STL \$750000 @ CLE \$400000 @ DEN	* * * * * * * *	17 6 0 0 2 11 12	Eli Manning Marshawn Lynch Ronnie Brown Mewelde Moore Marques Colston Steve Smith Santana Moss Marcedes Lewis	RB RB RB WR WR TE	BUF MIA PIT NOR CAR WAS JAC	\$750000 @ MIA \$750000 vs BUF \$750000 vs NYG \$750000 vs SDG \$750000 vs ARI \$750000 @ DET \$400000 vs CLE	* * * * * * * *	17 6 18 5 28 49 3
Eli Manning Ronnie Brown Rudi Johnson Eddie Royal Javon Walker Santana Moss Plaxico Burress Marcedes Lewis Matt Prater	RB MIA RB DET WR DEN WR OAK WR WAS WR NYG TE JAC K DEN	\$750000 @ HOU \$750000 @ MIN \$750000 ws JAC \$750000 @ NOR \$750000 @ CLE \$750000 @ CLE \$400000 @ DEN \$450000 vs JAC	* * * * * * * * *	17 6 0 0 2 11 12 6	Eli Manning Marshawn Lynch Ronnie Brown Mewelde Moore Marques Colston Steve Smith Santana Moss Marcedes Lewis Josh Brown	RB RB RB WR WR TE K	BUF MIA PIT NOR CAR WAS JAC STL	\$750000 @ MIA \$750000 vs BUF \$750000 vs NYG \$750000 vs SDG \$750000 vs ARI \$750000 @ DET \$400000 vs CLE \$500000 @ NWE	* * * * * * * * *	17 6 18 5 28 49 3
Eli Manning Ronnie Brown Rudi Johnson Eddie Royal Javon Walker Santana Moss Plaxico Burress Marcedes Lewis Matt Prater Baltimore Ravens	RB MIA RB DET WR DEN WR OAK WR WAS WR NYG TE JAC K DEN D/ST BAL	\$750000 @ HOU \$750000 @ MIN \$750000 @ NOR \$750000 @ NOR \$750000 @ CLE \$400000 @ DEN \$450000 vs JAC \$500000 @ IND	* * * * * * * * * * * * * * * * * * * *	17 6 0 0 2 11 12 6 22	Eli Manning Marshawn Lynch Ronnie Brown Mewelde Moore Marques Colston Steve Smith Santana Moss Marcedes Lewis Josh Brown Baltimore Ravens	RB RB RB WR WR TE K D/ST	BUF MIA PIT NOR CAR WAS JAC STL BAL	\$750000 @ MIA \$750000 vs BUF \$750000 vs NYG \$750000 vs SDG \$750000 vs ARI \$750000 @ DET \$400000 vs CLE \$500000 @ NWE \$500000 vs OAK	* * * * * * * * * * *	17 6 18 5 28 49 3 11
Eli Manning Ronnie Brown Rudi Johnson Eddie Royal Javon Walker Santana Moss Plaxico Burress Marcedes Lewis Matt Prater Baltimore Ravens Tony Dungy	RB MIA RB DET WR DEN WR OAK WR WAS WR NYG TE JAC K DEN	\$750000 @ HOU \$750000 @ MIN \$750000 ws JAC \$750000 @ NOR \$750000 @ CLE \$750000 @ CLE \$400000 @ DEN \$450000 vs JAC	* * * * * * * * * * * * * * * * * * * *	17 6 0 0 2 11 12 6	Eli Manning Marshawn Lynch Ronnie Brown Mewelde Moore Marques Colston Steve Smith Santana Moss Marcedes Lewis Josh Brown	RB RB RB WR WR TE K	BUF MIA PIT NOR CAR WAS JAC STL	\$750000 @ MIA \$750000 vs BUF \$750000 vs NYG \$750000 vs SDG \$750000 vs ARI \$750000 @ DET \$400000 vs CLE \$500000 @ NWE	* * * * * * * * * * * *	17 6 18 5 28 49 3
Eli Manning Ronnie Brown Rudi Johnson Eddie Royal Javon Walker Santana Moss Plaxico Burress Marcedes Lewis Matt Prater Baltimore Ravens	RB MIA RB DET WR DEN WR OAK WR WAS WR NYG TE JAC K DEN D/ST BAL HC IND	\$750000 @ HOU \$750000 @ MIN \$750000	* * * * * * * * * * * * * * * * * * * *	17 6 0 0 2 11 12 6 22 12	Eli Manning Marshawn Lynch Ronnie Brown Mewelde Moore Marques Colston Steve Smith Santana Moss Marcedes Lewis Josh Brown Baltimore Ravens Dick Jauron	RB RB RB WR WR TE K D/ST HC	BUF MIA PIT NOR CAR WAS JAC STL BAL BUF	\$750000 @ MIA \$750000 vs BUF \$750000 vs NYG \$750000 vs SDG \$750000 vs ARI \$750000 @ DET \$400000 vs CLE \$500000 @ NWE \$500000 vs OAK \$650000 @ MIA	* * * * * * * * * *	17 6 18 5 28 49 3 11 49 -6
Eli Manning Ronnie Brown Rudi Johnson Eddie Royal Javon Walker Santana Moss Plaxico Burress Marcedes Lewis Matt Prater Baltimore Ravens Tony Dungy Kellen Clemens	RB MIA RB DET WR DEN WR OAK WR WAS WR NYG TE JAC K DEN D/ST BAL HC IND QB NYJ QB TEN QB PIT	\$750000 @ HOU \$750000 @ MIN \$750000 vs JAC \$750000 vs STL \$750000 @ CLE \$400000 @ DEN \$450000 vs JAC \$500000 vs JAC \$200000 vs BAL \$1000000 vs CIN	*	17 6 0 2 11 12 6 22 12 0 0	Eli Manning Marshawn Lynch Ronnie Brown Mewelde Moore Marques Colston Steve Smith Santana Moss Marcedes Lewis Josh Brown Baltimore Ravens Dick Jauron Kellen Clemens Vince Young Tom Brady	RB RB RB WR WR TE K D/ST HC QB QB QB	BUF MIA PIT NOR CAR WAS JAC STL BAL BUF NYJ TEN NWE	\$750000 @ MIA \$750000 vs BUF \$750000 vs NYG \$750000 vs SDG \$750000 vs ARI \$750000 @ DET \$400000 vs CLE \$500000 ws OAK \$6500000 ws OAK \$650000 @ MIA \$1000000 vs KAN	* * * * * * * * * * * * *	17 6 18 5 28 49 3 11 49 -6 0
Eli Manning Ronnie Brown Rudi Johnson Eddie Royal Javon Walker Santana Moss Plaxico Burress Marcedes Lewis Matt Prater Baltimore Ravens Tony Dungy Kellen Clemens Vince Young Ben Roethlisberger Rashard Mendenhall	RB MIA RB DET WR DEN WR OAK WR WAS WR NYG TE JAC K DEN D/ST BAL HC IND QB NYJ QB TEN QB PIT RB PIT	\$750000 @ HOU \$750000 @ MIN \$750000	* * * * * * * * * * * * *	17 6 0 2 11 12 6 22 12 0 0	Eli Manning Marshawn Lynch Ronnie Brown Mewelde Moore Marques Colston Steve Smith Santana Moss Marcedes Lewis Josh Brown Baltimore Ravens Dick Jauron Kellen Clemens Vince Young Tom Brady Rashard Mendenhall	RB RB RB WR WR TE K D/ST HC QB QB RB	BUF MIA PIT NOR CAR WAS JAC STL BAL BUF NYJ TEN NWE PIT	\$750000 @ MIA \$750000 vs BUF \$750000 vs NYG \$750000 vs SDG \$750000 ws CLE \$400000 ws CLE \$500000 ws OAK \$650000 @ MIA \$1000000 vs KAN \$1000000 vs IND \$1000000 vs NYG	* * * * * * * * * * * * * * * *	17 6 18 5 28 49 3 11 49 -6 0 0
Eli Manning Ronnie Brown Rudi Johnson Eddie Royal Javon Walker Santana Moss Plaxico Burress Marcedes Lewis Matt Prater Baltimore Ravens Tony Dungy Kellen Clemens Vince Young Ben Roethlisberger Rashard Mendenhall Marshawn Lynch	RB MIA RB DET WR DEN WR OAK WR WAS WR NYG TE JAC K DEN D/ST BAL HC IND QB NYJ QB TEN QB PIT RB PIT RB BUF	\$750000 @ HOU \$750000 @ MIN \$750000	*	17 6 0 2 11 12 6 22 12 0 0 0	Eli Manning Marshawn Lynch Ronnie Brown Mewelde Moore Marques Colston Steve Smith Santana Moss Marcedes Lewis Josh Brown Baltimore Ravens Dick Jauron Kellen Clemens Vince Young Tom Brady Rashard Mendenhall Larry Johnson	RB RB RB WR WR TE K D/ST HC QB RB RB	BUF MIA PIT NOR CAR WAS JAC STL BAL BUF NYJ TEN NWE PIT KAN	\$750000 @ MIA \$750000 vs BUF \$750000 vs NYG \$750000 vs SDG \$750000 vs ARI \$750000 @ DET \$400000 vs CLE \$500000 @ NWE \$500000 ws OAK \$650000 ws KAN \$1000000 vs IND \$1000000 vs STL \$750000 @ NYJ		17 6 18 5 28 49 3 11 49 -6 0 0
Eli Manning Ronnie Brown Rudi Johnson Eddie Royal Javon Walker Santana Moss Plaxico Burress Marcedes Lewis Matt Prater Baltimore Ravens Tony Dungy Kellen Clemens Vince Young Ben Roethlisberger Rashard Mendenhall Marshawn Lynch Mewelde Moore	RB MIA RB DET WR DEN WR OAK WR WAS WR NYG TE JAC K DEN D/ST BAL HC IND QB NYJ QB TEN QB PIT RB PIT RB BUF RB PIT	\$750000 @ HOU \$750000 @ MIN \$750000 vs JAC \$750000 vs STL \$750000 @ CLE \$400000 @ DEN \$450000 vs JAC \$500000 vs JAC \$500000 vs BAL \$1000000 vs CIN \$1000000 vs CIN \$1000000 vs bye> \$750000 vs ye> \$750000 vs ye>	*	17 6 0 0 2 11 12 6 22 12 0 0 0	Eli Manning Marshawn Lynch Ronnie Brown Mewelde Moore Marques Colston Steve Smith Santana Moss Marcedes Lewis Josh Brown Baltimore Ravens Dick Jauron Kellen Clemens Vince Young Tom Brady Rashard Mendenhall Larry Johnson Rudi Johnson	RB RB RB WR WR TE K D/ST HC QB QB RB RB RB	BUF MIA PIT NOR CAR WAS JAC STL BAL BUF NYJ TEN NWE PIT KAN DET	\$750000 @ MIA \$750000 vs BUF \$750000 vs NYG \$750000 vs SDG \$750000 @ DET \$400000 vs CLE \$500000 @ NWE \$500000 vs OAK \$650000 @ MIA \$1000000 vs KAN \$1000000 vs STL \$750000 vs NYG \$750000 ws NYJ \$750000 vs WAS		17 6 18 5 28 49 3 11 49 -6 0 0
Eli Manning Ronnie Brown Rudi Johnson Eddie Royal Javon Walker Santana Moss Plaxico Burress Marcedes Lewis Matt Prater Baltimore Ravens Tony Dungy Kellen Clemens Vince Young Ben Roethlisberger Rashard Mendenhall Marshawn Lynch Mewelde Moore Larry Johnson	RB MIA RB DET WR DEN WR OAK WR WAS WR NYG TE JAC K DEN D/ST BAL HC IND QB NYJ QB TEN QB PIT RB PIT RB BUF RB PIT RB KAN	\$750000 @ HOU \$750000 @ MIN \$750000 @ MIN \$750000 @ JAC \$750000 @ CLE \$400000 @ DEN \$450000 @ JAC \$500000 @ IND \$200000 vs BAL \$1000000 vs CIN \$1000000 vs CIN \$150000 vs CIN \$1500000 vs CIN \$150000 vs CI	*	17 6 0 0 2 11 12 6 22 12 0 0 0 0	Eli Manning Marshawn Lynch Ronnie Brown Mewelde Moore Marques Colston Steve Smith Santana Moss Marcedes Lewis Josh Brown Baltimore Ravens Dick Jauron Kellen Clemens Vince Young Tom Brady Rashard Mendenhall Larry Johnson Rudi Johnson Ahman Green	RB RB RB WR TE K D/ST HQB RB B RR RB RB RB RB RB RB	BUF MIA PIT NOR CAR WAS JAC STL BAL BUF NYJ TEN NWE PIT KAN DET HOU	\$750000 @ MIA \$750000 vs BUF \$750000 vs NYG \$750000 vs SDG \$750000 @ DET \$400000 vs CLE \$500000 @ NWE \$500000 @ MIA \$1000000 vs KAN \$1000000 vs IND \$1000000 vs STL \$750000 vs NYG \$750000 vs WAS \$750000 vs CIN		17 6 18 5 28 49 3 11 49 -6 0 0 0
Eli Manning Ronnie Brown Rudi Johnson Eddie Royal Javon Walker Santana Moss Plaxico Burress Marcedes Lewis Matt Prater Baltimore Ravens Tony Dungy Kellen Clemens Vince Young Ben Roethlisberger Rashard Mendenhall Marshawn Lynch Mewelde Moore Larry Johnson Ahman Green	RB MIA RB DET WR DEN WR OAK WR WAS WR NYG TE JAC K DEN D/ST BAL HC IND QB NYJ QB TEN QB PIT RB PIT RB BUF RB PIT RB HOU	\$750000 @ HOU \$750000 @ MIN \$750000	*	17 6 0 2 11 12 6 22 12 0 0 0 0	Eli Manning Marshawn Lynch Ronnie Brown Mewelde Moore Marques Colston Steve Smith Santana Moss Marcedes Lewis Josh Brown Baltimore Ravens Dick Jauron Kellen Clemens Vince Young Tom Brady Rashard Mendenhall Larry Johnson Rudi Johnson Ahman Green James Hardy	RB RB WR WR TE K O/C B B B B B B R R R R R R R R R R R R R	BUF MIA PIT NOR WAS JAC STL BAL BUF NYJ TEN NWE PIT KAN DET HOU BUF	\$750000 @ MIA \$750000 vs BUF \$750000 vs NYG \$750000 vs SDG \$750000 @ DET \$400000 vs CLE \$500000 @ NWE \$500000 ws MAN \$1000000 vs KAN \$1000000 vs KAN \$1000000 vs NYG \$750000 @ NYJ \$750000 ws WAS \$750000 vs WAS \$750000 ws MIA		17 6 18 5 28 49 3 11 49 -6 0 0 0
Eli Manning Ronnie Brown Rudi Johnson Eddie Royal Javon Walker Santana Moss Plaxico Burress Marcedes Lewis Matt Prater Baltimore Ravens Tony Dungy Kellen Clemens Vince Young Ben Roethlisberger Rashard Mendenhall Marshawn Lynch Mewelde Moore Larry Johnson Ahman Green James Hardy	RB MIA RB DET WR DEN WR OAK WR WAS WR NYG TE JAC K DEN D/ST BAL HC IND QB NYJ QB TEN QB PIT RB PIT RB BUF RB PIT RB KAN RB HOU WR BUF	\$750000 @ HOU \$750000 @ MIN \$750000 @ JAC \$750000 @ NOR \$750000 W STL \$750000 @ CLE \$400000 @ DEN \$450000 W S JAC \$500000 @ IND \$200000 VS CIN \$1000000 VS CIN \$1000000 VS CIN \$1000000 VS VS \$750000 VS VS	*	17 6 0 2 11 12 6 22 12 0 0 0 0 0	Eli Manning Marshawn Lynch Ronnie Brown Mewelde Moore Marques Colston Steve Smith Santana Moss Marcedes Lewis Josh Brown Baltimore Ravens Dick Jauron Kellen Clemens Vince Young Tom Brady Rashard Mendenhall Larry Johnson Rudi Johnson Ahman Green James Hardy Eddie Royal	RB RBR WR WR TE K D H QB B B B R RB R RB R RB R RB R RB R R	BUF MIA PIT NOR CARS JAC STL BAL BUF NYJ TEN NWE PIT KAN DET HOUF DEN	\$750000 @ MIA \$750000 vs BUF \$750000 vs NYG \$750000 vs SDG \$750000 vs CLE \$400000 vs CLE \$500000 @ NWE \$500000 ws MIA \$1000000 vs KAN \$1000000 vs KAN \$1000000 vs NDD \$1000000 vs NYG \$750000 ws NYG \$750000 vs WAS \$750000 vs CIN \$750000 ws MAS \$750000 ws MID \$750000 vs WAS \$750000 ws MID \$750000 vs CIN \$750000 ws MID		17 6 18 5 28 49 3 11 49 -6 0 0 0 0 5 10
Eli Manning Ronnie Brown Rudi Johnson Eddie Royal Javon Walker Santana Moss Plaxico Burress Marcedes Lewis Matt Prater Baltimore Ravens Tony Dungy Kellen Clemens Vince Young Ben Roethlisberger Rashard Mendenhall Marshawn Lynch Mewelde Moore Larry Johnson Ahman Green James Hardy Anthony Gonzalez	RB MIA RB DET WR OAK WR OAK WR WAS WR NYG TE JAC K DEN D/ST BAL HC IND QB NYJ QB TEN QB PIT RB PIT RB BUF RB PIT RB HOU WR BUF WR IND	\$750000 @ HOU \$750000 w JAC \$750000 w SJAC \$750000 w STL \$750000 w STL \$750000 @ DEN \$450000 w SJAC \$500000 w SJAC \$500000 w SAL \$1000000 v SUN \$1000000 v SUN \$1000000 v SUP > \$750000 v SUP	* I/R	17 6 0 2 11 12 6 22 12 0 0 0 0 0 0 0 3	Eli Manning Marshawn Lynch Ronnie Brown Mewelde Moore Marques Colston Steve Smith Santana Moss Marcedes Lewis Josh Brown Baltimore Ravens Dick Jauron Kellen Clemens Vince Young Tom Brady Rashard Mendenhall Larry Johnson Rudi Johnson Ahman Green James Hardy Eddie Royal Deion Branch	RB RB RWR WR TE K D/C QB B RB RB RB RWR WR WR	BUF MIA PIT NOR CAR WAS JAC STL BUF NYJ TEN NWE PIT HOU BUF HOU BUFN SEA	\$750000 @ MIA \$750000 vs BUF \$750000 vs NYG \$750000 vs SDG \$750000 vs ARI \$750000 @ DET \$400000 vs CLE \$500000 @ NWE \$500000 ws OAK \$650000 ws IND \$1000000 vs IND \$1000000 vs STL \$750000 ws NYG \$750000 vs WAS \$750000 vs CIN \$750000 ws CIN		17 6 18 5 28 49 3 11 49 -6 0 0 0 10 5 1
Eli Manning Ronnie Brown Rudi Johnson Eddie Royal Javon Walker Santana Moss Plaxico Burress Marcedes Lewis Matt Prater Baltimore Ravens Tony Dungy Kellen Clemens Vince Young Ben Roethlisberger Rashard Mendenhall Marshawn Lynch Mewelde Moore Larry Johnson Ahman Green James Hardy Anthony Gonzalez Marques Colston	RB MIA RB DET WR DEN WR OAK WR WAS WR NYG TE JAC K DEN D/ST BAL HC IND QB NYJ QB TEN QB PIT RB PIT RB BUF RB PIT RB KAN RB HOU WR BUF	\$750000 @ HOU \$750000 @ MIN \$750000 vs JAC \$750000 vs STL \$750000 @ CLE \$400000 @ DEN \$450000 vs JAC \$500000 vs JAC \$500000 vs BAL \$1000000 vs CIN \$1000000 vs CIN \$1000000 vs bye> \$750000 vs bye> \$750000 vs bye> \$750000 vs MIA \$750000 vs MIA \$750000 vs BAL \$750000 vs BAL \$750000 vs BAL \$750000 vs BAL \$750000 vs BAL	*	17 6 0 2 11 12 6 22 12 0 0 0 0 0	Eli Manning Marshawn Lynch Ronnie Brown Mewelde Moore Marques Colston Steve Smith Santana Moss Marcedes Lewis Josh Brown Baltimore Ravens Dick Jauron Kellen Clemens Vince Young Tom Brady Rashard Mendenhall Larry Johnson Rudi Johnson Ahman Green James Hardy Eddie Royal	RB RBR WR WR TE K D H QB B B B R RB R RB R RB R RB R RB R R	BUF MIA PIT NOR CARS JAC STL BAL BUF NYJ TEN NWE PIT KAN DET HOUF DEN	\$750000 @ MIA \$750000 vs BUF \$750000 vs NYG \$750000 vs SDG \$750000 vs CLE \$400000 vs CLE \$500000 @ NWE \$500000 ws MIA \$1000000 vs KAN \$1000000 vs KAN \$1000000 vs NDD \$1000000 vs NYG \$750000 ws NYG \$750000 vs WAS \$750000 vs CIN \$750000 ws MAS \$750000 ws MID \$750000 vs WAS \$750000 ws MID \$750000 vs CIN \$750000 ws MID		17 6 18 5 28 49 3 11 49 -6 0 0 0 0 5 10
Eli Manning Ronnie Brown Rudi Johnson Eddie Royal Javon Walker Santana Moss Plaxico Burress Marcedes Lewis Matt Prater Baltimore Ravens Tony Dungy Kellen Clemens Vince Young Ben Roethlisberger Rashard Mendenhall Marshawn Lynch Mewelde Moore Larry Johnson Ahman Green James Hardy Anthony Gonzalez	RB MIA RB DET WR DEN WR OAK WR WAS WR NYG TE JAC K DEN D/ST BAL HC IND QB NYJ QB TEN QB PIT RB PIT RB BUF RB PIT RB KAN RB HOU WR BUF WR IND WR NOR	\$750000 @ HOU \$750000 w JAC \$750000 w SJAC \$750000 w STL \$750000 w STL \$750000 @ DEN \$450000 w SJAC \$500000 w SJAC \$500000 w SAL \$1000000 v SUN \$1000000 v SUN \$1000000 v SUP > \$750000 v SUP	* I/R	17 6 0 2 11 12 6 22 12 0 0 0 0 0 0 0 5 0	Eli Manning Marshawn Lynch Ronnie Brown Mewelde Moore Marques Colston Steve Smith Santana Moss Marcedes Lewis Josh Brown Baltimore Ravens Dick Jauron Kellen Clemens Vince Young Tom Brady Rashard Mendenhall Larry Johnson Rudi Johnson Ahman Green James Hardy Eddie Royal Deion Branch Javon Walker	RB RB WR WR TE K ST H QQ BB BB RB RB WR WR WR WR WR WR WR WR	BUF MIA PIT R CAR WAS JAC STL BALF NYJ TEN NWE PIT HOU BUF DEN OAK	\$750000 @ MIA \$750000 vs BUF \$750000 vs NYG \$750000 vs SDG \$750000 vs ARI \$750000 @ DET \$400000 vs CLE \$500000 ws OAK \$650000 @ MIA \$1000000 vs KAN \$1000000 vs STL \$750000 vs STL \$750000 vs WYG \$750000 vs WAS \$750000 ws CIN \$750000 ws CIN \$750000 ws CIN \$750000 ws CIN \$750000 ws STO \$750000 ws STO \$750000 ws STO \$750000 ws SFO \$750000 @ SFO \$750000 ws BAL	I/R	17 6 18 5 28 49 3 11 49 -6 0 0 0 10 5 1
Eli Manning Ronnie Brown Rudi Johnson Eddie Royal Javon Walker Santana Moss Plaxico Burress Marcedes Lewis Matt Prater Baltimore Ravens Tony Dungy Kellen Clemens Vince Young Ben Roethlisberger Rashard Mendenhall Marshawn Lynch Mewelde Moore Larry Johnson Ahman Green James Hardy Anthony Gonzalez Marques Colston Chris Chambers	RB MIA RB DET WR DEN WR OAK WR WAS WR NYG TE JAC K DEN D/ST BAL HC IND QB NYJ QB TEN RB PIT RB PIT RB PIT RB PIT RB HOU WR BUF WR IND WR NOR WR SDG	\$750000 @ HOU \$750000 ws JAC \$750000 @ CLE \$750000 @ DEN \$750000 ws STL \$750000 ws JAC \$500000 ws JAC \$500000 ws CIN \$1000000 vs CIN \$1500000 vs CIN \$15000000000000000000000000000000000000	* I/R	17 6 0 2 11 12 6 22 12 0 0 0 0 0 0 0 3	Eli Manning Marshawn Lynch Ronnie Brown Mewelde Moore Marques Colston Steve Smith Santana Moss Marcedes Lewis Josh Brown Baltimore Ravens Dick Jauron Kellen Clemens Vince Young Tom Brady Rashard Mendenhall Larry Johnson Rudi Johnson Ahman Green James Hardy Eddie Royal Deion Branch Javon Walker Chris Chambers	RBBRRRW WRTE K /ST HQBBBBBRRR WRR WRR WRR WRR	BUF MIA PIT NOR CAR WAS JAC STAL BUF NYJ TEM ENT HAN DEN SEAK SDG	\$750000 @ MIA \$750000 vs BUF \$750000 vs NYG \$750000 vs SDG \$750000 @ DET \$400000 vs CLE \$500000 @ NWE \$500000 ws MAN \$1000000 vs KAN \$1000000 vs KAN \$1000000 vs KAN \$1000000 vs NYG \$750000 @ NYJ \$750000 ws WAS \$750000 ws CIN \$750000 ws CIN \$750000 ws CIN \$750000 ws CIN \$750000 @ STO \$750000 @ SFO \$750000 @ BAL \$750000 @ NOR	I/R	17 6 18 5 28 49 3 11 49 -6 0 0 0 0 10 5 1
Eli Manning Ronnie Brown Rudi Johnson Eddie Royal Javon Walker Santana Moss Plaxico Burress Marcedes Lewis Matt Prater Baltimore Ravens Tony Dungy Kellen Clemens Vince Young Ben Roethlisberger Rashard Mendenhall Marshawn Lynch Mewelde Moore Larry Johnson Ahman Green James Hardy Anthony Gonzalez Marques Colston Chris Chambers Heath Miller Alge Crumpler Josh Brown	RB MIA RB DET WR DEN WR OAK WR WAS WR NYG TE JAC K DEN D/ST BAL HC IND QB NYJ QB TEN QB PIT RB PIT RB PIT RB BUF RB PIT RB HOU WR BUF WR IND WR NOR WR SDG TE PIT TE TEN K STL	\$750000 @ HOU \$750000 ws JAC \$750000 ws STL \$750000 ws STL \$750000 @ CLE \$400000 ws JAC \$500000 ws JAC \$500000 ws JAC \$1000000 ws BAL \$1000000 ws CIN \$1000000 ws CIN \$1000000 ws Wye> \$750000 ws JAC \$7500000 ws JAC \$750000 ws JAC \$7500000 ws JAC \$750000000 ws JAC \$7500000 ws JAC \$75000000 ws JAC \$75000000 ws JAC \$7500000 ws JAC \$75000000 ws JAC \$7500000 ws JAC \$7500000 ws JAC \$7500000 ws JAC \$7500000 ws JAC \$75000000 ws JAC \$7500000 ws JAC \$7500000 ws JAC \$7500000 ws JAC \$750000000 ws JAC \$75000000 ws JAC	* I/R	17 6 0 0 2 11 12 6 22 12 0 0 0 0 0 0 0 0 0 0 0 0 0 0 0 0 0	Eli Manning Marshawn Lynch Ronnie Brown Mewelde Moore Marques Colston Steve Smith Santana Moss Marcedes Lewis Josh Brown Baltimore Ravens Dick Jauron Kellen Clemens Vince Young Tom Brady Rashard Mendenhall Larry Johnson Rudi Johnson Ahman Green James Hardy Eddie Royal Deion Branch Javon Walker Chris Chambers Heath Miller Vernon Davis Matt Prater	R R B B R R R K K T K D K C B B B B B R R R K K T K D K C B B B B B R R R K K K K K T T K	BUF MIA PIT ROAR WAS JAC STL BUF NYJ TEN DET HOU BUF NSEA SDG PIT SFO DEN	\$750000 @ MIA \$750000 vs BUF \$750000 vs NYG \$750000 vs SDG \$750000 vs ARI \$750000 @ DET \$400000 vs CLE \$500000 @ NWE \$500000 ws OAK \$650000 ws KAN \$1000000 vs IND \$1000000 vs STL \$750000 ws NYG \$750000 ws WAS \$750000 vs CIN \$750000 ws STO \$750000 ws SYG \$750000 ws NYG \$750000 ws NYG	I/R	17 6 18 5 28 49 3 11 49 -6 0 0 0 10 5 1 0 2 4 5 2
Eli Manning Ronnie Brown Rudi Johnson Eddie Royal Javon Walker Santana Moss Plaxico Burress Marcedes Lewis Matt Prater Baltimore Ravens Tony Dungy Kellen Clemens Vince Young Ben Roethlisberger Rashard Mendenhall Marshawn Lynch Mewelde Moore Larry Johnson Ahman Green James Hardy Anthony Gonzalez Marques Colston Chris Chambers Heath Miller Alge Crumpler Josh Brown Buffalo Bills	RB MIA RB DET WR DEN WR OAK WR WAS WR NYG TE JAC K DEN D/ST BAL HC IND QB NYJ QB TEN RB PIT RB PIT RB PIT RB PIT RB HOU WR BUF WR IND WR SDG TE PIT TE TEN K STL D/ST BUF	\$750000 @ HOU \$750000 ws JAC \$750000 @ CLE \$400000 @ DEN \$450000 ws STL \$1000000 ws BAL \$1000000 ws CIN \$1500000 ws CIN \$15000	* I/R	17 6 0 2 11 12 6 22 12 0 0 0 0 0 0 0 0 0 0 2 13 0 0 0 0 0 0 0 0 0 0 0 0 0 0 0 0 0 0	Eli Manning Marshawn Lynch Ronnie Brown Mewelde Moore Marques Colston Steve Smith Santana Moss Marcedes Lewis Josh Brown Baltimore Ravens Dick Jauron Kellen Clemens Vince Young Tom Brady Rashard Mendenhall Larry Johnson Rudi Johnson Ahman Green James Hardy Eddie Royal Deion Branch Javon Walker Chris Chambers Heath Miller Vernon Davis Matt Prater Buffalo Bills	R R B B R R W W T K D H Q Q B B B B B R R W W T T K D/S C C C C C C C C C C C C C C C C C C C	BUF MIA PIT NOR CAR WAS JAC STAL BUF NYJ TEWE PIT KAN DEN SEAK SDEN SDEN SDEN SDEN SDEN SDEN SDEN SDEN	\$750000 @ MIA \$750000 vs BUF \$750000 vs NYG \$750000 vs ARI \$750000 @ DET \$400000 vs CLE \$500000 @ MWE \$500000 ws OAK \$650000 ws IND \$1000000 vs KAN \$1000000 vs KN \$1000000 vs KN \$1000000 vs KN \$750000 vs NYG \$750000 vs VAS \$750000 ws VAS \$750000 ws CIN \$750000 ws CIN \$750000 ws CIN \$750000 ws WAS \$750000 ws SPA \$750000 ws NYG \$750000 ws NYG \$750000 vs NYG \$750000 vs SAA \$750000 vs SAA \$750000 ws SAA \$750000 ws SAA \$750000 ws SAA	I/R	17 6 18 5 28 49 3 11 49 -6 0 0 0 0 10 5 1 0 2 4 5 2 8
Eli Manning Ronnie Brown Rudi Johnson Eddie Royal Javon Walker Santana Moss Plaxico Burress Marcedes Lewis Matt Prater Baltimore Ravens Tony Dungy Kellen Clemens Vince Young Ben Roethlisberger Rashard Mendenhall Marshawn Lynch Mewelde Moore Larry Johnson Ahman Green James Hardy Anthony Gonzalez Marques Colston Chris Chambers Heath Miller Alge Crumpler Josh Brown	RB MIA RB DET WR DEN WR OAK WR WAS WR NYG TE JAC K DEN D/ST BAL HC IND QB NYJ QB TEN QB PIT RB PIT RB PIT RB BUF RB PIT RB HOU WR BUF WR IND WR NOR WR SDG TE PIT TE TEN K STL	\$750000 @ HOU \$750000 ws JAC \$750000 ws STL \$750000 ws STL \$750000 @ CLE \$400000 ws JAC \$500000 ws JAC \$500000 ws JAC \$1000000 ws BAL \$1000000 ws CIN \$1000000 ws CIN \$1000000 ws Wye> \$750000 ws JAC \$7500000 ws JAC \$750000 ws JAC \$7500000 ws JAC \$750000000 ws JAC \$7500000 ws JAC \$75000000 ws JAC \$75000000 ws JAC \$7500000 ws JAC \$75000000 ws JAC \$7500000 ws JAC \$7500000 ws JAC \$7500000 ws JAC \$7500000 ws JAC \$75000000 ws JAC \$7500000 ws JAC \$7500000 ws JAC \$7500000 ws JAC \$750000000 ws JAC \$75000000 ws JAC	* I/R	17 6 0 0 2 11 12 6 22 12 0 0 0 0 0 0 0 0 0 0 0 0 0 0 0 0 0	Eli Manning Marshawn Lynch Ronnie Brown Mewelde Moore Marques Colston Steve Smith Santana Moss Marcedes Lewis Josh Brown Baltimore Ravens Dick Jauron Kellen Clemens Vince Young Tom Brady Rashard Mendenhall Larry Johnson Rudi Johnson Ahman Green James Hardy Eddie Royal Deion Branch Javon Walker Chris Chambers Heath Miller Vernon Davis Matt Prater	R R B B R R R K K T K D K C B B B B B R R R K K T K D K C B B B B B R R R K K K K K T T K	BUF MIA PIT NORR WAS JAC STAL BUF NYJ TENE PIT KAN DET HOUF NEAK OSDT OSDT DEUR STON DUF DUF STON DUF	\$750000 @ MIA \$750000 vs BUF \$750000 vs NYG \$750000 vs SDG \$750000 vs ARI \$750000 @ DET \$400000 vs CLE \$500000 @ NWE \$500000 ws OAK \$650000 ws KAN \$1000000 vs IND \$1000000 vs STL \$750000 ws NYG \$750000 ws WAS \$750000 vs CIN \$750000 ws STO \$750000 ws SYG \$750000 ws NYG \$750000 ws NYG	I/R	17 6 18 5 28 49 3 11 49 -6 0 0 0 10 5 1 0 2 4 5 2

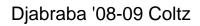


			,								
Week 9						Week 11					
Eli Manning	QB	NYG	\$1000000 vs DAL	*	20	Eli Manning	QB	NYG	\$1000000 vs BAL	*	12
	RB	PIT	\$750000		4		RB		\$750000 vs OAK	*	
Mewelde Moore	RB	MIA			22	Ronnie Brown		MIA		*	16
Ronnie Brown			\$750000 @ DEN			Marshawn Lynch	RB	BUF	\$750000 vs CLE		31
Marshawn Lynch	RB	BUF	\$750000 vs NYJ		7	Santana Moss	WR	WAS	\$750000 vs DAL	_	2
Santana Moss	WR	WAS	\$750000 vs PIT	_ *	1	Steve Smith	WR	CAR	\$750000 vs DET		4
Marvin Harrison	WR	IND	\$750000 vs NW		5	Marques Colston	WR	NOR	\$750000 @ KAN	*	3
Eddie Royal	WR	DEN	\$750000 vs MIA		12	Eddie Royal	WR	DEN	\$750000 @ ATL	*	3
Heath Miller	TE	PIT	\$500000 @ WA	S *	0	Marcedes Lewis	TE	JAC	\$400000 vs TEN	*	1
Josh Brown	K	STL	\$500000 vs ARI	*	1	Matt Prater	K	DEN	\$450000 @ ATL	*	5
Buffalo Bills	D/ST	BUF	\$500000 vs NYJ	*	35	Buffalo Bills	D/ST	BUF	\$500000 vs CLE	*	51
Tony Dungy	HC	IND	\$200000 vs NW	E *	12	Tony Dungy	HC	IND	\$200000 vs HOU	*	12
Tom Brady	QB	NWE	\$1000000 @ IND	1/1	₹ 0	Tom Brady	QB	NWE	\$1000000 vs NYJ	I/R	0
Vince Young	QB	TEN	\$1000000 vs GNE	3	0	Vince Young	QB	TEN	\$1000000 @ JAC		0
Kellen Clemens	QB	NYJ	\$1000000 @ BUF	:	0	Kellen Clemens	QB	NYJ	\$1000000 @ NWE		0
Ahman Green	RB	HOU	\$750000 @ MIN		0	Larry Johnson	RB	KAN	\$750000 vs NOR		11
Rudi Johnson	RB	DET	\$750000 @ CHI		3	Mewelde Moore	RB	PIT	\$750000 vs SDG		3
Larry Johnson	RB	KAN	\$750000 vs TAN	1	0	Tatum Bell	RB	DEN	\$750000 @ ATL		4
Rashard Mendenhall	RB	PIT	\$750000 @ WA		-	Antonio Pittman	RB	STL	\$750000 @ SFO		11
Chris Chambers	WR	SDG	\$750000 @ WA		0	Rashard Mendenhall	RB	PIT	\$750000 @ SI O	I/R	0
Steve Smith	WR	CAR			0	Chris Chambers	WR	SDG	\$750000 V\$ 3DG \$750000 @ PIT	1/13	2
				1/1					•		
Deion Branch	WR	SEA	\$750000 vs PHI	1/1		Marvin Harrison	WR	IND	\$750000 vs HOU	1/0	13
Marques Colston	WR	NOR	\$750000 <bye></bye>		0	Deion Branch	WR	SEA	\$750000 vs ARI	I/R	5
James Hardy	WR	BUF	\$750000 vs NYJ		0	James Hardy	WR	BUF	\$750000 vs CLE		0
Vernon Davis	TE	SFO	\$400000 <bye></bye>		0	Vernon Davis	TE	SFO	\$400000 vs STL		6
Marcedes Lewis	TE	JAC	\$400000 @ CIN		3	Heath Miller	TE	PIT	\$500000 vs SDG		0
Matt Prater	K	DEN	\$450000 vs MIA		6	Josh Brown	K	STL	\$500000 @ SFO		12
Baltimore Ravens	D/ST	BAL	\$500000 @ CLE		46	Baltimore Ravens	D/ST	BAL	\$500000 @ NYG		22
Dick Jauron	HC	BUF	\$650000 vs NYJ		-6	Dick Jauron	HC	BUF	\$650000 vs CLE		-6
			\$19350000						\$19350000		
Week 10						Week 12					
	OB	NVC	\$1000000 @ PUI	*	22		OB	NVC	\$1000000 @ API	*	20
Eli Manning	QB	NYG	\$1000000 @ PHI	. *	22	Eli Manning	QB	NYG	\$1000000 @ ARI	*	38
Eli Manning Marshawn Lynch	RB	BUF	\$750000 @ NW		6	Eli Manning Marshawn Lynch	RB	BUF	\$750000 @ KAN	* *	23
Eli Manning Marshawn Lynch Ronnie Brown	RB RB	BUF MIA	\$750000 @ NW \$750000 vs SEA		6 13	Eli Manning Marshawn Lynch Ronnie Brown	RB RB	BUF MIA	\$750000 @ KAN \$750000 vs NWE	* * *	23 6
Eli Manning Marshawn Lynch Ronnie Brown Mewelde Moore	RB RB RB	BUF MIA PIT	\$750000 @ NW \$750000 vs SEA \$750000 vs IND	*	6 13 33	Eli Manning Marshawn Lynch Ronnie Brown Larry Johnson	RB RB RB	BUF MIA KAN	\$750000 @ KAN \$750000 vs NWE \$750000 vs BUF	* * * *	23 6 11
Eli Manning Marshawn Lynch Ronnie Brown Mewelde Moore Eddie Royal	RB RB RB WR	BUF MIA PIT DEN	\$750000 @ NW \$750000 vs SEA \$750000 vs IND \$750000 @ CLE	* : *	6 13 33 27	Eli Manning Marshawn Lynch Ronnie Brown Larry Johnson Eddie Royal	RB RB RB WR	BUF MIA KAN DEN	\$750000 @ KAN \$750000 vs NWE \$750000 vs BUF \$750000 vs OAK	* * * * * * * * * * * * * * * * * * * *	23 6 11 1
Eli Manning Marshawn Lynch Ronnie Brown Mewelde Moore Eddie Royal Steve Smith	RB RB RB WR WR	BUF MIA PIT DEN CAR	\$750000 @ NW \$750000 vs SEA \$750000 vs IND \$750000 @ CLE \$750000 @ OAH	* * * *	6 13 33 27 0	Eli Manning Marshawn Lynch Ronnie Brown Larry Johnson Eddie Royal Steve Smith	RB RB RB WR WR	BUF MIA KAN DEN CAR	\$750000 @ KAN \$750000 vs NWE \$750000 vs BUF \$750000 vs OAK \$750000 @ ATL	* * * * * * * * * * * * * * * * * * * *	23 6 11 1 21
Eli Manning Marshawn Lynch Ronnie Brown Mewelde Moore Eddie Royal Steve Smith Chris Chambers	RB RB RB WR WR	BUF MIA PIT DEN CAR SDG	\$750000 @ NW \$750000 vs SEA \$750000 vs IND \$750000 @ CLE \$750000 @ OAH \$750000 vs KAN	* * * * * * * * * * * * * * * * * * *	6 13 33 27 0 0	Eli Manning Marshawn Lynch Ronnie Brown Larry Johnson Eddie Royal Steve Smith Santana Moss	RB RB RB WR WR	BUF MIA KAN DEN CAR WAS	\$750000 @ KAN \$750000 vs NWE \$750000 vs BUF \$750000 vs OAK \$750000 @ ATL \$750000 @ SEA	* * * * * * * *	23 6 11 1 21 7
Eli Manning Marshawn Lynch Ronnie Brown Mewelde Moore Eddie Royal Steve Smith Chris Chambers Marcedes Lewis	RB RB RB WR WR TE	BUF MIA PIT DEN CAR SDG JAC	\$750000 @ NW \$750000 vs SEA \$750000 vs IND \$750000 @ CLE \$750000 @ OAH \$750000 vs KAN \$400000 @ DET	* * * * * * * * * * * * * * * * * * *	6 13 33 27 0 0 6	Eli Manning Marshawn Lynch Ronnie Brown Larry Johnson Eddie Royal Steve Smith Santana Moss Marcedes Lewis	RB RB RB WR WR TE	BUF MIA KAN DEN CAR WAS JAC	\$750000 @ KAN \$750000 vs NWE \$750000 vs BUF \$750000 vs OAK \$750000 @ ATL \$750000 @ SEA \$400000 vs MIN	* * * * * * * *	23 6 11 1 21 7 4
Eli Manning Marshawn Lynch Ronnie Brown Mewelde Moore Eddie Royal Steve Smith Chris Chambers	RB RB RB WR WR TE K	BUF MIA PIT DEN CAR SDG JAC DEN	\$750000 @ NW \$750000 vs SEA \$750000 @ CLE \$750000 @ OAH \$750000 vs KAN \$400000 @ DET \$450000 @ CLE	* * * * * * * * * * * * * * * * * * *	6 13 33 27 0 0 6	Eli Manning Marshawn Lynch Ronnie Brown Larry Johnson Eddie Royal Steve Smith Santana Moss	RB RB WR WR WR TE K	BUF MIA KAN DEN CAR WAS JAC DEN	\$750000 @ KAN \$750000 vs NWE \$750000 vs BUF \$750000 vs OAK \$750000 @ ATL \$750000 @ SEA \$400000 vs MIN \$450000 vs OAK	* * * * * * * * * *	23 6 11 1 21 7 4
Eli Manning Marshawn Lynch Ronnie Brown Mewelde Moore Eddie Royal Steve Smith Chris Chambers Marcedes Lewis	RB RB WR WR WR TE K D/ST	BUF MIA PIT DEN CAR SDG JAC DEN BAL	\$750000 @ NW \$750000 vs SEA \$750000 @ CLE \$750000 @ OAH \$750000 vs KAN \$400000 @ DET \$450000 @ CLE \$500000 @ HOU	* * * * * * * * * * * * * * * * * * *	6 13 33 27 0 0 6 8 56	Eli Manning Marshawn Lynch Ronnie Brown Larry Johnson Eddie Royal Steve Smith Santana Moss Marcedes Lewis	RB RB RWR WR WR TE K D/ST	BUF MIA KAN DEN CAR WAS JAC DEN BAL	\$750000 @ KAN \$750000 vs NWE \$750000 vs OAK \$750000 @ ATL \$750000 @ SEA \$400000 vs MIN \$450000 vs OAK \$500000 vs PHI	* * * * * * * * * * * * * * * * * * * *	23 6 11 1 21 7 4 1 96
Eli Manning Marshawn Lynch Ronnie Brown Mewelde Moore Eddie Royal Steve Smith Chris Chambers Marcedes Lewis Matt Prater	RB RB RB WR WR TE K	BUF MIA PIT DEN CAR SDG JAC DEN	\$750000 @ NW \$750000 vs SEA \$750000 @ CLE \$750000 @ OAH \$750000 vs KAN \$400000 @ DET \$450000 @ CLE	* * * * * * * * * * * * * * * * * * *	6 13 33 27 0 0 6	Eli Manning Marshawn Lynch Ronnie Brown Larry Johnson Eddie Royal Steve Smith Santana Moss Marcedes Lewis Matt Prater	RB RB WR WR WR TE K	BUF MIA KAN DEN CAR WAS JAC DEN	\$750000 @ KAN \$750000 vs NWE \$750000 vs BUF \$750000 vs OAK \$750000 @ ATL \$750000 @ SEA \$400000 vs MIN \$450000 vs OAK	* * * * * * * * * * * * * * * * * * * *	23 6 11 1 21 7 4
Eli Manning Marshawn Lynch Ronnie Brown Mewelde Moore Eddie Royal Steve Smith Chris Chambers Marcedes Lewis Matt Prater Baltimore Ravens	RB RB WR WR WR TE K D/ST	BUF MIA PIT DEN CAR SDG JAC DEN BAL	\$750000 @ NW \$750000 vs SEA \$750000 @ CLE \$750000 @ OAH \$750000 vs KAN \$400000 @ DET \$450000 @ CLE \$500000 @ HOU	* * * * * * * * * * * * * * * * * * *	6 13 33 27 0 0 6 8 56	Eli Manning Marshawn Lynch Ronnie Brown Larry Johnson Eddie Royal Steve Smith Santana Moss Marcedes Lewis Matt Prater Baltimore Ravens	RB RB RWR WR WR TE K D/ST	BUF MIA KAN DEN CAR WAS JAC DEN BAL	\$750000 @ KAN \$750000 vs NWE \$750000 vs OAK \$750000 @ ATL \$750000 @ SEA \$400000 vs MIN \$450000 vs OAK \$500000 vs PHI	* * * * * * * * * *	23 6 11 1 21 7 4 1 96
Eli Manning Marshawn Lynch Ronnie Brown Mewelde Moore Eddie Royal Steve Smith Chris Chambers Marcedes Lewis Matt Prater Baltimore Ravens Tony Dungy	RB RB RB WR WR TE K D/ST HC	BUF MIA PIT DEN CAR SDG JAC DEN BAL IND	\$750000 @ NW \$750000 vs SEA \$750000 vs IND \$750000 @ CLE \$750000 @ OA \$750000 ws KAN \$400000 @ DET \$450000 @ CLE \$500000 @ PIO \$200000 @ PIT	\	6 13 33 27 0 0 6 8 56 12	Eli Manning Marshawn Lynch Ronnie Brown Larry Johnson Eddie Royal Steve Smith Santana Moss Marcedes Lewis Matt Prater Baltimore Ravens Dick Jauron Kellen Clemens	RB RB RB WR WR TE K D/ST HC	BUF MIA KAN DEN CAR WAS JAC DEN BAL BUF	\$750000 @ KAN \$750000 vs NWE \$750000 vs BUF \$750000 vs OAK \$750000 @ ATL \$750000 @ SEA \$400000 vs MIN \$450000 vs OAK \$500000 vs PHI \$650000 @ KAN	* * * * * * * * * * * * * * * * * * *	23 6 11 1 21 7 4 1 96
Eli Manning Marshawn Lynch Ronnie Brown Mewelde Moore Eddie Royal Steve Smith Chris Chambers Marcedes Lewis Matt Prater Baltimore Ravens Tony Dungy Kellen Clemens Vince Young	RB RB WR WR TE K D/ST HC QB	BUF MIA PIT DEN CAR SDG JAC DEN BAL IND NYJ	\$750000 @ NW \$750000 vs SEA \$750000 vs IND \$750000 @ CLE \$750000 @ OAT \$450000 @ DET \$450000 @ HOI \$500000 @ HOI \$1000000 vs STL \$1000000 @ CHI	\	6 13 33 27 0 0 6 8 56 12 0	Eli Manning Marshawn Lynch Ronnie Brown Larry Johnson Eddie Royal Steve Smith Santana Moss Marcedes Lewis Matt Prater Baltimore Ravens Dick Jauron Kellen Clemens Vince Young	RB RB WR WR WR TE K D/ST HC QB	BUF MIA KAN DEN CAR WAS JAC DEN BAL BUF NYJ	\$750000 @ KAN \$750000 vs NWE \$750000 vs BUF \$750000 vs OAK \$750000 @ ATL \$750000 ws MIN \$450000 vs OAK \$500000 vs PHI \$650000 @ KAN \$1000000 @ TEN \$1000000 vs NYJ	* * * * * * * * * * * * *	23 6 11 1 21 7 4 1 96 12 0
Eli Manning Marshawn Lynch Ronnie Brown Mewelde Moore Eddie Royal Steve Smith Chris Chambers Marcedes Lewis Matt Prater Baltimore Ravens Tony Dungy Kellen Clemens Vince Young Tom Brady	RB RB WR WR TE K D/ST HC QB QB	BUF MIA PIT DEN CAR SDG JAC DEN BAL IND NYJ TEN NWE	\$750000 @ NW \$750000 vs SEA \$750000 vs IND \$750000 @ CLE \$750000 @ OAI \$750000 W SEA \$450000 @ DET \$450000 @ PIT \$1000000 W STL \$1000000 W SBUF \$1000000 vs BUF	* * * * * * * * * * * * * * * * * * *	6 13 33 27 0 0 6 8 56 12 0	Eli Manning Marshawn Lynch Ronnie Brown Larry Johnson Eddie Royal Steve Smith Santana Moss Marcedes Lewis Matt Prater Baltimore Ravens Dick Jauron Kellen Clemens Vince Young Tom Brady	RB RB WR WR TE K D/ST HC QB QB	BUF MIA KAN DEN CAR WAS JAC DEN BAL BUF NYJ TEN NWE	\$750000 @ KAN \$750000 vs NWE \$750000 vs OAK \$750000 @ ATL \$750000 @ SEA \$400000 vs MIN \$450000 vs OAK \$500000 ws PHI \$650000 @ KAN \$1000000 @ TEN \$1000000 @ MIA		23 6 11 1 21 7 4 1 96 12 0
Eli Manning Marshawn Lynch Ronnie Brown Mewelde Moore Eddie Royal Steve Smith Chris Chambers Marcedes Lewis Matt Prater Baltimore Ravens Tony Dungy Kellen Clemens Vince Young Tom Brady Peyton Hillis	RB RB WR WR TE K D/ST HC QB QB RB	BUF MIA PIT DEN CAR SDG JAC DEN BAL IND NYJ TEN NWE DEN	\$750000 @ NW \$750000 vs SEA \$750000 @ CLE \$750000 @ CAL \$750000 @ CAL \$750000 @ DET \$450000 @ DET \$450000 @ PIT \$1000000 ws STL \$1000000 vs STL \$1000000 vs BUF \$750000 @ CLE	* * * * * * * * * * * * * * * * * * *	6 13 33 27 0 0 6 8 56 12 0 0	Eli Manning Marshawn Lynch Ronnie Brown Larry Johnson Eddie Royal Steve Smith Santana Moss Marcedes Lewis Matt Prater Baltimore Ravens Dick Jauron Kellen Clemens Vince Young Tom Brady Rashard Mendenhall	RB RB WR WR TE K D/ST HC QB QB RB	BUF MIA KAN DEN CAR WAS JAC DEN BAL BUF NYJ TEN NWE PIT	\$750000 @ KAN \$750000 vs NWE \$750000 vs BUF \$750000 @ ATL \$750000 @ SEA \$400000 vs MIN \$450000 vs OAK \$500000 vs PHI \$650000 @ KAN \$1000000 @ TEN \$1000000 @ MIA \$750000 vs CIN	* * * * * * * * * * * * * * * * * * *	23 6 11 1 21 7 4 1 96 12 0 0
Eli Manning Marshawn Lynch Ronnie Brown Mewelde Moore Eddie Royal Steve Smith Chris Chambers Marcedes Lewis Matt Prater Baltimore Ravens Tony Dungy Kellen Clemens Vince Young Tom Brady Peyton Hillis Rashard Mendenhall	RB RB WR WR WR TE K D/ST HC QB QB RB RB	BUF MIA PIT DEN CAR SDG JAC DEN BAL IND NYJ TEN NWE DEN PIT	\$750000 @ NW \$750000 vs SEA \$750000 vs IND \$750000 @ CLE \$750000 @ OA \$750000 @ DE \$450000 @ DE \$500000 @ PIT \$1000000 vs STL \$1000000 @ CHI \$1000000 @ CHI \$750000 @ CLE \$750000 Ws IND	* * * * * * * * * * * * * * * * * * *	6 13 33 27 0 0 6 8 56 12 0 0	Eli Manning Marshawn Lynch Ronnie Brown Larry Johnson Eddie Royal Steve Smith Santana Moss Marcedes Lewis Matt Prater Baltimore Ravens Dick Jauron Kellen Clemens Vince Young Tom Brady Rashard Mendenhall Antonio Pittman	RB RB WR WR TE K D/ST HC QB QB RB RB	BUF MIA KAN DEN CAR WAS JAC DEN BAL BUF NYJ TEN NWE PIT STL	\$750000 @ KAN \$750000 vs NWE \$750000 vs BUF \$750000 vs OAK \$750000 @ SEA \$400000 vs MIN \$450000 vs OAK \$500000 vs PHI \$650000 @ KAN \$1000000 @ TEN \$1000000 vs NYJ \$1000000 vs CIN \$750000 vs CHI		23 6 11 1 21 7 4 1 96 12 0 0 0
Eli Manning Marshawn Lynch Ronnie Brown Mewelde Moore Eddie Royal Steve Smith Chris Chambers Marcedes Lewis Matt Prater Baltimore Ravens Tony Dungy Kellen Clemens Vince Young Tom Brady Peyton Hillis Rashard Mendenhall Antonio Pittman	RB RB RB WR WR TE K D/ST HC QB QB RB RB RB	BUF MIA PIT DEN CAR SDG JAC DEN BAL INDJ TEN NWE DEN PIT STL	\$750000 @ NW \$750000 vs SEA \$750000 vs IND \$750000 @ CLE \$750000 @ OA \$750000 @ DET \$450000 @ CLE \$500000 @ PIT \$1000000 vs STL \$1000000 ws STL \$1000000 vs BUF \$750000 @ CLE \$750000 ws IND \$750000 @ NYJ	* * * * * * * * * * * * * * * * * * *	6 13 33 27 0 0 6 8 56 12 0 0 0 8	Eli Manning Marshawn Lynch Ronnie Brown Larry Johnson Eddie Royal Steve Smith Santana Moss Marcedes Lewis Matt Prater Baltimore Ravens Dick Jauron Kellen Clemens Vince Young Tom Brady Rashard Mendenhall Antonio Pittman Tatum Bell	RB RB WR WR TE K D/ST HC QB QB RB RB RB	BUF MIA KAN DEN CAR WAS JAC DEN BAL BUF NYJ TEN NWE PIT STL DEN	\$750000 @ KAN \$750000 vs NWE \$750000 vs BUF \$750000 vs OAK \$750000 @ SEA \$400000 vs MIN \$450000 vs OAK \$500000 vs PHI \$650000 @ KAN \$1000000 @ TEN \$1000000 vs NYJ \$1000000 vs CIN \$750000 vs CIN \$750000 vs OAK		23 6 11 1 21 7 4 1 96 12 0 0 0 0
Eli Manning Marshawn Lynch Ronnie Brown Mewelde Moore Eddie Royal Steve Smith Chris Chambers Marcedes Lewis Matt Prater Baltimore Ravens Tony Dungy Kellen Clemens Vince Young Tom Brady Peyton Hillis Rashard Mendenhall Antonio Pittman Larry Johnson	RB RB WR WR TE K D/ST HC QB QB RB RB RB RB	BUF MIA PIT DEN CAR SDG JAC DEN BAL IND NYJ TEN NWE DEN STL KAN	\$750000 @ NW \$750000 vs SEA \$750000 @ CLE \$750000 @ OA \$750000 @ OA \$750000 @ DET \$450000 @ PIT \$1000000 @ PIT \$1000000 ws STL \$1000000 vs BUF \$750000 @ CLE \$750000 @ CLE \$750000 Ws NY \$750000 @ NY \$750000 @ SDO	* * * * * * * * * * * * * * * * * * *	6 13 33 27 0 0 6 8 56 12 0 0 0 3	Eli Manning Marshawn Lynch Ronnie Brown Larry Johnson Eddie Royal Steve Smith Santana Moss Marcedes Lewis Matt Prater Baltimore Ravens Dick Jauron Kellen Clemens Vince Young Tom Brady Rashard Mendenhall Antonio Pittman Tatum Bell Mewelde Moore	RB RB RB WR WR TE K D/ST HCB QB RB RB RB RB RB	BUF MIA KAN DEN CAR WAS JAC DEN BAL BUF NYJ TEN NWE PIT STL DEN PIT	\$750000 @ KAN \$750000 vs NWE \$750000 vs BUF \$750000 vs OAK \$750000 @ ATL \$750000 ws MIN \$450000 vs OAK \$500000 vs PHI \$650000 @ KAN \$1000000 @ TEN \$1000000 ws NYJ \$1000000 ws CIN \$750000 vs CHI \$750000 vs CHI \$750000 vs CIN		23 6 11 1 21 7 4 1 96 12 0 0 0 0 2 2
Eli Manning Marshawn Lynch Ronnie Brown Mewelde Moore Eddie Royal Steve Smith Chris Chambers Marcedes Lewis Matt Prater Baltimore Ravens Tony Dungy Kellen Clemens Vince Young Tom Brady Peyton Hillis Rashard Mendenhall Antonio Pittman Larry Johnson James Hardy	RB RB RB WR WR TE K D/ST HCB QB RB RB RB RB RB RB RB RB RB	BUF MIA PIT DEN CAR SDC JAC DEN BAL IND NYJ TEN NWE DEN PIT KAN BUF	\$750000 @ NW \$750000 vs SEA \$750000 @ CLE \$750000 @ CAB \$750000 @ CAB \$750000 @ CLE \$500000 @ HOI \$200000 @ PIT \$1000000 vs STL \$1000000 ws BUB \$750000 @ CLE \$750000 @ SDU \$750000 @ NY \$750000 @ NY \$750000 @ NY \$750000 @ NY	* * * * * * * * * * * * * * * * * * *	6 13 33 27 0 0 6 8 56 12 0 0 0 3 3	Eli Manning Marshawn Lynch Ronnie Brown Larry Johnson Eddie Royal Steve Smith Santana Moss Marcedes Lewis Matt Prater Baltimore Ravens Dick Jauron Kellen Clemens Vince Young Tom Brady Rashard Mendenhall Antonio Pittman Tatum Bell Mewelde Moore James Hardy	RB RB RR WR WR TE K D/ST HC QB B RB RR	BUF MIA KAN DEN CAR WAS JAC DEN BAL BUF NYJ TEN NWE PIT STL DEN PIT BUF	\$750000 @ KAN \$750000 vs NWE \$750000 vs DUF \$750000 @ ATL \$750000 @ SEA \$400000 vs MIN \$450000 vs OAK \$500000 ws PHI \$650000 @ KAN \$1000000 @ TEN \$1000000 ws NYJ \$1000000 vs CIN \$750000 vs CHI \$750000 vs CIN \$750000 vs CIN \$750000 vs CIN \$750000 vs CIN \$750000 vs CIN \$750000 vs CIN \$750000 ws CIN \$750000 ws CIN		23 6 11 1 21 7 4 1 96 12 0 0 0 0 2 2 12
Eli Manning Marshawn Lynch Ronnie Brown Mewelde Moore Eddie Royal Steve Smith Chris Chambers Marcedes Lewis Matt Prater Baltimore Ravens Tony Dungy Kellen Clemens Vince Young Tom Brady Peyton Hillis Rashard Mendenhall Antonio Pittman Larry Johnson James Hardy Marques Colston	RB RB RB WR WR TE K D/ST HC QB RB RB RB RB RB RB RB RB RB RB RB RB RB	BUF MIA PIT DEN CAR SDG JAC DEN BAL IND NYJ TEN NWE DEN PIT STAN BUF NOR	\$750000 @ NW \$750000 vs SEA \$750000 vs IND \$750000 @ CLE \$750000 @ DET \$450000 @ DET \$450000 @ HOI \$200000 @ PIT \$1000000 vs BUF \$750000 @ CLE \$750000 ws IND \$750000 @ NY \$750000 @ NY \$750000 @ NW \$750000 @ NW	* * * * * * * * * * * * * * * * * * *	6 13 33 27 0 0 6 8 56 12 0 0 0 8 3 R 7 0 8	Eli Manning Marshawn Lynch Ronnie Brown Larry Johnson Eddie Royal Steve Smith Santana Moss Marcedes Lewis Matt Prater Baltimore Ravens Dick Jauron Kellen Clemens Vince Young Tom Brady Rashard Mendenhall Antonio Pittman Tatum Bell Mewelde Moore James Hardy Marques Colston	RB RB RB WR WR TE K D/ST HC QB RB RB RB RB RB RB RB RB RB RB RB RB RB	BUF MIA KAN DEN CAR WAS JAC DEN BAL BUF NYJ TEN NWE PIT STL DEN DEN DEN DEN DEN DEN DEN DEN DEN DEN	\$750000 @ KAN \$750000 vs NWE \$750000 vs BUF \$750000 vs OAK \$750000 @ SEA \$400000 vs MIN \$450000 vs OAK \$500000 @ KAN \$1000000 @ TEN \$1000000 @ MIA \$750000 vs CIN \$750000 vs CIN \$750000 vs CIN \$750000 vs CIN \$750000 ws CIN \$750000 ws CIN \$750000 vs CIN \$750000 vs CIN \$750000 vs CIN \$750000 vs CIN \$750000 vs CIN	I/R	23 6 11 1 21 7 4 1 96 12 0 0 0 0 2 2 12 0
Eli Manning Marshawn Lynch Ronnie Brown Mewelde Moore Eddie Royal Steve Smith Chris Chambers Marcedes Lewis Matt Prater Baltimore Ravens Tony Dungy Kellen Clemens Vince Young Tom Brady Peyton Hillis Rashard Mendenhall Antonio Pittman Larry Johnson James Hardy Marques Colston Deion Branch	RB RB RWR WR TE K D/C QB B RB	BUF MIA PIT DEN CARG JAC DEN BAL INDJ TEN DEN PIT KAUF KAUF BOR SEA	\$750000 @ NW \$750000 vs SEA \$750000 vs IND \$750000 @ CLE \$750000 @ DET \$450000 @ DET \$450000 @ HOI \$200000 @ PIT \$1000000 ws STL \$1000000 @ CHI \$1000000 @ SUF \$750000 @ SUF \$750000 @ NY \$750000 @ NY \$750000 @ NY \$750000 @ ATL \$750000 @ MIA	* * * * * * * * * * * * * * * * * * *	6 13 33 27 0 0 6 8 56 12 0 0 0 8 0 7 0 8	Eli Manning Marshawn Lynch Ronnie Brown Larry Johnson Eddie Royal Steve Smith Santana Moss Marcedes Lewis Matt Prater Baltimore Ravens Dick Jauron Kellen Clemens Vince Young Tom Brady Rashard Mendenhall Antonio Pittman Tatum Bell Mewelde Moore James Hardy Marques Colston Deion Branch	RB RB RB WR WR TE K D/C H QB RB RB RB RB RB WR WR	BUF MIA KAN DEN CARS JAC DEN BAL BUF NYJ TEN PIT BUF STL DEN PIT BUF SEA	\$750000 @ KAN \$750000 vs NWE \$750000 vs BUF \$750000 vs OAK \$750000 @ SEA \$400000 vs MIN \$450000 vs OAK \$500000 ws PHI \$650000 @ KAN \$1000000 @ TEN \$1000000 vs NYJ \$1000000 vs CIN \$750000 vs CHI \$750000 vs CHI \$750000 vs CHN \$750000 vs CHN \$750000 vs GNB \$750000 vs GNB \$750000 vs GNB		23 6 11 1 21 7 4 1 96 12 0 0 0 0 2 2 12 0
Eli Manning Marshawn Lynch Ronnie Brown Mewelde Moore Eddie Royal Steve Smith Chris Chambers Marcedes Lewis Matt Prater Baltimore Ravens Tony Dungy Kellen Clemens Vince Young Tom Brady Peyton Hillis Rashard Mendenhall Antonio Pittman Larry Johnson James Hardy Marques Colston Deion Branch Marvin Harrison	RB RB WR WR TE D/ST QB RB RB RR WR WR WR WR	BUF MIA PIT DEAR SDG JAC DEN BAD NYJ TEN NWE DEN STL KAN BUF NOR NOR SIND	\$750000 @ NW \$750000 vs SEA \$750000 vs IND \$750000 @ CLE \$750000 @ OA \$750000 @ DET \$450000 @ DET \$200000 @ PIT \$1000000 vs STL \$1000000 vs STL \$1000000 vs BUF \$750000 @ NY \$750000 @ NY \$750000 @ NW \$750000 @ NW \$750000 @ MW \$750000 @ MW \$750000 @ MI \$750000 @ MI	* * * * * * * * * * * * * * * * * * *	6 13 33 27 0 0 6 8 56 12 0 0 0 8 3 7 0 8 19 0 3	Eli Manning Marshawn Lynch Ronnie Brown Larry Johnson Eddie Royal Steve Smith Santana Moss Marcedes Lewis Matt Prater Baltimore Ravens Dick Jauron Kellen Clemens Vince Young Tom Brady Rashard Mendenhall Antonio Pittman Tatum Bell Mewelde Moore James Hardy Marques Colston Deion Branch Marvin Harrison	RB RBR WR WE ST HC QBB RB RR RWR WR WR RR RR RR WR WR WR WR	BUF MIA KAN DEAR WAS JAC DEN BAUF NYJ TEN PIT BUF NORA IND	\$750000 @ KAN \$750000 vs NWE \$750000 vs OAK \$750000 @ SEA \$400000 vs MIN \$450000 vs OAK \$50000 vs OAK \$50000 vs PHI \$650000 @ TEN \$1000000 @ TEN \$1000000 vs CIN \$750000 vs CIN \$750000 vs CIN \$750000 vs CHI \$750000 vs CHI	I/R	23 6 11 1 21 7 4 1 96 12 0 0 0 0 2 2 12 0 13 1 4
Eli Manning Marshawn Lynch Ronnie Brown Mewelde Moore Eddie Royal Steve Smith Chris Chambers Marcedes Lewis Matt Prater Baltimore Ravens Tony Dungy Kellen Clemens Vince Young Tom Brady Peyton Hillis Rashard Mendenhall Antonio Pittman Larry Johnson James Hardy Marques Colston Deion Branch Marvin Harrison Santana Moss	RB RB RWR WR TE K D/SC QBB RBB RBR WR WR RB RBB RBB RBB WR	BUF MIA PIT DEAR SDG JAEN BAL INYJ TEWE DEN PIT STAN BUF NOR SED SID NYS NOR SID NYS NOR SID NYS NOR SID NYS NOR SID NYS NOR SID NOR SID NOR SID NOR SID NOR SID NOR SID SID NOR SID NOR SID NOR SID NOR SID SID SID SID SID SID SID SID SID SID	\$750000 @ NW \$750000 vs SEA \$750000 @ CLE \$750000 @ CAL \$750000 @ DET \$450000 @ DET \$450000 @ HOU \$200000 @ PIT \$1000000 vs BUF \$1000000 vs BUF \$750000 @ CLE \$750000 @ NY \$750000 @ NY \$750000 @ NY \$750000 @ NY \$750000 @ ATL \$750000 @ PIT \$750000 & PIT \$750000 & PIT \$750000 & PIT \$750000 & PIT	* * * * * * * * * * * * * * * * * * *	6 13 33 27 0 0 6 8 56 12 0 0 3 7 0 8 19 0	Eli Manning Marshawn Lynch Ronnie Brown Larry Johnson Eddie Royal Steve Smith Santana Moss Marcedes Lewis Matt Prater Baltimore Ravens Dick Jauron Kellen Clemens Vince Young Tom Brady Rashard Mendenhall Antonio Pittman Tatum Bell Mewelde Moore James Hardy Marques Colston Deion Branch Marvin Harrison Chris Chambers	RB BB RR WR WR L K D'T L C C C C C C C C C C C C C C C C C C	BUF MIA KAN DEAR WAS JAC DEAL BUF NYJ TEWE PIT STL PIT STL NOR SED SID SDG	\$750000 @ KAN \$750000 vs NWE \$750000 vs DUF \$750000 @ ATL \$750000 @ SEA \$400000 vs MIN \$450000 vs OAK \$500000 ws PHI \$650000 @ KAN \$1000000 @ TEN \$1000000 vs NYJ \$1000000 vs CIN \$750000 vs CIN	I/R	23 6 11 1 21 7 4 1 96 12 0 0 0 0 2 2 12 0 13 1 4 6
Eli Manning Marshawn Lynch Ronnie Brown Mewelde Moore Eddie Royal Steve Smith Chris Chambers Marcedes Lewis Matt Prater Baltimore Ravens Tony Dungy Kellen Clemens Vince Young Tom Brady Peyton Hillis Rashard Mendenhall Antonio Pittman Larry Johnson James Hardy Marques Colston Deion Branch Marvin Harrison Santana Moss Heath Miller	RB RB WR WR TE K /ST HC QB RB RB WR WR WR WR TE	BUF MIA PIT DEN SDG JACN DEAL INYJ TENE DEN SEA INOS INOS SEA INOS	\$750000 @ NW \$750000 vs SEA \$750000 @ CLE \$750000 @ CLE \$750000 @ CLE \$450000 @ DET \$450000 @ HOI \$200000 @ PIT \$1000000 ws STL \$1000000 ws STL \$1000000 ws BUF \$750000 @ CLE \$750000 @ NY \$750000 @ NY \$750000 @ NY \$750000 @ NY \$750000 @ MIA \$750000 ws IND	* * * * * * * * * * * * * * * * * * *	6 13 33 27 0 0 6 8 56 12 0 0 0 8 3 7 0 8 19 0 8	Eli Manning Marshawn Lynch Ronnie Brown Larry Johnson Eddie Royal Steve Smith Santana Moss Marcedes Lewis Matt Prater Baltimore Ravens Dick Jauron Kellen Clemens Vince Young Tom Brady Rashard Mendenhall Antonio Pittman Tatum Bell Mewelde Moore James Hardy Marques Colston Deion Branch Marvin Harrison Chris Chambers Heath Miller	RB RB WR WR TE K D'ST HOBB BB BR RBR WWR WR RB WWR RB RBB BR WR WR WR WR TE	BUF MIA KAN DEAR WAS JAC DEAL BUF NYJ TEWE PIT STL DEN PIT SEA INDG SIT SEA INDG SIT	\$750000 @ KAN \$750000 vs NWE \$750000 vs BUF \$750000 @ ATL \$750000 @ SEA \$400000 vs MIN \$450000 vs OAK \$500000 vs PHI \$650000 @ KAN \$1000000 @ TEN \$1000000 vs NYJ \$1000000 vs CIN \$750000 vs CIN \$750000 vs CIN \$750000 vs CIN \$750000 vs GNB \$750000 vs GNB \$750000 vs WAS \$750000 vs WAS \$750000 vs IND \$750000 vs IND \$750000 vs IND \$750000 vs IND	I/R	23 6 11 1 21 7 4 1 96 12 0 0 0 0 2 2 12 0 13 1 4 6 10
Eli Manning Marshawn Lynch Ronnie Brown Mewelde Moore Eddie Royal Steve Smith Chris Chambers Marcedes Lewis Matt Prater Baltimore Ravens Tony Dungy Kellen Clemens Vince Young Tom Brady Peyton Hillis Rashard Mendenhall Antonio Pittman Larry Johnson James Hardy Marques Colston Deion Branch Marvin Harrison Santana Moss Heath Miller Vernon Davis	RB RB WR WR TE K D'H Q Q BB RB RB WR WR WR TE K D'H Q Q RB RB RB WR WR WR TE	BUF MIA PIT DEAR SDG JAC DEAL BIND NYJ TEWE PIT STAN BUOR SEA IND SEA	\$750000 @ NW \$750000 vs SEA \$750000 vs IND \$750000 @ CLE \$750000 @ DET \$450000 @ DET \$450000 @ HOI \$200000 @ PIT \$1000000 vs STL \$1000000 vs STL \$1000000 ws IND \$750000 @ CLE \$750000 @ NY \$750000 @ HI \$750000 @ HI \$750000 @ HI \$750000 @ HI \$750000 @ PIT \$750000 vs IND \$750000 vs IND \$750000 vs IND	* * * * * * * * * * * * * * * * * * *	6 13 33 27 0 0 6 8 56 12 0 0 0 8 3 7 0 0 8 19 0 7	Eli Manning Marshawn Lynch Ronnie Brown Larry Johnson Eddie Royal Steve Smith Santana Moss Marcedes Lewis Matt Prater Baltimore Ravens Dick Jauron Kellen Clemens Vince Young Tom Brady Rashard Mendenhall Antonio Pittman Tatum Bell Mewelde Moore James Hardy Marques Colston Deion Branch Marvin Harrison Chris Chambers Heath Miller Vernon Davis	RB RB RWR WR L K D HC QB B B B B R WR WR WE K D HC QB B B B B R RW WR WE TE	BUF MIA KAN DEAR WAS JAC DEAL BUF NYJ TENE PIT BUOR SED	\$750000 @ KAN \$750000 vs NWE \$750000 vs BUF \$750000 vs OAK \$750000 @ SEA \$400000 vs MIN \$450000 vs OAK \$500000 @ KAN \$1000000 @ TEN \$1000000 ws NYJ \$1000000 vs NYJ \$1000000 vs CIN \$750000 vs WAS \$750000 vs WAS \$750000 vs IND \$500000 vs CIN \$600000 vs CIN \$600000 vs CIN	I/R	23 6 11 1 21 7 4 1 96 12 0 0 0 0 2 2 12 0 0 13 1 4 6 10 4 10 10 10 10 10 10 10 10 10 10 10 10 10
Eli Manning Marshawn Lynch Ronnie Brown Mewelde Moore Eddie Royal Steve Smith Chris Chambers Marcedes Lewis Matt Prater Baltimore Ravens Tony Dungy Kellen Clemens Vince Young Tom Brady Peyton Hillis Rashard Mendenhall Antonio Pittman Larry Johnson James Hardy Marques Colston Deion Branch Marvin Harrison Santana Moss Heath Miller Vernon Davis Josh Brown	RB RBR WR TK D/CC BBBRRBWR WR TK D/CC BBBRRBBRRWR WR TE TK	BUF MIA PIT N CAR SDG JACN BAL IND JYN NYN NEDEN PIT KAN BUF NSED SID STL	\$750000 @ NW \$750000 vs SEA \$750000 vs IND \$750000 @ CLE \$750000 @ DET \$450000 @ CLE \$500000 @ HOI \$200000 @ PIT \$1000000 vs STL \$1000000 ws STL \$1000000 @ CLE \$750000 @ CLE \$750000 @ NY \$750000 @ NY \$750000 @ NY \$750000 @ MIA \$750000 @ MIA \$750000 @ PIT \$750000 @ PIT \$750000 @ PIT \$750000 @ PIT \$750000 @ PIT \$750000 @ PIT \$750000 @ SND \$750000 @ NIA \$750000 @ SND \$750000 @ NIA \$750000 @ NIA \$7500000 @ NIA \$750000 @ NIA \$75000 @ NIA \$75000 @ NIA \$75000 @ NIA \$75000 @ NIA \$75000 @ NIA \$7500 & NIA	* * * * * * * * * * * * * * * * * * *	6 13 33 27 0 0 6 8 56 12 0 0 0 3 7 0 8 19 0 0 7 4	Eli Manning Marshawn Lynch Ronnie Brown Larry Johnson Eddie Royal Steve Smith Santana Moss Marcedes Lewis Matt Prater Baltimore Ravens Dick Jauron Kellen Clemens Vince Young Tom Brady Rashard Mendenhall Antonio Pittman Tatum Bell Mewelde Moore James Hardy Marques Colston Deion Branch Marvin Harrison Chris Chambers Heath Miller Vernon Davis Josh Brown	R R R R W W R L ST C D H Q Q Q R R R R W W R R R F K W W W R T F K	BUF MIA KAN DEAR WAS JAC DEAL BUF NYD TEN PIT STLN PIT NOR SINDG PIT STL STL STL STL STL STL STL STL STL ST	\$750000 @ KAN \$750000 vs NWE \$750000 vs BUF \$750000 vs OAK \$750000 @ SEA \$400000 vs MIN \$450000 vs OAK \$500000 vs PHI \$650000 @ KAN \$1000000 @ TEN \$1000000 vs NYJ \$1000000 vs CIN \$750000 vs CIN \$750000 vs CHI \$750000 vs GNB \$750000 vs WAS \$750000 vs WAS \$750000 vs WAS \$750000 vs UN \$750000 vs UN \$750000 vs UN \$750000 vs UN \$750000 vs UN \$750000 vs CIN \$750000 vs UN \$750000 vs UN \$750000 vs CIN \$750000 vs UN \$750000 vs CIN \$750000 vs CIN \$750000 vs CIN \$7500000 vs CIN	I/R	23 6 11 1 21 7 4 1 96 12 0 0 0 0 2 2 12 0 13 1 4 6 10 10 10 10 10 10 10 10 10 10 10 10 10
Eli Manning Marshawn Lynch Ronnie Brown Mewelde Moore Eddie Royal Steve Smith Chris Chambers Marcedes Lewis Matt Prater Baltimore Ravens Tony Dungy Kellen Clemens Vince Young Tom Brady Peyton Hillis Rashard Mendenhall Antonio Pittman Larry Johnson James Hardy Marques Colston Deion Branch Marvin Harrison Santana Moss Heath Miller Vernon Davis Josh Brown Buffalo Bills	RB RB RWR WR TE K D/ST RBB RWR WR TE K D/ST RBB RBB WR WR WR TE TE K D/ST	BUF MIA PIT N CARG JAEN DEAL INYJN TEWE DEIT NUS NES NES NES NES NES NES NES NES NES NE	\$750000 @ NW \$750000 vs SEA \$750000 @ CLE \$750000 @ CAL \$750000 @ DET \$450000 @ DET \$450000 @ PIT \$1000000 vs STL \$1000000 @ SEU \$750000 @ CLE \$750000 @ NY \$750000 @ NY	* * * * * * * * * * * * * * * * * * *	6 13 33 27 0 0 6 8 56 12 0 0 0 3 0 7 0 8 19 0 0 7 4 45	Eli Manning Marshawn Lynch Ronnie Brown Larry Johnson Eddie Royal Steve Smith Santana Moss Marcedes Lewis Matt Prater Baltimore Ravens Dick Jauron Kellen Clemens Vince Young Tom Brady Rashard Mendenhall Antonio Pittman Tatum Bell Mewelde Moore James Hardy Marques Colston Deion Branch Marvin Harrison Chris Chambers Heath Miller Vernon Davis Josh Brown Buffalo Bills	RBBBRRWWE ST HOBBBBBBBBRRWWRE KOST HOBBBBBBBBRRRWWE KOST KOST HOBBBBBBBBBRRRWWWE THE KOST	BUF MIA KAN DEAR WAS JAC DEAL BUF NYJ TEWE PIT LN PIT SENDG PIT O STL BUF STL	\$750000 @ KAN \$750000 vs NWE \$750000 vs DUF \$750000 @ ATL \$750000 @ SEA \$400000 vs MIN \$450000 vs PHI \$650000 @ KAN \$1000000 @ TEN \$1000000 vs CIN \$750000 vs CIN \$7500000 vs CIN	I/R	23 6 11 1 21 7 4 1 96 12 0 0 0 0 2 2 12 0 13 1 4 6 10 4 6 10 10 10 10 10 10 10 10 10 10 10 10 10
Eli Manning Marshawn Lynch Ronnie Brown Mewelde Moore Eddie Royal Steve Smith Chris Chambers Marcedes Lewis Matt Prater Baltimore Ravens Tony Dungy Kellen Clemens Vince Young Tom Brady Peyton Hillis Rashard Mendenhall Antonio Pittman Larry Johnson James Hardy Marques Colston Deion Branch Marvin Harrison Santana Moss Heath Miller Vernon Davis Josh Brown	RB RBR WR TK D/CC BBBRRBWR WR TK D/CC BBBRRBBRRWR WR TE TK	BUF MIA PIT N CAR SDG JACN BAL IND JYN NYN NEDEN PIT KAN BUF NSED SID STL	\$750000 @ NW \$750000 vs SEA \$750000 @ CLE \$750000 @ CLE \$750000 @ CLE \$450000 @ HOI \$200000 @ HOI \$1000000 ws STL \$1000000 ws STL \$1000000 ws BUF \$750000 @ CHI \$750000 @ NY \$750000 @ NY \$750000 @ NY \$750000 @ MIA \$750000 @ MIA \$750000 @ MIA \$750000 @ MIA \$750000 Ws SUF \$750000 Ws SUF \$7500000 Ws SUF \$750000 Ws SUF \$7500	* * * * * * * * * * * * * * * * * * *	6 13 33 27 0 0 6 8 56 12 0 0 0 3 7 0 8 19 0 0 7 4	Eli Manning Marshawn Lynch Ronnie Brown Larry Johnson Eddie Royal Steve Smith Santana Moss Marcedes Lewis Matt Prater Baltimore Ravens Dick Jauron Kellen Clemens Vince Young Tom Brady Rashard Mendenhall Antonio Pittman Tatum Bell Mewelde Moore James Hardy Marques Colston Deion Branch Marvin Harrison Chris Chambers Heath Miller Vernon Davis Josh Brown	R R R R W W R L ST C D H Q Q Q R R R R W W R R R F K W W W R T F K	BUF MIA KAN DEAR WAS JAC DEAL BUF NYD TEN PIT STLN PIT NOR SINDG PIT STL STL STL STL STL STL STL STL STL ST	\$750000 @ KAN \$750000 vs NWE \$750000 vs BUF \$750000 @ ATL \$750000 @ SEA \$400000 vs MIN \$450000 vs OAK \$500000 @ KAN \$1000000 @ TEN \$1000000 @ TEN \$1000000 vs CIN \$750000 vs CHI \$750000 vs CHI \$750000 vs CHI \$750000 vs CN \$750000 vs GNB \$750000 vs GNB \$750000 vs WAS \$750000 vs WAS \$750000 vs IND \$750000 vs CIN \$750000 vs USA \$750000 vs CIN \$750000 vs CIN \$7500000 vs CIN \$7500000 ws CIN	I/R	23 6 11 1 21 7 4 1 96 12 0 0 0 0 2 2 12 0 13 1 4 6 10 10 10 10 10 10 10 10 10 10 10 10 10
Eli Manning Marshawn Lynch Ronnie Brown Mewelde Moore Eddie Royal Steve Smith Chris Chambers Marcedes Lewis Matt Prater Baltimore Ravens Tony Dungy Kellen Clemens Vince Young Tom Brady Peyton Hillis Rashard Mendenhall Antonio Pittman Larry Johnson James Hardy Marques Colston Deion Branch Marvin Harrison Santana Moss Heath Miller Vernon Davis Josh Brown Buffalo Bills	RB RB RWR WR TE K D/ST RBB RWR WR TE K D/ST RBB RBB WR WR WR TE TE K D/ST	BUF MIA PIT N CARG JAEN DEAL INYJN TEWE DEIT NUS NES NES NES NES NES NES NES NES NES NE	\$750000 @ NW \$750000 vs SEA \$750000 @ CLE \$750000 @ CAL \$750000 @ DET \$450000 @ DET \$450000 @ PIT \$1000000 vs STL \$1000000 @ SEU \$750000 @ CLE \$750000 @ NY \$750000 @ NY	* * * * * * * * * * * * * * * * * * *	6 13 33 27 0 0 6 8 56 12 0 0 0 3 0 7 0 8 19 0 0 7 4 45	Eli Manning Marshawn Lynch Ronnie Brown Larry Johnson Eddie Royal Steve Smith Santana Moss Marcedes Lewis Matt Prater Baltimore Ravens Dick Jauron Kellen Clemens Vince Young Tom Brady Rashard Mendenhall Antonio Pittman Tatum Bell Mewelde Moore James Hardy Marques Colston Deion Branch Marvin Harrison Chris Chambers Heath Miller Vernon Davis Josh Brown Buffalo Bills	RBBBRRWWE ST HOBBBBBBBBRRWWRE KOST HOBBBBBBBBRRRWWE KOST KOST HOBBBBBBBBBRRRWWWE THE KOST	BUF MIA KAN DEAR WAS JAC DEAL BUF NYJ TEWE PIT LN PIT SENDG PIT O STL BUF STL	\$750000 @ KAN \$750000 vs NWE \$750000 vs DUF \$750000 @ ATL \$750000 @ SEA \$400000 vs MIN \$450000 vs PHI \$650000 @ KAN \$1000000 @ TEN \$1000000 vs CIN \$750000 vs CIN \$7500000 vs CIN	I/R	23 6 11 1 21 7 4 1 96 12 0 0 0 0 2 2 12 0 13 1 4 6 10 4 6 10 10 10 10 10 10 10 10 10 10 10 10 10



Week 13	•	Play	off Week 1
Eli Manning Larry Johnson Ronnie Brown Marshawn Lynch Santana Moss Steve Smith Marques Colston Marcedes Lewis Matt Prater Baltimore Ravens Dick Jauron Tom Brady Vince Young Kellen Clemens Mewelde Moore Tatum Bell Antonio Pittman Rashard Mendenhall Chris Chambers Marvin Harrison Deion Branch Eddie Royal James Hardy Vernon Davis Heath Miller Josh Brown Buffalo Bills	QB NYG \$1000000 @ WAS * RB KAN \$750000 @ OAK * RB MIA \$750000 @ STL * RB BUF \$750000 vs SFO * WR WAS \$750000 vs NYG * WR CAR \$750000 @ GNB * WR NOR \$750000 @ HOU * K DEN \$450000 @ HOU * K DEN \$450000 @ CIN * HC BUF \$650000 vs SFO * QB NWE \$1000000 vs PIT I/R QB TEN \$1000000 vs DEN RB PIT \$750000 @ NWE RB DEN \$750000 @ NYJ WR SDG \$750000 @ CLE WR SDG \$750000 @ NYJ WR BUF \$750000 WS SFO	34 Eli M 23 Larry 29 Ronn 18 Mars 2 Santa 15 Steve 15 Marq 3 Marc 11 Matt 54 Baltir -6 Tony 0 Tom 14 Shau 0 Kelle 8 Mew 0 Tatur 3 Antor 0 Rash 0 Chris 2 Deior 5 Eddie 14 Jame 0 Vern 0 Heatt 6 Josh 21 Buffa	Anning QB NYG \$1000000 @ DAL * 7 Johnson RB KAN \$750000 vs SDG * 27 iie Brown RB MIA \$750000 vs SFO * 8 hawn Lynch RB BUF \$750000 @ NYJ * 22 ana Moss WR WAS \$750000 @ CIN * 13 a Smith WR CAR \$750000 @ CIN * 13 ues Colston WR NOR \$750000 @ CHI * 14 edes Lewis TE JAC \$400000 vs GNB * 0 Prater K DEN \$450000 @ CAR * 4 more Ravens D/ST BAL \$500000 vs DET * 57 Dungy HC IND \$200000 vs DET * 12 Brady QB NWE \$1000000 @ OAK I/R 0
Tony Dungy	HC IND \$200000 @ CLE \$19350000	12 Play	\$18600000 roff Week 2
Week 14 Eli Manning Marshawn Lynch Ronnie Brown Larry Johnson Marques Colston Steve Smith Santana Moss Heath Miller Matt Prater Baltimore Ravens Tony Dungy Kellen Clemens Shaun Hill Tom Brady Rashard Mendenhall Antonio Pittman Tatum Bell Mewelde Moore James Hardy Eddie Royal Deion Branch Chris Chambers Marcedes Lewis Vernon Davis Josh Brown Buffalo Bills Dick Jauron	QB NYG \$1000000 vs PHI * RB BUF \$750000 vs MIA * RB MIA \$750000 @ DEN * RB KAN \$750000 @ DEN * WR NOR \$750000 vs ATL * WR CAR \$750000 vs ATL * WR CAR \$750000 vs ATL * WR WAS \$750000 Ws ATL * WR DEN \$450000 vs CAN * LE PIT \$500000 vs CAN * LE PIT \$500000 vs WAS * LE ND \$200000 vs CIN * LE PIT \$500000 vs CIN * LE PIT \$500000 vs CIN * LE PIT \$750000 WS CIN * LE PIT \$750000 WS CIN * LE PIT \$750000 VS CIN * LE PIT \$750000 WS CIN * LE PIT \$750000 VS CIN * LE PIT \$	Bil M Marsi 5	Anning





Playoff Week 3

RealTime Fantasy

Shaun Hill	QB	SFO	\$1000000	vs WAS	*	31
Larry Johnson	RB	KAN	\$750000	@ CIN	*	3
Ronnie Brown	RB	MIA	\$750000	@ NYJ	*	8
Santana Moss	WR	WAS	\$750000	@ SFO	*	6
Steve Smith	WR	CAR	\$750000	@ NOR	*	18
Marques Colston	WR	NOR	\$750000	vs CAR	*	23
Eddie Royal	WR	DEN	\$750000	@ SDG	*	7
Marcedes Lewis	TE	JAC	\$400000	@ BAL	*	0
Matt Prater	K	DEN	\$450000	@ SDG	*	0
Baltimore Ravens	D/ST	BAL	\$500000	vs JAC	*	55
Tony Dungy	HC	IND	\$200000	vs TEN	*	12
Tom Brady	QB	NWE	\$1000000	@ BUF	I/R	0
Eli Manning	QB	NYG	\$1000000	@ MIN		7
Kellen Clemens	QB	NYJ	\$1000000	vs MIA		0
Mewelde Moore	RB	PIT	\$750000	vs CLE		3
Tatum Bell	RB	DEN	\$750000	@ SDG		24
Marshawn Lynch	RB	BUF	\$750000	vs NWE		0
Antonio Pittman	RB	STL	\$750000	@ ATL		1
Rashard Mendenhall	RB	PIT	\$750000	vs CLE	I/R	0
Chris Chambers	WR	SDG	\$750000	vs DEN		5
Deion Branch	WR	SEA	\$750000	@ ARI		21
James Hardy	WR	BUF	\$750000	vs NWE		0
Vernon Davis	TE	SFO	\$400000	vs WAS		1
Heath Miller	TE	PIT	\$500000	vs CLE		5
Josh Brown	K	STL	\$500000	@ ATL		9
Buffalo Bills	D/ST	BUF	\$500000	vs NWE		35
Dick Jauron	HC	BUF	\$650000	vs NWE		-6
			\$18600000			



Week 1					Week 3					
Brett Favre QB Fred Taylor RB Laurence Maroney RB Marvin Harrison WF Terrell Owens WF Laveranues Coles Santonio Holmes Dallas Clark TE Ryan Longwell K New York Giants D/S Norv Turner HC Jake Delhomme QB Matt Schaub QB Derek Anderson QB Derek Anderson RB Derrick Ward RB Derrick Ward RB Darius Walker RB Darius Walker RB Darius Walker RB Darius Walker RB Darius Manshall WF Mario Manningham WF Daniel Wilcox TE Justin Peelle TE Adam Vinatieri K Jacksonville Jaguars MKE	JAC NWE NIND NIND NIND NIND NIND NIND NIND NIN	\$1000000 @ MIA \$750000 @ TEN \$750000 vs KAN \$750000 vs CHI \$750000 @ MIA \$750000 vs HOU \$500000 vs CHI \$450000 @ SCHI \$450000 @ SCHI \$450000 ws CAR \$1000000 @ SDG \$1000000 @ PIT \$1000000 @ NYG \$750000 @ NYG \$750000 @ IND \$750000 @ IND \$750000 @ OAK \$750000 ws CAR \$1000000 WS CAR \$1000000 WS CAR \$1000000 WS DAL \$750000 WS DAL \$750000 WS WAS \$750000 WS WAS \$750000 WS CIN \$500000 vs CIN \$500000 vs CHI \$500000 WS HOU \$17600000 WS HOU	* * * * * * * * * * * * * * * * * * * *	26 2 7 4 14 0 1 0 8 30 -6 22 25 15 0 6 34 0 0 0 0 1 1 8 31 1 1 1 1 1 1 1 1 1 1 1 1 1 1 1	Brett Favre Fred Taylor Matt Forte Marvin Harrison Terrell Owens Santonio Holmes Brandon Marshall Justin Peelle Ryan Longwell New York Giants Norv Turner Jake Delhomme Matt Schaub Derek Anderson Shaun Alexander Derrick Ward Laurence Maroney Darius Walker Laveranues Coles Devin Hester Mario Manningham Daniel Wilcox Dallas Clark Adam Vinatieri Jacksonville Jaguars Mike Tomlin	QB RB RB WR WR WR TE KD/ST HC QB QB RB RB RB WR WR TE KD/ST HC	NYJ JAC CHI DAL PIT DEN ATLI NYG SDG CAR COLE WAS NYGE HOU NYJ CHIG BID INAC PIT	\$1000000 @ SDG \$750000 @ IND \$750000 vs TAM \$750000 @ SDB \$750000 @ SDB \$750000 @ PHI \$750000 vs KAN \$450000 vs CAR \$500000 vs CAR \$200000 vs NYJ \$1000000 @ MIN \$1000000 @ SDB \$750000 vs CIN \$750000 vs CIN \$750000 vs CIN \$750000 vs CIN \$750000 vs CIN \$750000 vs CIN \$750000 vs TAM \$750000 vs TAM \$750000 vs CIN \$750000 vs JAC \$500000 vs JAC \$500000 @ PHI \$17600000	* * * * * * * * * * * * * * * * * * * *	33 22 25 10 1 3 26 0 8 67 12 7 5 5 0 11 0 0 13 0 0 4 3 42 -6
Week 2					Week 4					
Brett Favre QB Matt Forte RB Laurence Maroney RB Brandon Marshall WF Santonio Holmes WF Terrell Owens WF Marvin Harrison JUstin Peelle TE Ryan Longwell K New York Giants D/S Norv Turner HC Derek Anderson QB Matt Schaub QB Jake Delhomme QB Darius Walker RB Derrick Ward RB Derrick Ward RB Shaun Alexander RB Fred Taylor RB Mario Manningham WF Laveranues Coles WF Dallas Clark TE Daniel Wilcox TE Adam Vinatieri K Jacksonville Jaguars Mike Tomlin	CHI NWE CHI NOW CHI NO	\$1000000 vs NWE \$750000 @ CAR \$750000 @ NYJ \$750000 vs SDG \$750000 @ CLE \$750000 @ MIN \$500000 @ TAM \$450000 ws IND \$500000 @ DEN \$200000 vs PIT \$1000000 vs PIT \$1000000 vs CHI \$750000 vs NOR \$750000 ws NOR \$750000 ws NUE \$750000 ws NUE \$750000 ws NUE \$750000 ws WWE \$500000 @ WIN \$500000 ws WWE \$500000 ws WWE \$500000 ws WWE \$500000 ws WWE \$500000 ws WIN \$500000 ws BUF \$200000 ws CLE \$17600000 ws BUF	* * * * * * * * * * * * * * * * * * * *	18 15 2 27 10 20 1 0 25 73 -6 6 0 0 5 0 6 0 0 7 0 0 3 4 4 1 1 0 0 0 0 0 0 0 0 0 0 0 0 0 0 0 0	Brett Favre Matt Forte Fred Taylor Brandon Marshall Santonio Holmes Laveranues Coles Terrell Owens Justin Peelle Ryan Longwell Jacksonville Jaguars Norv Turner Derek Anderson Matt Schaub Jake Delhomme Darius Walker Laurence Maroney Derrick Ward Shaun Alexander Mario Manningham Devin Hester Marvin Harrison Dallas Clark Daniel Wilcox Adam Vinatieri New York Giants Mike Tomlin	QB RB RB WR WR WR TE K D/ST HC QB QB RB RB RB WR TE TE K D/ST HC	SDG CLE HOU CAR HOU NWE NYG WAS NYG CHI IND IND BAL IND NYG PIT	\$1000000 vs ARI \$750000 vs PHI \$750000 @ KAN \$750000 @ KAN \$750000 ws BAL \$750000 ws ARI \$750000 ws ARI \$750000 @ CAR \$450000 @ CAR \$450000 @ CAK \$1000000 @ JAC \$1000000 @ JAC \$750000 & bye> \$500000 & cbye> \$5000000 & cbye> \$500000 & cbye> \$5000000 & cbye> \$50000000 & cbye> \$5000000 & cbye> \$5000000 & cbye> \$5000000 & cbye> \$5	* * * * * * * * * * * * * * * * * * * *	53 11 6 10 12 33 14 0 5 34 12 16 54 34 0 0 0 0 0 0 0 0 1 2



Jake Delhomme	Week 5					Week 7					
Mike Tomlin	Jake Delhomme Laurence Maroney Matt Forte Marvin Harrison Terrell Owens Santonio Holmes Brandon Marshall Dallas Clark Ryan Longwell New York Giants Norv Turner Brett Favre Matt Schaub Derek Anderson Fred Taylor Shaun Alexander Derrick Ward Darius Walker Laveranues Coles Devin Hester Mario Manningham Daniel Wilcox Justin Peelle Adam Vinatieri	RB NWI RB CHI WR IND WR DAL WR PIT WR DEN TE IND D/ST NYC HC SDC QB NYJ QB HOL QB JAC RB JAC RB WAS RB NYC RB HOL WR NYJ WR CHI WR NYC TE BAL K IND	E \$750000 @ SFO \$750000 @ DET \$750000 @ HOU \$750000 @ JAC \$750000 @ JAC \$750000 @ JAC \$750000 @ HOU \$1000000 & SEA \$200000 & SEA \$750000 & SPIT \$750000 & SEA \$7500000 & SEA \$7		4 24 3 12 6 6 2 8 20 37 -6 0 0 0 0 3 0 0 0 0 0 0 0 0 0 0 0 0 0 0	Matt Schaub Derrick Ward Matt Forte Marvin Harrison Terrell Owens Laveranues Coles Brandon Marshall Dallas Clark Ryan Longwell New York Giants Mike Tomlin Brett Favre Jake Delhomme Derek Anderson Fred Taylor Shaun Alexander Laurence Maroney Ladell Betts Santonio Holmes Devin Hester Mario Manningham Daniel Wilcox Justin Peelle Adam Vinatieri	RB RB WR WR WR TE K /ST HC QB BB RB RB WR FE K WR FE FE K	NYG CHI INDL NYJ DEN INDN NYG PIT NYJ CALE WAS NWE WAS CHI NYG BAL NYD BAL AID	\$750000 vs SFO \$750000 vs MIN \$750000 @ GNB \$750000 @ OAK \$750000 @ OAK \$750000 @ CHI \$500000 ws SFO \$200000 @ CIN \$1000000 @ OAK \$1000000 @ OAK \$1000000 ws NOR \$1000000 ws NOR \$1000000 vs NOR \$1000000 ws CLE \$750000 vs CLE \$750000 vs CLE \$750000 vs CLE \$750000 ws SFO \$500000 ws SFO \$500000 ws SFO \$500000 ws SFO \$500000 ws SFO \$500000 ws CLE	* * * * * * * *	6 20 1 3 5 7 8 12 59 12 7 25 16 0 0 0 0 8 2 0 0
Brett Favre			\$200000 @ JAC					SDG	\$200000 @ BUF		
Matt Forte RB CHI \$750000 @ ATL * 24 Derrick Ward RB NYG \$750000 @ PIT * 9 Fred Taylor RB JAC \$750000 @ DEN * -1 Fred Taylor RB JAC \$750000 vs NYG * 12 Laveranues Coles WR NYJ \$750000 vs NYG * 12 Laveranues Coles WR NYJ \$750000 vs CIL * 6 Laveranues Coles WR NYJ \$750000 vs KAN * 12 Laveranues Coles WR NYJ \$750000 & GR * 3 Terrell Owens WR DAL \$750000 vs KAN * 12 Laveranues Coles WR NYJ \$750000 & RAI * 3 Terrell Owens WR DAL \$750000 vs KAN * 12 Laveranues Coles WR DAL * * 3 * *	Week 6					Week 8					
\$17600000 Norv Turner HC SDG \$200000 @ NOR -6	Matt Forte			*		Matt Schaub	OB	HOU	\$1000000 vs CIN	*	



Week 9		Week 11
Matt Schaub Fred Taylor Matt Forte Terrell Owens Laveranues Coles Brandon Marshall Nate Washington Dallas Clark Adam Vinatieri New York Giants Mike Tomlin Brett Favre Jake Delhomme Derek Anderson Shaun Alexander Correll Buckhalter Derrick Ward Laurence Maroney Javon Walker Santonio Holmes Devin Hester Mario Manningham Daniel Wilcox Justin Peelle Ryan Longwell Jacksonville Jaguars Norv Turner	QB HOU \$1000000 @ MIN * 4 RB JAC \$750000 @ CIN * 2 RB CHI \$750000 @ NYG * 6 WR DAL \$750000 @ NYG * 6 WR NYJ \$750000 @ NYG * 4 WR DEN \$750000 WBIF * 4 WR PIT \$750000 WBIF * 4 WR PIT \$750000 @ WAS * 5 TE IND \$500000 vs NWE * 6 K IND \$500000 vs NWE * 12 D/ST NYG \$500000 vs NWE * 12 D/ST NYG \$500000 w NWE * 12 QB NYJ \$100000 @ WAS * 12 QB CAR \$1000000 w PDE> 0	Brett Favre
Week 10 Brett Favre Matt Forte Derrick Ward Nate Washington Brandon Marshall Santonio Holmes Laveranues Coles Dallas Clark Adam Vinatieri New York Giants Mike Tomlin Derek Anderson Matt Schaub Jake Delhomme Laurence Maroney Correll Buckhalter Shaun Alexander Fred Taylor Devin Hester Javon Walker Terrell Owens Justin Peelle Daniel Wilcox Ryan Longwell Jacksonville Jaguars Norv Turner	QB NYJ \$1000000 vs STL * 18 RB CHI \$750000 vs TEN * 22 RB NYG \$750000 @ PHI * 10 WR PIT \$750000 vs IND * 3 WR DEN \$750000 @ CLE * 14 WR PIT \$750000 vs IND * 2 WR NYJ \$750000 vs IND * 2 WR NYJ \$750000 vs IND * 1 TE IND \$500000 @ PIT * 8 K IND \$500000 @ PIT * 7 D/ST NYG \$500000 @ PIT * 18 HC PIT \$200000 vs IND * -6 QB CLE \$1000000 vs IND * -6 QB CLE \$1000000 vs DEN 0 QB HOU \$1000000 vs DEN 0 QB CAR \$1000000 vs BAL 0 QB CAR \$1000000 vs BUF 1/R 0 RB PHI \$750000 vs BUF 1/R 0 RB PHI \$750000 vs NYG RB WAS \$750000 vs NYG RB JAC \$750000 vs TEN 5 WR CHI \$750000 vs CAR 2 WR DAL \$750000 vs CAR 1 TE BAL \$500000 ws CAR 1 TE SDG \$200000 vs KAN 12	Brett Favre



Week 13					Playoff Week 1					
Brett Favre QB Fred Taylor RB Derrick Ward RB Matt Forte RB Laveranues Coles WR Brandon Marshall WR Dallas Clark TE Ryan Longwell K New York Giants D/ST Mike Tornlin HC Jake Delhomme QB Matt Schaub QB Derek Anderson QB Shaun Alexander RB Correll Buckhalter	JAC S NYG S CHI S DAL S NYJ S DEN S IND S	1000000 vs DEN \$750000 @ HOU \$750000 @ WAS \$750000 @ MIN \$750000 vs DEN \$750000 @ CLE \$450000 @ CLE \$450000 @ WAS \$200000 @ WWE \$1000000 @ GNB \$1000000 vs JAC \$1000000 vs NYG \$750000 vs ARI	* * * * * * * * * * * *	13 17 12 21 15 0 5 2 10 54 12 22 0 8 0 0	Brett Favre Fred Taylor Derrick Ward Matt Forte Terrell Owens Laveranues Coles Brandon Marshall Dallas Clark Ryan Longwell New York Giants Norv Turner Jake Delhomme Matt Schaub Derek Anderson Shaun Alexander Correll Buckhalter	QB RB RB WR WR TE K D/ST HC QB QB RB RB	NYJ JAC NYG CHI DAL NYJ DEN IND MIN NYG SDG CAR HOU CLE WAS PHI	\$1000000 vs BUF \$750000 vs GNB \$750000 vs NOR \$750000 vs NYG \$750000 vs BUF \$750000 @ CAR \$500000 @ ARI \$500000 @ ARI \$500000 @ KAN \$1000000 vs DEN \$1000000 vs DEN \$1000000 vs PHI \$750000 @ CIN \$750000 @ CIN \$750000 ws CLE	* * * * * * * * *	16 0 8 17 3 8 4 25 2 33 12 21 21 0 6
Laurence Maroney RB Javon Walker WR		\$750000 vs PIT \$750000 vs KAN	I/R	0	Laurence Maroney Javon Walker	RB WR	NWE OAK	\$750000 @ OAK \$750000 vs NWE	I/R	0 0
Santonio Holmes WR Devin Hester WR Nate Washington WR Daniel Wilcox TE Justin Peelle TE Adam Vinatieri K Jacksonville Jaguars Norv Turner HC	PIT \$ CHI \$ PIT \$ BAL \$ ATL \$ IND \$ JAC \$ SDG \$	\$750000		8 12 4 0 9 3 14 -6	Santonio Holmes Devin Hester Nate Washington Daniel Wilcox Justin Peelle Adam Vinatieri Jacksonville Jaguars Mike Tomlin	WR WR WR TE TE K D/ST HC	PIT CHI PIT BAL ATL IND JAC PIT	\$750000 @ BAL \$750000 ws NOR \$750000 ws NOR \$5500000 vs PIT \$500000 vs TAM \$500000 vs GNB \$200000 @ BAL \$17600000		5 4 7 0 0 7 50 12
Week 14					Playoff Week 2					
Brett Favre QB Matt Forte RB Derrick Ward RB Fred Taylor RB Brandon Marshall WR Laveranues Coles WR Terrell Owens WR Terrell Owens WR Tellas Clark TE Ryan Longwell K New York Giants D/ST Norv Turner HC Derek Anderson QB Matt Schaub QB Jake Delhomme QB Laurence Maroney RB Correll Buckhalter RB Shaun Alexander RB Nate Washington WR Devin Hester WR Santonio Holmes WR Javon Walker WR Justin Peelle TE Daniel Wilcox TE Adam Vinatieri K Jacksonville Jaguars Mike Tomlin HC	CHI STORM STATE OF THE PIT OAK ATLL BALL STATE OAK STATE	1000000 @ SFO 6750000 vs JAC 6750000 vs PHI 6750000 @ SFO 6750000 @ SFO 6750000 @ PIT 6500000 @ DET 6500000 @ DET 6500000 @ SPH 6200000 @ SPA 6750000 @ SPA 6750000 @ SAA 6750000 @ SAA 6750000 Ws DAL 67500000 @ SDG 67500000 ws DAL 67500000 @ SDG 67500000 ws DAL 67500000 @ SDG 67500000 ws DAL 675000000 ws DAL 675000000 ws DAL 675000000 ws DAL 675000000000000000000000000000000000000	* * * * * * * * * * * * * * * * * * *	19 13 4 7 21 0 9 5 11 57 12 0 66 12 0 0 5 8 8 0 0 5 31 12	Brett Favre Matt Forte Detrick Ward Fred Taylor Brandon Marshall Laveranues Coles Terrell Owens Dallas Clark Ryan Longwell New York Giants Norv Turner Derek Anderson Matt Schaub Jake Delhomme Laurence Maroney Correll Buckhalter Shaun Alexander Nate Washington Devin Hester Santonio Holmes Javon Walker Justin Peelle Daniel Wilcox Adam Vinatieri Jacksonville Jaguars Mike Tomlin	QB RBBRWR WTE OC BBBBRWR WEE T OC BBBBRWR WEE T OC	NYJ CHI GYC NYJ DEN NYJ DININ NYG SCLEU CARE PHI S PIT OATL BIND C JOTT	\$1000000 @ SEA \$7500000 vs GNB \$7500000 vs GNB \$7500000 ws BAL \$7500000 ws BAL \$5000000 ws ATL \$5000000 ws CAR \$2000000 @ TAM \$10000000 ws ATI \$7500000 ws ATI \$75000000 ws ATI \$7500000 ws ATI \$75000000 ws ATI \$750000000 ws ATI \$7500000000 ws ATI \$750000000 ws ATI \$75000000000000000000000000000000000000	* * * * * * * * * * * * * *	7 23 44 0 14 6 12 21 5 24 12 0 14 11 0 3 1 15 0 0 5 15 15 0 0 0 0 0 0 0 0 0 0 0



Duff's Beer Drinkerz

Playoff Week 3

Brett Favre	QB	NYJ	\$1000000	vs MIA	*	14
Fred Taylor	RB	JAC	\$750000	@ BAL	*	0
Derrick Ward	RB	NYG	\$750000	@ MIN	*	11
Matt Forte	RB	CHI	\$750000	@ HOU	*	9
Terrell Owens	WR	DAL	\$750000	@ PHI	*	15
Laveranues Coles	WR	NYJ	\$750000	vs MIA	*	14
Brandon Marshall	WR	DEN	\$750000	@ SDG	*	5
Dallas Clark	TE	IND	\$500000	vs TEN	*	5
Ryan Longwell	K	MIN	\$450000	vs NYG	*	12
New York Giants	D/ST	NYG	\$500000	@ MIN	*	28
Norv Turner	HC	SDG	\$200000	vs DEN	*	12
Jake Delhomme	QB	CAR	\$1000000	@ NOR		22
Matt Schaub	QB	HOU	\$1000000	vs CHI		46
Derek Anderson	QB	CLE	\$1000000	@ PIT		0
Shaun Alexander	RB	WAS	\$750000	@ SFO		0
Correll Buckhalter	RB	PHI	\$750000	vs DAL		19
Laurence Maroney	RB	NWE	\$750000	@ BUF	I/R	0
Javon Walker	WR	OAK	\$750000	@ TAM		0
Santonio Holmes	WR	PIT	\$750000	vs CLE		3
Devin Hester	WR	CHI	\$750000	@ HOU		8
Nate Washington	WR	PIT	\$750000	vs CLE		1
Daniel Wilcox	TE	BAL	\$500000	vs JAC		0
Justin Peelle	TE	ATL	\$500000	vs STL		0
Adam Vinatieri	K	IND	\$500000	vs TEN		12
Jacksonville Jaguars	D/ST	JAC	\$500000	@ BAL		45
Mike Tomlin	HC	PIT	\$200000	vs CLE		12
			\$17600000			



				5	144 1 0					
Week 1					Week 3					
Tom Brady	QB NWE	\$1000000 vs KAN	*	7	Jon Kitna	QB	DET	\$1000000 @ SFO	*	15
Marion Barber	RB DAL	\$750000 @ CLE	*	33	Marion Barber	RB	DAL	\$750000 @ GNB	*	32
Adrian Peterson	RB MIN	\$750000 @ GNB	*	29	Adrian Peterson	RB	MIN	\$750000 vs CAR	*	10
Torry Holt	WR STL	\$750000 @ PHI	*	0	Fred Jackson	RB	BUF	\$750000 vs OAK	*	3
Arnaz Battle	WR SFO	\$750000 vs ARI	*	1	Torry Holt	WR	STL	\$750000 @ SEA	*	3
Jerricho Cotchery	WR NYJ	\$750000 V374K1	*	14	Jerricho Cotchery	WR	NYJ	\$750000 @ SDG	*	7
D.J. Hackett	WR CAR	\$750000 @ NIIA \$750000 @ SDG	*	1	James Jones	WR	GNB	\$750000 @ 3DG \$750000 vs DAL	*	0
Jeremy Shockey	TE NOR	\$500000 @ 3DG	*	5	Jeremy Shockey	TE	NOR	\$500000 VS DAL \$500000 @ DEN	*	7
Nick Folk	K DAL	\$450000 @ CLE	*	4	Nick Folk	K	DAL	\$450000 @ BLN	*	10
Seattle Seahawks	D/ST SEA	\$500000 @ CLL	*	26	Seattle Seahawks	D/ST	SEA	\$500000 @ GNB	*	48
Mike McCarthy	HC GNB	\$200000 & BOI \$200000 vs MIN	*	12	Mike Shanahan	HC	DEN	\$200000 vs NOR	*	12
J.T. O'Sullivan	QB SFO	\$1000000 vs ARI		4	Damon Huard	QB	KAN	\$1000000 @ ATL		0
Brodie Croyle	QB KAN	\$1000000 VS AKI \$1000000 @ NWE		6	Tom Brady	QB	NWE	\$1000000 @ ATE \$1000000 vs MIA	I/R	0
Carnell Williams	RB TAM	\$750000 @ NOR		0	J.T. O'Sullivan	QB QB	SFO	\$1000000 VS MIA \$1000000 VS DET	1/15	31
Chris Johnson	RB TEN	\$750000 @ NOR \$750000 vs JAC		21	Brodie Croyle	QB QB	KAN	\$1000000 VS DE1		0
Jamaal Charles	RB KAN	\$750000 VS JAC \$750000 @ NWE		3	Michael Pittman	RB	DEN	\$750000 @ ATL		11
		\$750000 @ NWE \$750000 @ BUF		0				\$750000 VS NOR \$750000 @ CHI	I/D	0
Deion Branch	WR SEA				Carnell Williams	RB	TAM		I/R	
James Jones	WR GNB	\$750000 vs MIN		0	DeShawn Wynn	RB	GNB	\$750000 vs DAL		0
Bo Scaife	TE TEN	\$500000 vs JAC		15	Jamaal Charles	RB	KAN	\$750000 @ ATL		6
Leonard Pope	TE ARI	\$400000 @ SFO		0	Arnaz Battle	WR	SFO	\$750000 vs DET		3
Jason Elam	K ATL	\$450000 vs DET		12	Greg Lewis	WR	PHI	\$750000 vs PIT		0
Indianapolis Colts	D/ST IND	\$500000 vs CHI		32	Deion Branch	WR	SEA	\$750000 vs STL		0
Mike Shanahan	HC DEN	\$200000 @ OAK		12	D.J. Hackett	WR	CAR	\$750000 @ MIN		3
		\$14950000			Bo Scaife	TE	TEN	\$500000 vs HOU		8
					Leonard Pope	TE	ARI	\$400000 @ WAS		0
Week 2					Jason Elam	K	ATL	\$450000 vs KAN		8
Jon Kitna	QB DET	\$1000000 vs GNB	*	20	Indianapolis Colts	D/ST	IND	\$500000 vs JAC		38
Adrian Peterson	RB MIN	\$750000 vs IND	*	28	Mike McCarthy	HC	GNB	\$200000 vs DAL		-6
Marion Barber	RB DAL	\$750000 vs PHI	*	30				\$19200000		
James Jones	WR GNB	\$750000 V31111 \$750000 @ DET	*	8						
D.J. Hackett	WR CAR	\$750000 @ DE1	*	2	Week 4					
Jerricho Cotchery	WR NYJ	\$750000 vs NWE	*	2	J.T. O'Sullivan	QB	SFO	\$1000000 @ NOR	*	15
Torry Holt	WR STL	\$750000 VS NVC	*	13	Adrian Peterson	RB	MIN	\$750000 @ NOK \$750000 @ TEN	*	26
Jeremy Shockey	TE NOR	\$500000 VS N TG	*	-1	Marion Barber	RB	DAL	\$750000 @ 1LN \$750000 vs WAS	*	4
Nick Folk	K DAL	\$450000 W WAS	*	-1 21	Michael Pittman	RB	DEN	\$750000 VS WAS \$750000 @ KAN	*	7
Seattle Seahawks	D/ST SEA	\$500000 vs PHI \$500000 vs SFO	*	69	Chansi Stuckey	WR	NYJ	\$750000 @ KAN \$750000 vs ARI	*	1
Mike McCarthy	HC GNB	\$200000 VS SFO	*	12	Jerricho Cotchery	WR	NYJ	\$750000 VS ARI	*	18
Brodie Crovle	QB KAN	\$1000000 @ DE1		0	Ike Hilliard	WR	TAM	\$750000 VS ARI \$750000 VS GNB	*	2
J.T. O'Sullivan	QB SFO	\$1000000 VS OAK \$1000000 @ SEA		41	Bo Scaife	TE	TEN	\$500000 vs GNB	*	1
Tom Brady	QB NWE	\$1000000 @ SEA \$1000000 @ NYJ	I/R	0	Nick Folk	K	DAL	\$450000 vs WAS	*	7
	QB KAN		1/15	-2	New Orleans Saints	D/ST	NOR	\$500000 vs WAS	*	59
Damon Huard	RB KAN	\$1000000 vs OAK				HC	DEN	\$200000 VS SFO		
Jamaal Charles	RB GNB	\$750000 vs OAK \$750000 @ DET		1 0	Mike Shanahan		KAN			-6
DeShawn Wynn				0	Brodie Croyle	QB	NWE	\$1000000 vs DEN \$1000000 <bve></bve>	I/D	0 0
Carnell Williams	RB TAM	\$750000 vs ATL			Tom Brady	QB			I/R	
Deion Branch	WR SEA	\$750000 vs SFO		0	Damon Huard	QB	KAN	\$1000000 vs DEN		20
Arnaz Battle	WR SFO	\$750000 @ SEA		4	Jon Kitna	QB	DET	\$1000000 <bye></bye>		0
Leonard Pope	TE ARI	\$400000 vs MIA		1	Jamaal Charles	RB	KAN	\$750000 vs DEN		0
Bo Scaife	TE TEN	\$500000 @ CIN		0	Fred Jackson	RB	BUF	\$750000 @ STL	1/0	11
Jason Elam	K ATL	\$450000 @ TAM		9	Carnell Williams	RB	TAM	\$750000 vs GNB	I/R	0
Indianapolis Colts	D/ST IND	\$500000 @ MIN		39	Correll Buckhalter	RB	PHI	\$750000 @ CHI		21
Mike Shanahan	HC DEN	\$200000 vs SDG		12	James Jones	WR	GNB	\$750000 @ TAM		0
		\$16950000			D.J. Hackett	WR	CAR	\$750000 vs ATL		2
					Deion Branch	WR	SEA	\$750000 <bye></bye>		0
					Torry Holt	WR	STL	\$750000 vs BUF		6
					Leonard Pope	TE	ARI	\$400000 @ NYJ		0
					Jeremy Shockey	TE	NOR	\$500000 vs SFO		0
					Jason Elam	K	ATL	\$450000 @ CAR		11
					Indianapolis Colts	D/ST	IND	\$500000 <bye></bye>		0
					Seattle Seahawks	D/ST	SEA	\$500000 <bye></bye>	I/R	0
					Mike McCarthy	HC	GNB	\$200000 @ TAM		-6
								\$19700000		



Week 5				•	Week 7	
J.T. O'Sullivan	QB SFO	\$1000000 vs NWE	*	20	Ben Roethlisberger	QB PIT \$1000000 @ CIN * 30
Correll Buckhalter	RB PHI	\$750000 vs WAS	*	0	Michael Pittman	RB DEN \$750000 @ NWE * 12
Marion Barber	RB DAL	\$750000 vs CIN	*	12	Marion Barber	RB DAL \$750000 @ STL * 26
Adrian Peterson	RB MIN	\$750000 @ NOR	*	7	Adrian Peterson	RB MIN \$750000 @ CHI * 43
Ike Hilliard	WR TAM	\$750000 @ DEN	*	8	Torry Holt	WR STL \$750000 vs DAL * 5
Deion Branch	WR SEA	\$750000 @ NYG	*	3	Jerricho Cotchery	WR NYJ \$750000 @ OAK * 0
Lance Moore	WR NOR	\$750000 vs MIN	*	3	Rashied Davis	WR CHI \$750000 vs MIN * 8
Bo Scaife	TE TEN	\$500000 @ BAL	*	7	Bo Scaife	TE TEN \$500000 @ KAN * 4
Nick Folk	K DAL	\$450000 vs CIN	*	7	Nick Folk	K DAL \$450000 @ STL * 1
Seattle Seahawks	D/ST SEA	\$500000 @ NYG	*	25	Seattle Seahawks	D/ST SEA \$500000 @ TAM * 45
Mike McCarthy	HC GNB	\$200000 vs ATL	*	-6	Mike Shanahan	HC DEN \$200000 @ NWE * -6
Jon Kitna	QB DET	\$1000000 vs CHI		2	Jon Kitna	QB DET \$1000000 @ HOU 0
Damon Huard	QB KAN	\$1000000 @ CAR		-3	J.T. O'Sullivan	QB SFO \$1000000 @ NYG 15
Tom Brady	QB NWE	\$1000000 @ SFO	I/R	0	Brodie Croyle	QB KAN \$1000000 vs TEN 17
Brodie Croyle	QB KAN	\$1000000 @ CAR	1/13	Ö	Correll Buckhalter	RB PHI \$750000 objects 17
Michael Pittman	RB DEN	\$750000 vs TAM		6	Carnell Williams	RB TAM \$750000 vs SEA I/R 0
Carnell Williams	RB TAM	\$750000 V3 17W \$750000 @ DEN	I/R	0	Fred Jackson	RB BUF \$750000 vs SDG 6
Fred Jackson	RB BUF	\$750000 @ DEN \$750000 @ ARI	1/13	4	Jamaal Charles	RB KAN \$750000 vs TEN 3
Jamaal Charles	RB KAN	\$750000 @ AKI		3	Ike Hilliard	WR TAM \$750000 vs SEA -3
Torry Holt	WR STL	\$750000 @ CAR \$750000 <bye></bye>		0	James Jones	WR GNB \$750000 vs IND 0
Jerricho Cotchery	WR NYJ	\$750000 <bye></bye>		0	Chansi Stuckey	WR NYJ \$750000 @ OAK 4
James Jones	WR GNB	\$750000 <bye></bye>		0	Lance Moore	WR NOR \$750000 @ CAR 1
Chansi Stuckey	WR NYJ	\$750000 VS ATE \$750000 <bye></bye>		0	Jeremy Shockey	TE NOR \$500000 @ CAR 2
Jeremy Shockey	TE NOR	\$50000 <bye></bye>		0	Leonard Pope	TE ARI \$400000 @ CAR 2 TE ARI \$400000
Leonard Pope	TE ARI	\$400000 vs NIIN		0	Jason Elam	K ATL \$450000 bye> 0
Jason Elam	K ATL	\$450000 VS BUP \$450000 @ GNB		11	Indianapolis Colts	D/ST IND \$500000 @ GNB 27
Indianapolis Colts	D/ST IND	\$500000 @ GNB		66	Mike McCarthy	HC GNB \$200000 vs IND 12
Mike Shanahan	HC DEN	\$200000 @ 1100 \$200000 vs TAM		12	wike wiccartily	\$18200000
Wike Shahahah	TIC DEN	\$19200000 VS TAIN		12		\$10200000
		\$19200000			14/ 1 6	
					Week 8	
Week 6						OB PIT \$1000000 vs NYG * 8
	OB SEO	\$1000000 vs PHI	*	7	Ben Roethlisberger	QB PIT \$1000000 vs NYG * 8 RB KAN \$750000 @ NY.I * 5
J.T. O'Sullivan	QB SFO	\$1000000 vs PHI \$750000 vs DET	*	7 15	Ben Roethlisberger Jamaal Charles	RB KAN \$750000 @ NYJ * 5
J.T. O'Sullivan Adrian Peterson	RB MIN	\$750000 vs DET	* *	15	Ben Roethlisberger Jamaal Charles Kolby Smith	RB KAN \$750000 @ NYJ * 5 RB KAN \$750000 @ NYJ * 4
J.T. O'Sullivan Adrian Peterson Marion Barber	RB MIN RB DAL	\$750000 vs DET \$750000 @ ARI	* * *	15 30	Ben Roethlisberger Jamaal Charles Kolby Smith Marion Barber	RB KAN \$750000 @ NYJ * 5 RB KAN \$750000 @ NYJ * 4 RB DAL \$750000 vs TAM * 14
J.T. O'Sullivan Adrian Peterson Marion Barber Correll Buckhalter	RB MIN RB DAL RB PHI	\$750000 vs DET \$750000 @ ARI \$750000 @ SFO	*	15 30 30	Ben Roethlisberger Jamaal Charles Kolby Smith Marion Barber Chansi Stuckey	RB KAN \$750000 @ NYJ * 5 RB KAN \$750000 @ NYJ * 4 RB DAL \$750000 vs TAM * 14 WR NYJ \$750000 vs KAN * 4
J.T. O'Sullivan Adrian Peterson Marion Barber Correll Buckhalter Lance Moore	RB MIN RB DAL RB PHI WR NOR	\$750000 vs DET \$750000 @ ARI \$750000 @ SFO \$750000 vs OAK	*	15 30 30 9	Ben Roethlisberger Jamaal Charles Kolby Smith Marion Barber Chansi Stuckey Jerricho Cotchery	RB KAN \$750000 @ NYJ * 5 RB KAN \$750000 @ NYJ * 4 RB DAL \$750000 vs TAM * 14 WR NYJ \$750000 vs KAN * 4 WR NYJ \$750000 vs KAN * 15
J.T. O'Sullivan Adrian Peterson Marion Barber Correll Buckhalter Lance Moore Chansi Stuckey	RB MIN RB DAL RB PHI WR NOR WR NYJ	\$750000 vs DET \$750000 @ ARI \$750000 @ SFO \$750000 vs OAK \$750000 vs CIN	* *	15 30 30 9 0	Ben Roethlisberger Jamaal Charles Kolby Smith Marion Barber Chansi Stuckey Jerricho Cotchery Torry Holt	RB KAN \$750000 @ NYJ * 5 RB KAN \$750000 @ NYJ * 4 RB DAL \$750000 vs TAM * 14 WR NYJ \$750000 vs KAN * 4 WR NYJ \$750000 vs KAN * 15 WR STL \$750000 @ NWE * 2
J.T. O'Sullivan Adrian Peterson Marion Barber Correll Buckhalter Lance Moore Chansi Stuckey Jerricho Cotchery	RB MIN RB DAL RB PHI WR NOR WR NYJ WR NYJ	\$750000 vs DET \$750000 @ ARI \$750000 @ SFO \$750000 vs OAK \$750000 vs CIN \$750000 vs CIN	* * *	15 30 30 9 0	Ben Roethlisberger Jamaal Charles Kolby Smith Marion Barber Chansi Stuckey Jerricho Cotchery Torry Holt Jeremy Shockey	RB KAN \$750000 @ NYJ * 5 RB KAN \$750000 @ NYJ * 4 RB DAL \$750000 vs TAM * 14 WR NYJ \$750000 vs KAN * 4 WR NYJ \$750000 vs KAN * 15 WR STL \$750000 @ NWE * 2 TE NOR \$500000 vs SDG * 0
J.T. O'Sullivan Adrian Peterson Marion Barber Correll Buckhalter Lance Moore Chansi Stuckey Jerricho Cotchery Leonard Pope	RB MIN RB DAL RB PHI WR NOR WR NYJ WR NYJ TE ARI	\$750000 vs DET \$750000 @ ARI \$750000 @ SFO \$750000 vs OAK \$750000 vs CIN \$750000 vs CIN \$400000 vs DAL	* * *	15 30 30 9 0 8	Ben Roethlisberger Jamaal Charles Kolby Smith Marion Barber Chansi Stuckey Jerricho Cotchery Torry Holt Jeremy Shockey Jason Elam	RB KAN \$750000 @ NYJ * 5 RB KAN \$750000 @ NYJ * 4 RB DAL \$750000 vs TAM * 14 WR NYJ \$750000 vs KAN * 4 WR NYJ \$750000 vs KAN * 15 WR STL \$750000 @ NWE * 2 TE NOR \$500000 vs SDG * 0 K ATL \$450000 @ PHI * 2
J.T. O'Sullivan Adrian Peterson Marion Barber Correll Buckhalter Lance Moore Chansi Stuckey Jerricho Cotchery Leonard Pope Nick Folk	RB MIN RB DAL RB PHI WR NOR WR NYJ WR NYJ TE ARI K DAL	\$750000 vs DET \$750000 @ ARI \$750000 @ SFO \$750000 vs OAK \$750000 vs CIN \$750000 vs CIN \$400000 vs DAL \$450000 @ ARI	* * * * * *	15 30 30 9 0 8 1	Ben Roethlisberger Jamaal Charles Kolby Smith Marion Barber Chansi Stuckey Jerricho Cotchery Torry Holt Jeremy Shockey Jason Elam Seattle Seahawks	RB KAN \$750000 @ NYJ * 5 RB KAN \$750000 @ NYJ * 4 RB DAL \$750000 WAN * 14 WR NYJ \$750000 VS KAN * 4 WR NYJ \$750000 VS KAN * 15 WR STL \$750000 @ NWE * 2 TE NOR \$500000 VS SDG * 0 K ATL \$450000 @ PHI * 2 D/ST SEA \$500000 @ SFO * 78
J.T. O'Sullivan Adrian Peterson Marion Barber Correll Buckhalter Lance Moore Chansi Stuckey Jerricho Cotchery Leonard Pope Nick Folk Indianapolis Colts	RB MIN RB DAL RB PHI WR NOR WR NYJ WR NYJ TE ARI K DAL D/ST IND	\$750000 vs DET \$750000 @ ARI \$750000 @ SFO \$750000 vs OAK \$750000 vs CIN \$750000 vs CIN \$450000 @ ARI \$500000 vs BAL	* * * * * * *	15 30 30 9 0 8 1 11 82	Ben Roethlisberger Jamaal Charles Kolby Smith Marion Barber Chansi Stuckey Jerricho Cotchery Torry Holt Jeremy Shockey Jason Elam Seattle Seahawks Jack Del Rio	RB KAN \$750000 @ NYJ * 5 RB KAN \$750000 @ NYJ * 4 RB DAL \$750000 vs TAM * 14 WR NYJ \$750000 vs KAN * 4 WR NYJ \$750000 vs KAN * 15 WR STL \$750000 @ NWE * 2 TE NOR \$500000 vs SDG * 0 K ATL \$450000 @ PHI * 2 D/ST SEA \$500000 @ SFO * 78 HC JAC \$650000 vs CLE * -6
J.T. O'Sullivan Adrian Peterson Marion Barber Correll Buckhalter Lance Moore Chansi Stuckey Jerricho Cotchery Leonard Pope Nick Folk Indianapolis Colts Mike McCarthy	RB MIN RB DAL RB PHI WR NOI WR NYJ WR NYJ TE ARI K ARI D/ST IND HC GNB	\$750000 vs DET \$750000 @ ARI \$750000 @ SFO \$750000 vs OAK \$750000 vs CIN \$400000 vs DAL \$450000 @ ARI \$500000 ws BAL \$200000 @ SEA	* * * * * * * *	15 30 30 9 0 8 1 11 82 12	Ben Roethlisberger Jamaal Charles Kolby Smith Marion Barber Chansi Stuckey Jerricho Cotchery Torry Holt Jeremy Shockey Jason Elam Seattle Seahawks Jack Del Rio Brodie Croyle	RB KAN \$750000 @ NYJ * 5 RB KAN \$750000 @ NYJ * 4 RB DAL \$750000 vs TAM * 14 WR NYJ \$750000 vs KAN * 4 WR NYJ \$750000 vs KAN * 15 WR STL \$750000 @ NWE * 2 TE NOR \$500000 vs SDG * 0 K ATL \$450000 @ PHI 2 D/ST SEA \$500000 ws SFO * 78 HC JAC \$650000 vs CLE * -6 QB KAN \$1000000 @ NYJ 0
J.T. O'Sullivan Adrian Peterson Marion Barber Correll Buckhalter Lance Moore Chansi Stuckey Jerricho Cotchery Leonard Pope Nick Folk Indianapolis Colts Mike McCarthy Brodie Croyle	RB MIN RB DAL RB PHI WR NY WR NYJ TE ARI K DAL D/ST IND HC GNB QB KAN	\$750000 vs DET \$750000 @ ARI \$750000 @ SFO \$750000 vs OAK \$750000 vs CIN \$400000 vs DAL \$450000 @ ARI \$500000 vs BAL \$200000 @ SEA \$1000000 \$950000 vs bye>	* * * * * * * *	15 30 30 9 0 8 1 11 82 12	Ben Roethlisberger Jamaal Charles Kolby Smith Marion Barber Chansi Stuckey Jerricho Cotchery Torry Holt Jeremy Shockey Jason Elam Seattle Seahawks Jack Del Rio Brodie Croyle J.T. O'Sullivan	RB KAN \$750000 @ NYJ * 5 RB KAN \$750000 @ NYJ * 4 RB DAL \$750000 vs TAM * 14 WR NYJ \$750000 vs KAN * 4 WR NYJ \$750000 vs KAN * 15 WR STL \$750000 @ NWE * 2 TE NOR \$500000 vs SDG * 0 K ATL \$450000 @ PHI * 2 D/ST SEA \$500000 vs CLE * -6 QB KAN \$1000000 @ NYJ 0 QB SFO \$1000000 vs SEA 4
J.T. O'Sullivan Adrian Peterson Marion Barber Correll Buckhalter Lance Moore Chansi Stuckey Jerricho Cotchery Leonard Pope Nick Folk Indianapolis Colts Mike McCarthy Brodie Croyle Tom Brady	RB MIN RB DAL RB PHI WR NYJ WR NYJ TE ARI K DAL D/ST IND HC GNB QB KAN QB NWE	\$750000 vs DET \$750000 @ ARI \$750000 @ SFO \$750000 vs OAK \$750000 vs CIN \$750000 vs CIN \$400000 vs DAL \$450000 @ ARI \$500000 ws BAL \$200000 @ SEA \$1000000 ws DG	* * * * * * * *	15 30 30 9 0 8 1 11 82 12 0	Ben Roethlisberger Jamaal Charles Kolby Smith Marion Barber Chansi Stuckey Jerricho Cotchery Torry Holt Jeremy Shockey Jason Elam Seattle Seahawks Jack Del Rio Brodie Croyle J.T. O'Sullivan Jon Kitna	RB KAN \$750000 @ NYJ * 5 RB KAN \$750000 @ NYJ * 4 RB DAL \$750000 VS TAM * 14 WR NYJ \$750000 VS KAN * 4 WR NYJ \$750000 VS KAN * 15 WR STL \$750000 @ NWE * 2 TE NOR \$500000 WS DG * 0 K ATL \$450000 @ PHI * 2 D/ST SEA \$500000 @ SFO * 78 HC JAC \$650000 VS CLE * -6 QB KAN \$1000000 WYJ 0 QB DET \$1000000 VS WAS 0
J.T. O'Sullivan Adrian Peterson Marion Barber Correll Buckhalter Lance Moore Chansi Stuckey Jerricho Cotchery Leonard Pope Nick Folk Indianapolis Colts Mike McCarthy Brodie Croyle Tom Brady Damon Huard	RB MIN RB DAL RB PHI WR NOR WR NYJ TE ARI K DAL D/ST IND HC GNB QB KAN QB KAN	\$750000 vs DET \$750000 @ ARI \$750000 @ SFO \$750000 vs OAK \$750000 vs CIN \$750000 vs CIN \$450000 vs DAL \$450000 @ SEA \$200000 @ SEA \$1000000 @ SDG \$1000000 <	* * * * * * * *	15 30 30 9 0 8 1 11 82 12 0	Ben Roethlisberger Jamaal Charles Kolby Smith Marion Barber Chansi Stuckey Jerricho Cotchery Torry Holt Jeremy Shockey Jason Elam Seattle Seahawks Jack Del Rio Brodie Croyle J.T. O'Sullivan Jon Kitna Adrian Peterson	RB KAN \$750000 @ NYJ * 5 RB KAN \$750000 @ NYJ * 4 RB DAL \$750000 vs TAM * 14 WR NYJ \$750000 vs KAN * 4 WR NYJ \$750000 vs KAN * 15 WR STL \$750000 @ NWE * 2 TE NOR \$500000 vs SDG * 0 K ATL \$450000 @ PHI * 2 D/ST SEA \$500000 @ SFO * 78 HC JAC \$650000 vs CLE * -6 QB KAN \$1000000 vs SEA 4 QB SFO \$1000000 vs WAS 0 RB MIN \$750000
J.T. O'Sullivan Adrian Peterson Marion Barber Correll Buckhalter Lance Moore Chansi Stuckey Jerricho Cotchery Leonard Pope Nick Folk Indianapolis Colts Mike McCarthy Brodie Croyle Tom Brady Damon Huard Jon Kitna	RB MIN RB DAL RB PHOR WR NYJ WR NYJ TE ARI K DAL D/ST IND HC GNB QB KAN QB NWE QB KAN QB DET	\$750000 vs DET \$750000 @ ARI \$750000 @ SFO \$750000 vs OAK \$750000 vs CIN \$750000 vs DAL \$450000 @ ARI \$500000 vs BAL \$200000 @ SEA \$1000000 \$1000000 \$1000000 \$1000000 @ MIN	* * * * * * * *	15 30 30 9 0 8 1 11 82 12 0 0	Ben Roethlisberger Jamaal Charles Kolby Smith Marion Barber Chansi Stuckey Jerricho Cotchery Torry Holt Jeremy Shockey Jason Elam Seattle Seahawks Jack Del Rio Brodie Croyle J.T. O'Sullivan Jon Kitna Adrian Peterson Carnell Williams	RB KAN \$750000 @ NYJ * 5 RB KAN \$750000 @ NYJ * 4 RB DAL \$750000 vs TAM * 14 WR NYJ \$750000 vs KAN * 4 WR NYJ \$750000 vs KAN * 15 WR STL \$750000 @ NWE * 2 TE NOR \$500000 vs SDG * 0 K ATL \$450000 @ PHI * 2 D/ST SEA \$500000 @ SFO * 78 HC JAC \$650000 vs CLE * -6 QB KAN \$1000000 ws SEA 4 QB SFO \$1000000 vs WAS 0 RB MIN \$750000 @ DAL I/R
J.T. O'Sullivan Adrian Peterson Marion Barber Correll Buckhalter Lance Moore Chansi Stuckey Jerricho Cotchery Leonard Pope Nick Folk Indianapolis Colts Mike McCarthy Brodie Croyle Tom Brady Damon Huard Jon Kitna Jamaal Charles	RB MIN RB DAL RB PHI WR NYJ WR NYJ TE ARI K D/ST IND HC GNB QB KAN QB NWE QB KAN QB DET RB KAN	\$750000 vs DET \$750000 @ ARI \$750000 @ SFO \$750000 vs OAK \$750000 vs CIN \$400000 vs DAL \$450000 @ ARI \$500000 vs BAL \$200000 @ SEA \$1000000 @ SDG \$1000000 @ SDG \$1000000 @ MIN \$750000 <bye></bye>	* * * * * * * *	15 30 30 9 0 8 1 11 82 12 0 0 0	Ben Roethlisberger Jamaal Charles Kolby Smith Marion Barber Chansi Stuckey Jerricho Cotchery Torry Holt Jeremy Shockey Jason Elam Seattle Seahawks Jack Del Rio Brodie Croyle J.T. O'Sullivan Jon Kitna Adrian Peterson Carnell Williams Maurice Morris	RB KAN \$750000 @ NYJ * 5 RB KAN \$750000 @ NYJ * 4 RB DAL \$750000 vs TAM * 14 WR NYJ \$750000 vs KAN * 4 WR NYJ \$750000 vs KAN * 15 WR STL \$750000 @ NWE * 2 TE NOR \$500000 vs SDG * 0 K ATL \$450000 @ PHI * 2 D/ST SEA \$500000 ws SFO * 78 HC JAC \$650000 vs CLE * -6 QB KAN \$1000000 ws SEA 4 QB SFO \$1000000 vs WAS 0 RB MIN \$750000 @ DAL I/R 0 RB SEA \$750000 @ SFO 3
J.T. O'Sullivan Adrian Peterson Marion Barber Correll Buckhalter Lance Moore Chansi Stuckey Jerricho Cotchery Leonard Pope Nick Folk Indianapolis Colts Mike McCarthy Brodie Croyle Tom Brady Damon Huard Jon Kitna Jamaal Charles Fred Jackson	RB MIN RB DAL RB PHI WR NYJ WR NYJ TE ARI K DAL D/ST IND HC GNB QB KAN QB NWE QB KAN QB DET RB KAN RB BUF	\$750000 vs DET \$750000 @ ARI \$750000 @ SFO \$750000 vs OAK \$750000 vs CIN \$400000 vs DAL \$450000 @ ARI \$500000 vs BAL \$200000 @ SEA \$1000000 @ SDG \$1000000 @ SDG \$1000000 @ SDG \$1000000 dbye> \$1000000 dbye> \$750000 vs bye>	* * * * * * * * * * * * * * * * *	15 30 30 9 0 8 1 11 82 12 0 0 0	Ben Roethlisberger Jamaal Charles Kolby Smith Marion Barber Chansi Stuckey Jerricho Cotchery Torry Holt Jeremy Shockey Jason Elam Seattle Seahawks Jack Del Rio Brodie Croyle J.T. O'Sullivan Jon Kitna Adrian Peterson Carnell Williams Maurice Morris Michael Pittman	RB KAN \$750000 @ NYJ * 5 RB KAN \$750000 @ NYJ * 4 RB DAL \$750000 VS TAM * 14 WR NYJ \$750000 VS KAN * 4 WR NYJ \$750000 VS KAN * 15 WR STL \$750000 @ NWE * 2 TE NOR \$500000 @ NWE * 2 TE NOR \$500000 @ PHI * 2 D/ST SEA \$500000 @ SFO * 78 HC JAC \$650000 VS CLE * -6 QB KAN \$1000000 VS VAS 0 QB DET \$1000000 VS WAS 0 QB DET \$1000000 VS VAS 0 RB MIN \$750000 © DAL I/R 0 RB <t< td=""></t<>
J.T. O'Sullivan Adrian Peterson Marion Barber Correll Buckhalter Lance Moore Chansi Stuckey Jerricho Cotchery Leonard Pope Nick Folk Indianapolis Colts Mike McCarthy Brodie Croyle Tom Brady Damon Huard Jon Kitna Jamaal Charles Fred Jackson Carnell Williams	RB MIN RB DAL RB NOR WR NYJ WR NYJ TE ADL D/ST IND HC GNB QB KAN QB KAN QB KAN QB DET RB KAN RB BUF RB TAM	\$750000 vs DET \$750000 @ ARI \$750000 @ SFO \$750000 vs OAK \$750000 vs CIN \$750000 vs CIN \$450000 @ SEA \$200000 @ SEA \$1000000 @ SPG \$1000000 @ SPG \$1000000 @ MIN \$750000 & bye> \$750000 vs CAR	* * * * * * * *	15 30 30 9 0 8 1 11 82 12 0 0 0 0	Ben Roethlisberger Jamaal Charles Kolby Smith Marion Barber Chansi Stuckey Jerricho Cotchery Torry Holt Jeremy Shockey Jason Elam Seattle Seahawks Jack Del Rio Brodie Croyle J.T. O'Sullivan Jon Kitna Adrian Peterson Carnell Williams Maurice Morris Michael Pittman Lance Moore	RB KAN \$750000 @ NYJ * 5 RB KAN \$750000 @ NYJ * 4 RB DAL \$750000 WAN * 14 WR NYJ \$750000 VS KAN * 4 WR NYJ \$750000 VS KAN * 15 WR STL \$750000 @ NWE * 2 TE NOR \$500000 @ NWE * 2 TE NOR \$500000 @ SFO * 0 K ATL \$4500000 @ SFO * 78 HC JAC \$650000 WS CLE * -6 QB KAN \$1000000 WS SEA 4 QB SFO \$1000000 VS WAS 0 RB MIN \$750000 WSPO 0 RB TAM \$750000 SFO 3 RB DEN \$750000<
J.T. O'Sullivan Adrian Peterson Marion Barber Correll Buckhalter Lance Moore Chansi Stuckey Jerricho Cotchery Leonard Pope Nick Folk Indianapolis Colts Mike McCarthy Brodie Croyle Tom Brady Damon Huard Jon Kitna Jamaal Charles Fred Jackson Carnell Williams Michael Pittman	RB MIN RB DAL RB NOR WR NYJ WR NYJ TE ARI K DAL D/ST IND HC GNB QB KAN QB KAN QB DET RB KAN RB BUF RB TAM RB DEN	\$750000 vs DET \$750000 @ ARI \$750000 @ SFO \$750000 vs OAK \$750000 vs CIN \$750000 vs DAL \$450000 @ ARI \$500000 vs BAL \$200000 @ SEA \$1000000 dbye> \$1000000 dbye> \$1000000 @ MIN \$750000 dbye> \$750000 vs CAR \$750000 vs JAC	* * * * * * * * * * * * * * * * *	15 30 30 9 0 8 1 11 82 12 0 0 0 0 0	Ben Roethlisberger Jamaal Charles Kolby Smith Marion Barber Chansi Stuckey Jerricho Cotchery Torry Holt Jeremy Shockey Jason Elam Seattle Seahawks Jack Del Rio Brodie Croyle J.T. O'Sullivan Jon Kitna Adrian Peterson Carnell Williams Maurice Morris Michael Pittman Lance Moore James Jones	RB KAN \$750000 @ NYJ * 5 RB KAN \$750000 @ NYJ * 4 RB DAL \$750000 vs TAM * 14 WR NYJ \$750000 vs KAN * 4 WR NYJ \$750000 vs KAN * 15 WR STL \$750000 @ NWE * 2 TE NOR \$500000 vs SDG * 0 K ATL \$450000 @ PHI * 2 D/ST SEA \$500000 @ SFO * 78 HC JAC \$650000 vs CLE * -6 QB KAN \$1000000 vs SEA 4 QB SFO \$1000000 vs WAS 0 RB MIN \$750000 * ye> 0 RB TAM \$750000 © DAL I/R 0 RB<
J.T. O'Sullivan Adrian Peterson Marion Barber Correll Buckhalter Lance Moore Chansi Stuckey Jerricho Cotchery Leonard Pope Nick Folk Indianapolis Colts Mike McCarthy Brodie Croyle Tom Brady Damon Huard Jon Kitna Jamaal Charles Fred Jackson Carnell Williams Michael Pittman James Jones	RB MIN RB DAL RB PHOR WR NYJ WR NYJ TE ARI K D/ST IND HC GNB QB KAN QB NWE QB KAN QB DET RB KAN RB BUF RB TAM RB GNB	\$750000 vs DET \$750000 @ ARI \$750000 @ SFO \$750000 vs OAK \$750000 vs CIN \$750000 vs DAL \$450000 @ ARI \$500000 ws BAL \$200000 @ SEA \$1000000 & SPO \$1000000 & SPO \$1000000 @ MIN \$750000 vs CAR \$750000 vs CAR \$750000 vs CAR	* * * * * * * * * * * * * * * * *	15 30 30 9 0 8 1 11 82 12 0 0 0 0 0 0 0	Ben Roethlisberger Jamaal Charles Kolby Smith Marion Barber Chansi Stuckey Jerricho Cotchery Torry Holt Jeremy Shockey Jason Elam Seattle Seahawks Jack Del Rio Brodie Croyle J.T. O'Sullivan Jon Kitna Adrian Peterson Carnell Williams Maurice Morris Michael Pittman Lance Moore James Jones Rashied Davis	RB KAN \$750000 @ NYJ * 5 RB KAN \$750000 @ NYJ * 4 RB DAL \$750000 vs TAM * 14 WR NYJ \$750000 vs KAN * 4 WR NYJ \$750000 vs KAN * 15 WR STL \$750000 @ NWE * 2 TE NOR \$500000 vs SDG * 0 K ATL \$450000 @ PHI * 2 D/ST SEA \$500000 @ SFO * 78 HC JAC \$650000 vs CLE * -6 QB KAN \$1000000 ws WAS 0 N QB SFO \$1000000 vs WAS 0 QB BEN \$1000000 vs WAS 0 QB BEN \$750000 bye> 0 QB B
J.T. O'Sullivan Adrian Peterson Marion Barber Correll Buckhalter Lance Moore Chansi Stuckey Jerricho Cotchery Leonard Pope Nick Folk Indianapolis Colts Mike McCarthy Brodie Croyle Tom Brady Damon Huard Jon Kitna Jamaal Charles Fred Jackson Carnell Williams Michael Pittman James Jones Deion Branch	RB MIN RB DAL RB PHI WR NYJ WR NYJ TE ARI K D/ST IND HC GNB QB KAN QB NWE QB KAN QB DET RB KAN RB BUF RB TAM RB DEN WR SEA	\$750000 vs DET \$750000 @ ARI \$750000 @ SFO \$750000 vs OAK \$750000 vs CIN \$400000 vs DAL \$450000 @ ARI \$500000 vs BAL \$200000 @ SEA \$1000000 @ SDG \$1000000 @ SDG \$1000000 @ Ws P> \$1000000 @ Ws P> \$1000000 @ Ws CAR \$750000 vs CAR \$750000 vs JAC \$750000 @ SEA \$750000 vs JAC	* * * * * * * * * * * * * * * * *	15 30 30 9 0 8 1 11 82 12 0 0 0 0 0 0 0	Ben Roethlisberger Jamaal Charles Kolby Smith Marion Barber Chansi Stuckey Jerricho Cotchery Torry Holt Jeremy Shockey Jason Elam Seattle Seahawks Jack Del Rio Brodie Croyle J.T. O'Sullivan Jon Kitna Adrian Peterson Carnell Williams Maurice Morris Michael Pittman Lance Moore James Jones Rashied Davis Ike Hilliard	RB KAN \$750000 @ NYJ * 5 RB KAN \$750000 @ NYJ * 4 RB DAL \$750000 vs TAM * 14 WR NYJ \$750000 vs KAN * 4 WR NYJ \$750000 vs KAN * 15 WR STL \$750000 @ NWE * 2 TE NOR \$500000 vs SDG * 0 K ATL \$450000 @ PHI * 2 D/ST SEA \$500000 @ SFO * 78 HC JAC \$650000 ws CLE * -6 QB KAN \$1000000 w SEA 4 QB SFO \$1000000 vs WAS 0 RB MIN \$750000 wbye> 0 RB SEA \$750000 BAL I/R 0 RB SEA
J.T. O'Sullivan Adrian Peterson Marion Barber Correll Buckhalter Lance Moore Chansi Stuckey Jerricho Cotchery Leonard Pope Nick Folk Indianapolis Colts Mike McCarthy Brodie Croyle Tom Brady Damon Huard Jon Kitna Jamaal Charles Fred Jackson Carnell Williams Michael Pittman James Jones Deion Branch Torry Holt	RB MIN RB DAL RB NOR WR NYJ WR NYJ TE DAL D/ST IND HC GNB QB KAN QB KAN QB KAN QB LET RB KAN RB BUF RB TAM RB BUF RB TAM RB GNB WR SEA	\$750000 vs DET \$750000 @ ARI \$750000 @ SFO \$750000 vs OAK \$750000 vs CIN \$750000 vs DAL \$450000 @ SEA \$1000000 @ SEA \$1000000 @ SDG \$1000000 @ MIN \$750000 @ SPO \$750000 vs CAR \$750000 ws CAR \$750000 vs CAR \$750000 vs CAR \$750000 vs CAR \$750000 ws CAR \$750000 vs	* * * * * * * * * * * * * * * * *	15 30 30 9 0 8 1 11 82 12 0 0 0 0 0 0 0 20	Ben Roethlisberger Jamaal Charles Kolby Smith Marion Barber Chansi Stuckey Jerricho Cotchery Torry Holt Jeremy Shockey Jason Elam Seattle Seahawks Jack Del Rio Brodie Croyle J.T. O'Sullivan Jon Kitna Adrian Peterson Carnell Williams Maurice Morris Michael Pittman Lance Moore James Jones Rashied Davis Ike Hilliard Leonard Pope	RB KAN \$750000 @ NYJ * 5 RB KAN \$750000 @ NYJ * 4 RB DAL \$750000 WAM * 14 WR NYJ \$750000 WAM * 4 WR NYJ \$750000 WAM * 2 WR STL \$750000 @ NWE * 2 TE NOR \$500000 WB * 2 TE NOR \$500000 @ PHI * 2 D/ST SEA \$500000 @ SFO * 78 HC JAC \$650000 WS CLE * -6 QB KAN \$1000000 WS SEA 4 QB SFO \$1000000 WS WAS 0 RB MIN \$750000 * SPO RB TAM \$750000 SFO 3 RB SEA \$750000
J.T. O'Sullivan Adrian Peterson Marion Barber Correll Buckhalter Lance Moore Chansi Stuckey Jerricho Cotchery Leonard Pope Nick Folk Indianapolis Colts Mike McCarthy Brodie Croyle Tom Brady Damon Huard Jon Kitna Jamaal Charles Fred Jackson Carnell Williams Michael Pittman James Jones Deion Branch Torry Holt Ike Hilliard	RB MIN RB DAL RB NOR WR NYJ WR NYJ TE ARI LOST IND HC GNB NWE QB KAN QB NAN QB DET RB KAN RB BUF RB TAM RB DEN WR GNB WR SEA WR SEA WR TAM	\$750000 vs DET \$750000 @ ARI \$750000 @ SFO \$750000 vs OAK \$750000 vs CIN \$750000 vs DAL \$450000 @ ARI \$500000 @ SEA \$1000000 & bye>\$1000000 @ MIN \$750000 vs DAC \$750000 vs CAR \$750000 @ SEA \$750000 vs CAR \$750000 @ SEA \$750000 vs CAR \$750000 ws CAR	* * * * * * * * * * * * * * * * *	15 30 30 9 0 8 1 11 82 12 0 0 0 0 0 0 0 0 0 20 0	Ben Roethlisberger Jamaal Charles Kolby Smith Marion Barber Chansi Stuckey Jerricho Cotchery Torry Holt Jeremy Shockey Jason Elam Seattle Seahawks Jack Del Rio Brodie Croyle J.T. O'Sullivan Jon Kitna Adrian Peterson Carnell Williams Maurice Morris Michael Pittman Lance Moore James Jones Rashied Davis Ike Hilliard Leonard Pope Bo Scaife	RB KAN \$750000 @ NYJ * 5 RB KAN \$750000 @ NYJ * 4 RB DAL \$750000 vs TAM * 14 WR NYJ \$750000 vs KAN * 4 WR NYJ \$750000 vs KAN * 4 WR STL \$750000 @ NWE * 2 TE NOR \$500000 vs SDG * 0 K ATL \$450000 @ PHI * 2 D/ST SEA \$500000 @ SFO * 78 HC JAC \$650000 vs CLE * -6 QB KAN \$1000000 vs SEA 4 QB SFO \$1000000 vs WAS 0 RB MIN \$750000 vbye> 0 RB TAM \$750000 © SFO 3 RB DEN \$
J.T. O'Sullivan Adrian Peterson Marion Barber Correll Buckhalter Lance Moore Chansi Stuckey Jerricho Cotchery Leonard Pope Nick Folk Indianapolis Colts Mike McCarthy Brodie Croyle Tom Brady Damon Huard Jon Kitna Jamaal Charles Fred Jackson Carnell Williams Michael Pittman James Jones Deion Branch Torry Holt Ike Hilliard Bo Scaife	RB MIN RB DAL RB PHOR WR NYJ WR NYJ TE ARI K D/ST IND HC GNB QB KAN QB KAN QB DET RB KAN RB BUF RB KAN RB BUF RB TAM RB DEN WR GNB WR SEA WR STL WR TEN	\$750000 vs DET \$750000 @ ARI \$750000 @ SFO \$750000 vs OAK \$750000 vs CIN \$400000 vs DAL \$450000 @ ARI \$500000 @ SEA \$1000000 obye>\$1000000 obye>\$1000000 vs CAR \$750000 vs CAR \$750000 vs CAR \$750000 vs CAR \$750000 ws	* * * * * * * * * * * * * * * * * * *	15 30 30 9 0 8 1 11 82 12 0 0 0 0 0 0 0 0 0 0	Ben Roethlisberger Jamaal Charles Kolby Smith Marion Barber Chansi Stuckey Jerricho Cotchery Torry Holt Jeremy Shockey Jason Elam Seattle Seahawks Jack Del Rio Brodie Croyle J.T. O'Sullivan Jon Kitna Adrian Peterson Carnell Williams Maurice Morris Michael Pittman Lance Moore James Jones Rashied Davis Ike Hilliard Leonard Pope Bo Scaife Nick Folk	RB KAN \$750000 @ NYJ * 5 RB KAN \$750000 @ NYJ * 4 RB DAL \$750000 vs TAM * 14 WR NYJ \$750000 vs KAN * 4 WR NYJ \$750000 vs KAN * 15 WR STL \$750000 @ NWE * 2 TE NOR \$500000 vs SDG * 0 K ATL \$450000 @ PHI * 2 D/ST SEA \$500000 @ SFO * 78 HC JAC \$650000 vs CLE * -6 QB KAN \$1000000 vs WAS 0 0 QB SFO \$1000000 vs WAS 0 0 RB MIN \$750000 vbye> 0 0 RB TAM \$750000 SFO 3 3
J.T. O'Sullivan Adrian Peterson Marion Barber Correll Buckhalter Lance Moore Chansi Stuckey Jerricho Cotchery Leonard Pope Nick Folk Indianapolis Colts Mike McCarthy Brodie Croyle Tom Brady Damon Huard Jon Kitna Jamaal Charles Fred Jackson Carnell Williams Michael Pittman James Jones Deion Branch Torry Holt Ike Hilliard Bo Scaife Jeremy Shockey	RB MIN RB DAL RB PHI WR NYJ WR NYJ TE ARI K D/ST IND HC GNB QB KAN QB NWE QB KAN QB DET RB KAN RB BUF RB TAM RB BUF RB TAM RB GNB WR SEA WR STL WR TAM TE NOR	\$750000 vs DET \$750000 @ ARI \$750000 @ SFO \$750000 vs OAK \$750000 vs CIN \$400000 vs DAL \$450000 @ ARI \$500000 vs BAL \$200000 @ SEA \$1000000 @ SEA \$1000000 @ SDG \$1000000 @ WAS \$750000 vs CAR	* * * * * * * * * * * * * * * * * * *	15 30 30 9 0 8 1 11 82 12 0 0 0 0 0 0 0 0 20 0 0	Ben Roethlisberger Jamaal Charles Kolby Smith Marion Barber Chansi Stuckey Jerricho Cotchery Torry Holt Jeremy Shockey Jason Elam Seattle Seahawks Jack Del Rio Brodie Croyle J.T. O'Sullivan Jon Kitna Adrian Peterson Carnell Williams Maurice Morris Michael Pittman Lance Moore James Jones Rashied Davis Ike Hilliard Leonard Pope Bo Scaife Nick Folk Indianapolis Colts	RB KAN \$750000 @ NYJ * 5 RB KAN \$750000 @ NYJ * 4 RB DAL \$750000 vs TAM * 14 WR NYJ \$750000 vs KAN * 4 WR NYJ \$750000 vs KAN * 15 WR STL \$750000 @ NWE * 2 TE NOR \$500000 WS SDG * 0 K ATL \$450000 @ PHI * 2 D/ST SEA \$500000 @ SFO * 78 HC JAC \$650000 WS CLE * -6 QB KAN \$1000000 WS SEA 4 QB SFO \$1000000 vs WAS 0 RB MIN \$750000 vs WAS 0 RB TAM \$750000 vs SDG JR RB TAM <
J.T. O'Sullivan Adrian Peterson Marion Barber Correll Buckhalter Lance Moore Chansi Stuckey Jerricho Cotchery Leonard Pope Nick Folk Indianapolis Colts Mike McCarthy Brodie Croyle Tom Brady Damon Huard Jon Kitna Jamaal Charles Fred Jackson Carnell Williams Michael Pittman James Jones Deion Branch Torry Holt Ike Hilliard Bo Scaife Jeremy Shockey Jason Elam	RB MIN RB DAL RB NOR RB NOR WR NYJ WR NYJ TE DAL D/ST IND HC GNB QB KAN QB KAN QB KAN QB LET RB KAN RB BUF RB TAM RB GEN RB WR SEL WR TEN WR TEN TEN K	\$750000 vs DET \$750000 @ ARI \$750000 @ SFO \$750000 vs OAK \$750000 vs CIN \$750000 vs DAL \$450000 @ SEA \$1000000 @ SEA \$1000000 @ SEA \$1000000 @ SHO \$750000 @ SHO \$750000 vs CAR \$750000 vs CAR \$750000 ws CAR \$750000 @ SEA \$750000 vs CAR \$750000 vs CAR \$750000 @ SEA \$750000 vs CAR \$750000 vs CAR \$750000 ws CAR \$750000 ws CAR \$750000 vs CAR \$7500000 vs CAR \$750000000 vs CAR \$75000000 vs CAR \$75000000 vs CAR \$75000000000000000000000000000000000000	* * * * * * * * * * * * * * * * * * *	15 30 30 9 0 8 1 11 82 12 0 0 0 0 0 0 20 0 0 20 0 0	Ben Roethlisberger Jamaal Charles Kolby Smith Marion Barber Chansi Stuckey Jerricho Cotchery Torry Holt Jeremy Shockey Jason Elam Seattle Seahawks Jack Del Rio Brodie Croyle J.T. O'Sullivan Jon Kitna Adrian Peterson Carnell Williams Maurice Morris Michael Pittman Lance Moore James Jones Rashied Davis Ike Hilliard Leonard Pope Bo Scaife Nick Folk	RB KAN \$750000 @ NYJ * 5 RB KAN \$750000 @ NYJ * 4 RB DAL \$750000 WAN * 4 WR NYJ \$750000 VS KAN * 4 WR NYJ \$750000 VS KAN * 4 WR STL \$750000 @ NWE * 2 TE NOR \$500000 @ NWE * 2 TE NOR \$500000 @ SFO * 0 K ATL \$450000 @ SFO * 78 HC JAC \$650000 WS CLE * -6 QB KAN \$1000000 VS VAS 0 QB SFO \$1000000 VS WAS 0 QB DET \$1000000 VS WAS 0 QB DET \$1000000 VS WAS 0 QB DET \$100
J.T. O'Sullivan Adrian Peterson Marion Barber Correll Buckhalter Lance Moore Chansi Stuckey Jerricho Cotchery Leonard Pope Nick Folk Indianapolis Colts Mike McCarthy Brodie Croyle Tom Brady Damon Huard Jon Kitna Jamaal Charles Fred Jackson Carnell Williams Michael Pittman James Jones Deion Branch Torry Holt Ike Hilliard Bo Scaife Jeremy Shockey Jason Elam Seattle Seahawks	RB MIN RB DAL RB NOR RB NOR WR NYJ WR NYJ TE ARI LOST IND HC GNB NWE QB KAN QB NET RB KAN QB DET RB KAN RB BUF RB BUF RB TAM RB DEN WR SEA WR SEA WR TEN TEN TEN TE TE TE NOT LOST NOT RB	\$750000 vs DET \$750000 @ ARI \$750000 @ SFO \$750000 vs OAK \$750000 vs CIN \$750000 vs DAL \$450000 @ SEA \$1000000 @ SEA \$1000000 @ SEA \$1000000 @ SHO \$750000 @ SHO \$750000 vs CAR \$7500000 vs CAR \$75000000 vs CAR \$7500000 vs CAR \$75000000 vs CAR \$7500000 vs CAR \$75000000 vs CAR \$7500000 vs CAR \$7500000 vs CAR \$7500000 vs CAR \$7500000 vs CAR \$75000000 vs CAR \$75000000 vs CAR \$75000000 vs CAR \$75000000000000000000000000000000000000	* * * * * * * * * * * * * * * * * * *	15 30 30 9 0 8 1 11 82 12 0 0 0 0 0 0 0 20 0 0 0 20 0 18 18 18 18 19 10 10 10 10 10 10 10 10 10 10 10 10 10	Ben Roethlisberger Jamaal Charles Kolby Smith Marion Barber Chansi Stuckey Jerricho Cotchery Torry Holt Jeremy Shockey Jason Elam Seattle Seahawks Jack Del Rio Brodie Croyle J.T. O'Sullivan Jon Kitna Adrian Peterson Carnell Williams Maurice Morris Michael Pittman Lance Moore James Jones Rashied Davis Ike Hilliard Leonard Pope Bo Scaife Nick Folk Indianapolis Colts	RB KAN \$750000 @ NYJ * 5 RB KAN \$750000 @ NYJ * 4 RB DAL \$750000 vs TAM * 14 WR NYJ \$750000 vs KAN * 4 WR NYJ \$750000 vs KAN * 15 WR STL \$750000 @ NWE * 2 TE NOR \$500000 WS SDG * 0 K ATL \$450000 @ PHI * 2 D/ST SEA \$500000 @ SFO * 78 HC JAC \$650000 WS CLE * -6 QB KAN \$1000000 WS SEA 4 QB SFO \$1000000 vs WAS 0 RB MIN \$750000 vs WAS 0 RB TAM \$750000 vs SDG JR RB TAM <
J.T. O'Sullivan Adrian Peterson Marion Barber Correll Buckhalter Lance Moore Chansi Stuckey Jerricho Cotchery Leonard Pope Nick Folk Indianapolis Colts Mike McCarthy Brodie Croyle Tom Brady Damon Huard Jon Kitna Jamaal Charles Fred Jackson Carnell Williams Michael Pittman James Jones Deion Branch Torry Holt Ike Hilliard Bo Scaife Jeremy Shockey Jason Elam	RB MIN RB DAL RB NOR RB NOR WR NYJ WR NYJ TE DAL D/ST IND HC GNB QB KAN QB KAN QB KAN QB LET RB KAN RB BUF RB TAM RB GEN RB WR SEL WR TEN WR TEN TEN K	\$750000 vs DET \$750000 @ ARI \$750000 @ SFO \$750000 vs OAK \$750000 vs CIN \$750000 vs DAL \$450000 @ SEA \$1000000 @ SEA \$1000000 @ SEA \$1000000 @ SHO \$750000 @ SHO \$750000 vs CAR \$750000 vs CAR \$750000 ws CAR \$750000 @ SEA \$750000 vs CAR \$750000 vs CAR \$750000 @ SEA \$750000 vs CAR \$750000 vs CAR \$750000 ws CAR \$750000 ws CAR \$750000 vs CAR \$7500000 vs CAR \$750000000 vs CAR \$75000000 vs CAR \$75000000 vs CAR \$75000000000000000000000000000000000000	* * * * * * * * * * * * * * * * * * *	15 30 30 9 0 8 1 11 82 12 0 0 0 0 0 0 20 0 0 20 0 0	Ben Roethlisberger Jamaal Charles Kolby Smith Marion Barber Chansi Stuckey Jerricho Cotchery Torry Holt Jeremy Shockey Jason Elam Seattle Seahawks Jack Del Rio Brodie Croyle J.T. O'Sullivan Jon Kitna Adrian Peterson Carnell Williams Maurice Morris Michael Pittman Lance Moore James Jones Rashied Davis Ike Hilliard Leonard Pope Bo Scaife Nick Folk Indianapolis Colts	RB KAN \$750000 @ NYJ * 5 RB KAN \$750000 @ NYJ * 4 RB DAL \$750000 WAN * 4 WR NYJ \$750000 VS KAN * 4 WR NYJ \$750000 VS KAN * 4 WR STL \$750000 @ NWE * 2 TE NOR \$500000 @ NWE * 2 TE NOR \$500000 @ SFO * 0 K ATL \$450000 @ SFO * 78 HC JAC \$650000 WS CLE * -6 QB KAN \$1000000 VS VAS 0 QB SFO \$1000000 VS WAS 0 QB DET \$1000000 VS WAS 0 QB DET \$1000000 VS WAS 0 QB DET \$100



Week 9		Week 11
Ben Roethlisberger Michael Pittman RB Marion Barber RB Adrian Peterson RB Torry Holt WR Jerricho Cotchery WR Rashied Davis WR Bo Scaife TE Jason Elam K Seattle Seahawks D/ST Jack Del Rio HC J.T. O'Sullivan QB Brodie Croyle QB Maurice Morris RB Carnell Williams RB Kolby Smith RB Jamaal Charles RB Ike Hilliard WR James Jones WR Chansi Stuckey WR Lance Moore WR Jeremy Shockey TE Leonard Pope TE Nick Folk Indianapolis Colts	PIT \$1000000 @ WAS * 11 DEN \$750000 vs MIA * 3 DAL \$750000 @ NYG * 8 MIN \$750000 vs HOU * 33 STL \$750000 vs HOU * 33 STL \$750000 vs DET * 11 NYJ \$750000 vs DET * 12 TEN \$50000 vs GNB * 2 ATL \$450000 @ OAK * 7 SEA \$500000 vs PHI * 41 JAC \$650000 @ CIN * -6 SFO \$100000 & bye> 0 KAN \$100000 vs PHI 5 TAM \$750000 vs PHI 5 TAM \$750000 vs PHI 5 TAM \$750000 vs TAM 16 KAN \$750000 vs TAM 15 TAM \$750000 @ KAN 1/R 0 KAN \$750000 @ KAN 5 GNB \$750000 @ KAN 5 GNB \$750000 @ BUF 0 NOR \$750000 @ BUF 0 NOR \$500000 & bye> 0 NOR \$500000 & bye> 0 NOR \$500000 & cye>	Tyler Thigpen QB KAN \$1000000 vs NOR * 28 Marion Barber RB DAL \$750000 @ WAS * 33 Adrian Peterson RB MIN \$750000 @ TAM * 11 Jerious Norwood RB ATL \$750000 @ NWE * 13 Jerricho Cotchery WR NYJ \$750000 @ NWE * 11 Mark Bradley WR KAN \$750000 @ NWE * 11 Mark Bradley WR KAN \$750000 @ NWE * 11 Mark Bradley WR KAN \$750000 @ NWE * 11 Bo Scaife TE TEN \$500000 @ KAN * 21 Bo Scaife TE TEN \$500000 @ WAS * 2 Indianapolis Colts D/ST IND \$500000 WAS * 2 Indianapolis Colts D/ST IND </td
Week 10		Week 12
Jamaal Charles Adrian Peterson Maurice Morris Rashied Davis Jerricho Cotchery Torry Holt Jeremy Shockey Jason Elam Kseattle Seahawks Jost HC Tyler Thigpen Byron Leftwich Sage Rosenfels Kolby Smith Marion Barber Carnell Williams Michael Pittman Lance Moore Chansi Stuckey WR James Jones WR RB WR Leonard Pope Bo Scaife TE Nick Folk Indianapolis Colts RB RB RB MIdrianapolis Colts RB	PIT \$1000000 vs IND * 13 KAN \$750000 @ SDG * 0 MIN \$750000 ws GNB * 39 SEA \$750000 @ MIA * 1 CHI \$750000 vs TEN * 1 NYJ \$750000 vs STL * 1 STL \$750000 @ NYJ * 0 NOR \$500000 @ ATL * 1 ATL \$450000 @ ATL * 1 ATL \$450000 @ DET * 12 KAN \$1000000 @ DET * 12 KAN \$1000000 @ SDG 41 PIT \$1000000 vs IND 0 HOU \$1000000 vs IND 0 HOU \$1000000 vs IND 0 DAL \$750000 @ SDG 0 DAL \$750000 @ SDG 0 DAL \$750000 & SDG 0 DAN \$750000 @ ATL 13 NYJ \$750000 @ ATL 13 NYJ \$750000 @ MIN 0 TAM \$750000 @ MIN 0 TAM \$750000 @ MIN 0 TAM \$750000 @ CHI 13 DAL \$450000 @ PIT 50 GNB \$200000 @ MIN 6 S\$18650000	Ben Roethlisberger QB PIT \$1000000 vs CIN * 29 Jerious Norwood RB ATL \$750000 vs CAR * 1 Adrian Peterson RB MIN \$750000 vs CAR * 17 Marion Barber RB DAL \$750000 vs SFO * 13 Lance Moore WR NOR \$750000 vs SFO * 13 Lance Moore WR NOR \$750000 vs GNB * 25 Rashied Davis WR CHI \$750000 vs GNB * 25 Rashied Davis WR CHI \$750000 ws STL 1 1 Jerricho Cotchery WR NYJ \$750000 ws TL 1 1 Jerricho Cotchery WR NYJ \$750000 ws TL 1 4 1 Jerricho Cotchery WR NYJ \$750000 ws NYJ 4 4 1 1 1



Week 13		Playoff Week 1
Maurice Morris Marion Barber Adrian Peterson Jerricho Cotchery WR Mark Bradley Lance Moore Bo Scaife Nick Folk Indianapolis Colts Mike McCarthy Sage Rosenfels Byron Leftwich Tyler Thigpen Carnell Williams Jerious Norwood Jamaal Charles Ike Hilliard Torry Holt Rashied Davis James Jones Jeremy Shockey Leonard Pope Jerson KB MR RB MR RB Jeremy Shockey TE Jason Elam RB	PIT \$1000000 @ NWE * 21 SEA \$750000 @ DAL * 4 DAL \$750000 vs SEA * 16 MIN \$750000 vs CHI * 33 NYJ \$750000 vs DEN * 4 KAN \$750000 @ OAK * 0 NOR \$750000 @ OAK * 0 NOR \$750000 @ TAM * 7 TEN \$500000 @ DET * 0 DAL \$450000 vs SEA * 12 IND \$500000 @ CLE * 65 GNB \$200000 vs CAR * -6 HOU \$1000000 vs JAC PIT \$1000000 @ NWE KAN \$1000000 @ OAK 17 TAM \$750000 @ SDG ATL \$750000 @ SDG TAM \$750000 ws NOR 8 ATL \$750000 @ SDG TAM \$750000 vs NOR 0 STL \$750000 ws MIA 3 CHI \$750000 @ MIN 1 GNB \$750000 @ MIN 1 GNB \$750000 @ TAM 3 CHI \$750000 @ MIN 1 GNB \$750000 @ TAM 5 ARI \$400000 @ PHI 2 ATL \$450000 @ DAL 14 JAC \$650000 @ HOU -6 \$17900000	Ben Roethlisberger QB PIT \$1000000 @ BAL * 21 Maurice Morris RB SEA \$750000 @ STL * 11 Carnell Williams RB TAM \$750000 @ ARI * 7 Adrian Peterson RB MIN \$750000 @ ARI * 26 Jerricho Cotchery WR NYJ \$750000 w BUF * 9 Harry Douglas WR ATL \$750000 w SUF * 9 Harry Douglas WR ATL \$750000 w SUF * 9 Harry Douglas WR ATL \$750000 w SUF * 9 Harry Douglas WR ATL \$750000 w SUF * 9 Harry Douglas WR ATL \$750000 W CHI * 2 Jerry Shockey TE NOR \$750000 W CHI * 2 Jerry Shockey TE NOR
Week 14		Playoff Week 2
Adrian Peterson Carnell Williams RB Maurice Morris Lance Moore Harry Douglas WR Jerricho Cotchery WR Jeremy Shockey Nick Folk K Indianapolis Colts Mike McCarthy HC Tyler Thigpen Byron Leftwich Sage Rosenfels Jamaal Charles RB Tashard Choice RB Marion Barber RB James Jones WR Torry Holt WR Ike Hilliard WR Leonard Pope Bo Scaife TE Jason Elam K Seattle Seahawks	PIT \$1000000 vs DAL * 19 MIN \$750000 @ DET * 20 TAM \$750000 @ CAR * 13 SEA \$750000 vs NWE * 6 NOR \$750000 vs NWE * 6 NOR \$750000 ws ATL * 3 ATL \$750000 @ NOR * 4 NYJ \$750000 @ SFO * 1 NOR \$500000 vs ATL * 6 DAL \$450000 @ PIT * 8 IND \$500000 vs CIN * 105 GNB \$200000 vs CIN * 105 GNB \$200000 vs DAL 0 HOU \$1000000 @ DEN 23 PIT \$1000000 @ PIT 19 DAL \$750000 @ PIT 19 DAL \$750000 @ PIT 19 DAL \$750000 @ PIT 5 SAN \$750000 @ PIT 6 STL \$750000 @ ARI 6 TAM \$750000 @ CAR 2 ARI \$400000 vs STL 0 TEN \$500000 vs CLE 1 ATL \$450000 @ NOR 5 SEA \$500000 @ CHI 66 \$17900000	Ben Roethlisberger QB PIT \$1000000 @ TEN * 35 Adrian Peterson RB MIN \$7500000 vs ATL * 9 Carnell Williams RB TAM \$7500000 vs SDG * 3 Maurice Morris RB SEA \$750000 vs NYJ * 21 Lance Moore WR NOR \$750000 @ DET * 3 Harry Douglas WR ATL \$750000 @ DET * 3 Jericho Cotchery WR NYJ \$750000 @ DET * 3 Jericho Cotchery WR NYJ \$750000 @ SEA * 8 Jericho Cotchery WR NYJ \$750000 @ SEA * 8 Jericho Cotchery WR NYJ \$750000 @ SEA * 8 Jericho Cotchery WR NYJ \$750000 @ DET * 3 Jericho Cotchery HC



Greg's Patz

Playoff Week 3

Ben Roethlisberger	QB	PIT	\$1000000	vs CLE	*	6
Maurice Morris	RB	SEA	\$750000	@ ARI	*	6
Carnell Williams	RB	TAM	\$750000	vs OAK	*	24
Adrian Peterson	RB	MIN	\$750000	vs NYG	*	33
Jerricho Cotchery	WR	NYJ	\$750000	vs MIA	*	6
Harry Douglas	WR	ATL	\$750000	vs STL	*	0
Lance Moore	WR	NOR	\$750000	vs CAR	*	21
Jeremy Shockey	TE	NOR	\$500000	vs CAR	*	0
Nick Folk	K	DAL	\$450000	@ PHI	*	8
Indianapolis Colts	D/ST	IND	\$500000	vs TEN	*	44
Mike McCarthy	HC	GNB	\$200000	vs DET	*	12
Sage Rosenfels	QB	HOU	\$1000000	vs CHI		0
Byron Leftwich	QB	PIT	\$1000000	vs CLE		12
Tyler Thigpen	QB	KAN	\$1000000	@ CIN		16
Marion Barber	RB	DAL	\$750000	@ PHI		0
Tashard Choice	RB	DAL	\$750000	@ PHI		7
Jamaal Charles	RB	KAN	\$750000	@ CIN		0
lke Hilliard	WR	TAM	\$750000	vs OAK		2
Torry Holt	WR	STL	\$750000	@ ATL		9
Josh Reed	WR	BUF	\$750000	vs NWE		2
James Jones	WR	GNB	\$750000	vs DET		1
Bo Scaife	TE	TEN	\$500000	@ IND		0
Leonard Pope	TE	ARI	\$400000	vs SEA		0
Jason Elam	K	ATL	\$450000	vs STL		8
Seattle Seahawks	D/ST	SEA	\$500000	@ ARI		23
Jack Del Rio	HC	JAC	\$650000	@ BAL		-6
			\$17900000			



Week 1		Week 3
Carson Palmer Ricky Williams Edgerrin James Ray Rice Derrick Mason Donte' Stallworth Roy Williams L.J. Smith Phil Dawson Washington Redskins Andy Reid Rex Grossman Matt Leinart JaMarcus Russell Chester Taylor LaMont Jordan Brian Leonard Devery Henderson Matt Jones Vincent Jackson Mark Clayton Chris Baker Zach Miller Jeff Wilkins Houston Texans Gary Kubiak Week 2	QB CIN \$1000000 @ BAL * 4 RB MIA \$750000 vs NYJ * 5 RB ARI \$750000 @ SFO * 20 RB BAL \$750000 vs CIN * 8 WR BAL \$750000 vs CIN * 4 WR CLE \$750000 vs DAL * 0 WR DAL \$750000 vs DAL * 0 WR DAL \$750000 @ CLE * 10 TE PHI \$500000 vs STL * 9 K CLE \$450000 vs STL * 9 K CLE \$450000 vs STL * 12 QB CHI \$1000000 @ NYG * 45 HC PHI \$200000 vs STL * 12 QB CHI \$1000000 @ SFO 0 QB ARI \$1000000 @ SFO 0 QB ARI \$1000000 @ SFO 0 QB OAK \$1000000 ws DEN 24 RB MIN \$750000 @ GNB 4 RB NWE \$750000 ws CAN 0 RB STL \$750000 @ PHI 0 WR NOR \$750000 Ws CAR 10 WR JAC \$750000 @ TEN 8 WR SDG \$750000 vs CAR 10 WR BAL \$750000 @ MIA 3 TE OAK \$400000 @ PHI 0 D/ST HOU \$500000 @ P	Philip Rivers
Carson Palmer Edgerrin James Ricky Williams Vincent Jackson Matt Jones Devery Henderson Roy Williams L.J. Smith Jeff Wilkins Washington Redskins Andy Reid JaMarcus Russell Matt Leinart Rex Grossman Ray Rice Brian Leonard LaMont Jordan Chester Taylor Mark Clayton Donte' Stallworth Derrick Mason Zach Miller Chris Baker Phil Dawson Houston Texans Gary Kubiak	QB CIN \$1000000 vs TEN * 4 RB ARI \$750000 ws MIA * 8 RB MIA \$750000 @ ARI * 4 WR SDG \$750000 @ DEN * 7 WR JAC \$750000 was BUF * 5 WR NOR \$750000 @ WAS * 0 WR DAL \$750000 ws PHI * 4 TE PHI \$500000 ws NYG * 0 D/ST WAS \$500000 vs NYG * 0 D/ST WAS \$500000 vs NAG * 40 HC PHI \$200000 @ DAL * -6 QB OAK \$1000000 @ KAN 4 4 QB ARI \$1000000 @ CAR 0 0 RB STL \$750000 ws NYG 0 <td< td=""><td> Philip Rivers</td></td<>	Philip Rivers



Week 5		Week 7
Philip Rivers Ricky Williams RI Edgerrin James Derrick Mason Wevery Henderson Watt Jones Vincent Jackson Jerramy Stevens Olindo Mare Washington Redskins Andy Reid Rex Grossman Matt Leinart JaMarcus Russell Chester Taylor LaMont Jordan Ri Leon Washington Ray Rice Donte' Stallworth Roy Williams Wark Clayton L.J. Smith Zach Miller Phil Dawson New York Jets RI RI Ricky Williams Ri Ricky Williams Ri	SEA \$450000 ® NYG * 6 DST WAS \$500000 ® PHI * 18 HC PHI \$200000 vs WAS * -6 DB CHI \$1000000 vs BUF 0 DB ARI \$1000000 vs BUF 0 DB OAK \$1000000 ® NOR 19 RB MIN \$750000 ® NOR 19 RB NWE \$750000 ® SFO 2 RB NYJ \$750000 vs TEN 0 VR CLE \$750000 vs TEN 0 VR DAL \$750000 vs CIN 9 VR BAL \$750000 vs TEN 3 TE PHI \$50000 vs WAS 2 TE OAK \$400000 vs WAS 2 TE OAK \$400000 vbye> 0 DST NYJ \$500000 vbye> 0 CC CLE \$450000 vbye> 0 DST NYJ \$500000 vs IND -6	Philip Rivers QB SDG \$1000000 @ BUF * 19 Ricky Williams RB MIA \$750000 vs BAL * 1 Ray Rice RB BAL \$750000 @ MIA * 6 Derrick Mason WR BAL \$750000 @ MIA * 14 Roy Williams WR DAL \$750000 @ STL * 0 Devery Henderson WR NOR \$750000 @ CAR * 8 Vincent Jackson WR SDG \$750000 @ BUF * 13 Zach Miller TE OAK \$400000 vs NYJ * 5 Olindo Mare K SEA \$450000 @ TAM * 1 New York Jets D/ST NYJ \$500000 @ OAK * 43 Jim Haslett HC STL \$650000 vs DAL * 12 Rex Grossman QB CHI \$
Week 6	\$17850000	Andy Reid HC PHI \$200000 \$18450000
Edgerrin James Ricky Williams Ricky Williams Rickson Wincent Jackson Watt Jones Devery Henderson Worrick Mason Zach Miller Olindo Mare Washington Redskins Andy Reid JaMarcus Russell Matt Leinart Rex Grossman Ray Rice Leon Washington Ril LaMont Jordan Chester Taylor Mark Clayton Roy Williams Wonte' Stallworth L.J. Smith Jerramy Stevens Phil Dawson New York Jets WMatt Villiams Nonte' Stallworth L.J. Smith Jerramy Stevens Phil Dawson New York Jets	SEA	Week 8 Philip Rivers QB SDG \$1000000 @ NOR * 50 Edgerrin James RB ARI \$750000 @ CAR * -1 Ricky Williams RB MIA \$750000 vs BUF * 13 Vincent Jackson WR SDG \$750000 vs DG * 12 Devery Henderson WR NOR \$750000 vs DG * 9 Roy Williams WR DAL \$750000 vs DG * 9 Roy Williams WR DAL \$750000 vs DG * 9 Roy Williams WR DAL \$750000 vs DG * 9 Roy Williams WR DAL \$750000 vs DAK * 0 Zach Miller TE OAK \$400000 @ BAL * 1 Zach Miller TE OAK \$450000 @ SFO * 12 New York Jets



JAMAGUS RUSSEII OB OAK \$1000000 00 PNT	Week 9							Week 11					
Andy Reid	JaMarcus Russell Ricky Williams Edgerrin James Leon Washington Derrick Mason Roy Williams Matt Jones Zach Miller Olindo Mare	RB RB WR WR WR TE K	MIA ARI NYJ BAL DAL JAC OAK SEA	\$750000 \$750000 \$750000 \$750000 \$750000 \$750000 \$400000 \$450000	@ DEN @ STL @ BUF @ CLE @ NYG @ CIN vs ATL vs PHI	* * * * * * * *	4 0 6 24 2 6 0	Philip Rivers Ricky Williams BenJarvus Green-Ellis Roy Williams Devery Henderson Matt Jones Vincent Jackson Kevin Boss Olindo Mare	RB RB WR WR WR TE K	MIA NWE DAL NOR JAC SDG NYG SEA	\$750000 vs OAK \$750000 vs NYJ \$750000 @ WAS \$750000 @ KAN \$750000 @ STEN \$750000 @ PIT \$400000 vs BAL \$450000 vs ARI	* * *	6 0 3 2 0 2 0 2
Week 10 Week 12 Week 12 Week 12	Andy Reid Daunte Culpepper Philip Rivers Matt Leinart Chester Taylor Ray Rice BenJarvus Green-Ellis Donte' Stallworth Devery Henderson Vincent Jackson Miles Austin L.J. Smith Kevin Boss Phil Dawson Washington Redskins	QB QB QB RB RB WR WR WR TE TE K D/ST	PHI DET SDG ARI MIN BAL NWE CLE NOR SDG DAL PHI NYG CLE WAS	\$200000 \$1000000 \$1000000 \$1000000 \$750000 \$750000 \$750000 \$750000 \$750000 \$750000 \$500000 \$450000 \$500000	@ SEA @ CHI 	*	12 0 0 0 6 26 14 0 0 0 0 0	Andy Reid Daunte Culpepper Matt Leinart JaMarcus Russell Edgerrin James Chester Taylor Leon Washington Ray Rice Derrick Mason Donte' Stallworth Miles Austin L.J. Smith Zach Miller Phil Dawson Washington Redskins	QB QB QB RB RB RB WR WR TE TE K D/ST	PHI DET ARI OAK ARI MIN NYJ BAL CLE DAL PHI OAK CLE WAS	\$200000 @ CIN \$1000000 @ CAR \$1000000 @ SEA \$1000000 @ SEA \$750000 @ TAM \$750000 @ NWE \$750000 @ NYG \$750000 @ NYG \$750000 @ BUF \$750000 @ BUF \$750000 @ CIN \$400000 @ MIA \$450000 @ BUF \$500000 vs DAL	*	0 23 0 13 0 0 33 3 8 0 2 7 6 29 30
Philip Rivers	WIKE SHILLI	110			@ OAN		12	WIRE SHILL	110		*		-0
Washington Redskins D/ST WAS \$500000 SEA 31 Washington Redskins D/ST WAS \$500000 @ SEA 31	Week 10							Week 12					



Ricky Williams RB MIA 5750000 vs DEN 7	Week 13							Playoff Week 1					
Cach Masshington RB NY \$750000 vs DEN	Philip Rivers	QB	SDG	\$1000000	vs ATL	*	12	Philip Rivers	QB	SDG	\$1000000 @ KAN	*	42
Ray Piles	Ricky Williams												
Defrick Mason						*						*	
Matt Jones	•					*						*	
Vincent Jackson						*						*	
Kevin Boss TE NYG						*						*	
Phil Dawson K CLE						*						*	
New York Jets D/ST NYJ \$500000 vs BUF * 87					_	*						*	
Mike Smith	New York Jets					*						*	
Matt Leinart	Mike Smith	HC	ATL	\$650000	@ SDG	*	12	Mike Smith	HC	ATL		*	12
Jaharaus Russell	Daunte Culpepper							Daunte Culpepper					
Edgerfin James	Matt Leinart												
Chester Taylor													
BenJarvus Green-Ellis					_								
Donte Stallworth													
Roy Williams													
Devery Henderson													
Miles Austin													
L.J. Smith TE PHI \$500000 vs ARI 3 L.J. Smith TE PHI \$500000 vs CLE 1 2 2ach Miller TE OAK \$400000 vs KAN 7 Zach Miller TE OAK \$400000 vs NWE 6 Olindo Mare K SEA \$450000 @ DAL 11 Olindo Mare K SEA \$450000 @ DAL 11 Olindo Mare K SEA \$450000 @ STL 13 Washington Redskins D/ST WAS \$500000 vs NYG 45 Washington Redskins D/ST WAS \$500000 © CLE 12 \$17800000 Ws ARI 12 Andy Reid HC PHI \$200000 vs ARI 12 Andy Reid HC PHI \$200000 vs CLE 12 \$17800000 Ws CLE 12 \$17800000 @ SEA 1 \$1000000 Ws CLE 12 \$17800000 @ SEA 1 \$1000000 Ws CLE 12 \$17800000 @ SEA 1 \$1000000 Ws CLE 12 \$1000000 Ws CL	,							,					
Olindo Mare K SEA \$450000 @ DAL 11 Olindo Mare K SEA \$450000 @ STL 13	L.J. Smith	TE	PHI	\$500000	vs ARI		3		TE	PHI	\$500000 vs CLE		1
Washington Redskins D/ST WAS \$500000 vs NYG 45 Andy Reid HC PHI \$200000 vs CLE 12	Zach Miller			\$400000	vs KAN		7	Zach Miller			\$400000 vs NWE		6
Andy Reid	Olindo Mare				_					-			
Playoff Week 2	0							· ·					
Prilip Rivers	Andy Reid	HC	PHI		vs ARI		12	Andy Reid	HC				12
Philip Rivers				\$17800000							\$17800000		
Ray Rice RB BAL \$750000 vs WAS * 3 Ray Rice RB BAL \$750000 © DAL * 0 Leon Washington RB NYJ \$750000 © SFO * 3 Leon Washington RB NYJ \$750000 © SEA * 1 Ricky Williams RB MIA \$750000 © SFO * 3 Leon Washington RB MIA \$750000 © KAN * 17 Vincent Jackson WR SDG \$750000 © CHI * 3 Matt Jones WR SDG \$750000 © TAM * 16 Matt Jones WR JAC \$750000 © CHI * 3 Matt Jones WR JAC \$750000 © TAM * 16 Matt Jones WR JAC \$750000 © CHI * 3 Matt Jones WR JAC \$750000 © CHA * 10 Derrick Mason													
New York	Week 14							Playoff Week 2					
Ricky Williams	Week 14 Philip Rivers	QB	SDG	\$1000000	vs OAK	*	34		QB	SDG	\$1000000 @ TAM	*	44
Nicky Williams			BAL	\$750000	vs WAS	*	3	Philip Rivers		BAL	\$750000 @ DAL	*	
Matt Jones WR JAC \$750000 © CHI * 3 Matt Jones WR JAC \$750000 vs IND * 0 Derrick Mason WR BAL \$750000 vs WAS * 12 Derrick Mason WR BAL \$750000 @ DAL * 12 Kevin Boss TE NYG \$400000 vs PHI * 0 Kevin Boss TE NYG \$400000 vs CAR * 10 Phil Dawson K CLE \$450000 @ SPO * 50 New York Jets D/ST NYJ \$500000 @ SEA * 41 Mike Smith HC ATL \$650000 @ NOR * -6 Mike Smith HC ATL \$650000 @ MIN * 12 JaMarcus Russell QB OAK \$1000000 vs STL 0 Matt Leinart QB ARI \$1000000 ws NOR 12 Daunte Culpepper QB <t< td=""><td>Philip Rivers Ray Rice Leon Washington</td><td>RB RB</td><td>BAL NYJ</td><td>\$750000 \$750000</td><td>vs WAS @ SFO</td><td>* * *</td><td>3 3</td><td>Philip Rivers Ray Rice Leon Washington</td><td>RB RB</td><td>BAL NYJ</td><td>\$750000 @ DAL \$750000 @ SEA</td><td>* * *</td><td>0 1</td></t<>	Philip Rivers Ray Rice Leon Washington	RB RB	BAL NYJ	\$750000 \$750000	vs WAS @ SFO	* * *	3 3	Philip Rivers Ray Rice Leon Washington	RB RB	BAL NYJ	\$750000 @ DAL \$750000 @ SEA	* * *	0 1
Derrick Mason	Philip Rivers Ray Rice Leon Washington Ricky Williams	RB RB RB	BAL NYJ MIA	\$750000 \$750000 \$750000	vs WAS @ SFO @ BUF	* * * *	3 3 6	Philip Rivers Ray Rice Leon Washington Ricky Williams	RB RB RB	BAL NYJ MIA	\$750000 @ DAL \$750000 @ SEA \$750000 @ KAN	* * * *	0 1 17
Kevin Boss TE NYG \$400000 vs PHI * 0 Kevin Boss TE NYG \$40000 vs CAR * 10 Phil Dawson K CLE \$450000 @ TEN * 10 Phil Dawson K CLE \$450000 vs CIN * 0 New York Jets D/ST NYJ \$500000 @ SFO * 50 New York Jets D/ST NYJ \$500000 @ SEA * 41 Mike Smith HC ATL \$650000 @ NOR * -6 Mike Smith HC ATL \$650000 @ SEA 41 JaMarcus Russell QB OAK \$1000000 vs STL 0 Matt Leinart QB OAK \$1000000 vs HOU 26 Matt Leinart QB ARI \$1000000 vs STL 0 Matt Leinart QB ARI \$1000000 vs HOU 22 Daunte Culpepper QB DET \$1000000 vs	Philip Rivers Ray Rice Leon Washington Ricky Williams Vincent Jackson	RB RB RB WR	BAL NYJ MIA SDG	\$750000 \$750000 \$750000 \$750000	vs WAS @ SFO @ BUF vs OAK	* * * * *	3 3 6 25	Philip Rivers Ray Rice Leon Washington Ricky Williams Vincent Jackson	RB RB RB WR	BAL NYJ MIA SDG	\$750000 @ DAL \$750000 @ SEA \$750000 @ KAN \$750000 @ TAM	* * * * * *	0 1 17 16
Phil Dawson K	Philip Rivers Ray Rice Leon Washington Ricky Williams Vincent Jackson Matt Jones	RB RB RB WR	BAL NYJ MIA SDG JAC	\$750000 \$750000 \$750000 \$750000 \$750000	vs WAS @ SFO @ BUF vs OAK @ CHI	* * * * * *	3 3 6 25 3	Philip Rivers Ray Rice Leon Washington Ricky Williams Vincent Jackson Matt Jones	RB RB RB WR	BAL NYJ MIA SDG JAC	\$750000 @ DAL \$750000 @ SEA \$750000 @ KAN \$750000 @ TAM \$750000 vs IND	* * * * * * *	0 1 17 16 0
New York Jets D/ST NYJ \$500000 @ SFO * 50 New York Jets D/ST NYJ \$500000 @ SEA * 41 Mike Smith HC ATL \$650000 @ NOR * -6 Mike Smith HC ATL \$650000 @ MIN * 12 JaMarcus Russell QB OAK \$1000000 vs STL 0 Matt Leinart QB ARI \$1000000 vs HOU 26 Matt Leinart QB ARI \$1000000 vs STL 0 Matt Leinart QB ARI \$1000000 vs HOU 26 Daunte Culpepper QB DET \$1000000 vs MIN 23 Daunte Culpepper QB DET \$1000000 vs NOR 0 BenJarvus Green-Ellis RB NWE \$750000 @ DET 11 Chester Taylor RB MIN \$750000 vs ATL 2 Edgerrin James RB ARI \$750000 @ PIT 0	Philip Rivers Ray Rice Leon Washington Ricky Williams Vincent Jackson Matt Jones Derrick Mason	RB RB RB WR WR	BAL NYJ MIA SDG JAC BAL	\$750000 \$750000 \$750000 \$750000 \$750000 \$750000	vs WAS @ SFO @ BUF vs OAK @ CHI vs WAS	* * * * * * *	3 3 6 25 3 12	Philip Rivers Ray Rice Leon Washington Ricky Williams Vincent Jackson Matt Jones Derrick Mason	RB RB RB WR WR	BAL NYJ MIA SDG JAC BAL	\$750000 @ DAL \$750000 @ SEA \$750000 @ KAN \$750000 @ TAM \$750000 vs IND \$750000 @ DAL	* *	0 1 17 16 0 12
Mike Smith HC ATL \$650000 @ NOR * -6 Mike Smith HC ATL \$650000 @ MIN * 12 JaMarcus Russell QB OAK \$1000000 @ SDG -2 JaMarcus Russell QB OAK \$1000000 vs HOU 26 Matt Leinart QB ARI \$1000000 vs STL 0 Matt Leinart QB ARI \$1000000 vs HOU 26 Daunte Culpepper QB DET \$1000000 vs STL 0 Matt Leinart QB DET \$1000000 vs NOR 0 BenJarvus Green-Ellis RB NWE \$750000 @ SEA 0 BenJarvus Green-Ellis RB NWE \$750000 vs ARI 0 Chester Taylor RB MIN \$750000 @ DET 11 Chester Taylor RB MIN \$750000 vs ATL 2 2 Edgerrin James RB ARI \$750000 wr NDR \$750000 wr NDR	Philip Rivers Ray Rice Leon Washington Ricky Williams Vincent Jackson Matt Jones Derrick Mason Kevin Boss	RB RB RB WR WR TE	BAL NYJ MIA SDG JAC BAL NYG	\$75000 \$75000 \$75000 \$75000 \$75000 \$75000 \$40000	vs WAS @ SFO @ BUF vs OAK @ CHI vs WAS vs PHI	* * * * * *	3 3 6 25 3 12	Philip Rivers Ray Rice Leon Washington Ricky Williams Vincent Jackson Matt Jones Derrick Mason Kevin Boss	RB RB RB WR WR TE	BAL NYJ MIA SDG JAC BAL NYG	\$750000 @ DAL \$750000 @ SEA \$750000 @ KAN \$750000 @ TAM \$750000 vs IND \$750000 @ DAL \$400000 vs CAR	* *	0 1 17 16 0 12
Matt Leinart QB Daunte Culpepper QB DET \$1000000 vs MIN 23 Daunte Culpepper QB DET \$1000000 vs NOR 0 BenJarvus Green-Ellis RB NWE \$750000 @ SEA 0 BenJarvus Green-Ellis RB NWE \$750000 vs ARI 0 Chester Taylor RB MIN \$750000 ws ARI 0 BenJarvus Green-Ellis RB MIN \$750000 vs ARI 0 Edgerrin James RB MIN \$750000 ws ARI 1 Chester Taylor RB MIN \$750000 ws ARI 2 Edgerrin James RB ARI \$750000 ws STL 1 Edgerrin James RB ARI \$750000 ws ARI 2 Miles Austin WR DAL \$750000 ws ARI 7 Devery Henderson WR NOR \$750000 ws BAL 0 Povery Henderson WR DAL \$750000 ws ARI 7 Devery Henderson WR NOR \$750000 ws BAL 1 Povery Henderson WR DAL \$750000 @ PIT 1 Roy Williams WR DAL \$750000 ws BAL 1 Donte' Stallworth WR CLE \$750000 @ TEN 1	Philip Rivers Ray Rice Leon Washington Ricky Williams Vincent Jackson Matt Jones Derrick Mason Kevin Boss Phil Dawson	RB RB RB WR WR TE K	BAL NYJ MIA SDG JAC BAL NYG CLE	\$750000 \$750000 \$750000 \$750000 \$750000 \$750000 \$400000 \$450000	vs WAS @ SFO @ BUF vs OAK @ CHI vs WAS vs PHI @ TEN	* * * * * *	3 3 6 25 3 12 0	Philip Rivers Ray Rice Leon Washington Ricky Williams Vincent Jackson Matt Jones Derrick Mason Kevin Boss Phil Dawson	RB RB WR WR TE K	BAL NYJ MIA SDG JAC BAL NYG CLE	\$750000 @ DAL \$750000 @ SEA \$750000 @ KAN \$750000 @ TAM \$750000 @ SIND \$750000 @ DAL \$400000 vs CAR \$450000 vs CIN	* *	0 1 17 16 0 12 10
Daunte Culpepper QB DET \$1000000 vs MIN 23 Daunte Culpepper QB DET \$1000000 vs NOR 0 BenJarvus Green-Ellis RB NWE \$750000 @ SEA 0 BenJarvus Green-Ellis RB NWE \$750000 vs ARI 0 Chester Taylor RB MIN \$750000 @ DET 11 Chester Taylor RB MIN \$750000 vs ATL 2 Edgerrin James RB ARI \$750000 @ PIT 1 Edgerrin James RB ARI \$750000 @ NWE 1 Miles Austin WR DAL \$750000 @ PIT 0 Miles Austin WR DAL \$750000 ws BAL 0 Devery Henderson WR NOR \$750000 ws ATL 7 Devery Henderson WR NOR \$750000 @ DET 9 Roy Williams WR DAL \$750000 @ PIT 1 Roy Williams WR DAL	Philip Rivers Ray Rice Leon Washington Ricky Williams Vincent Jackson Matt Jones Derrick Mason Kevin Boss	RB RB WR WR WR TE K	BAL NYJ MIA SDG JAC BAL NYG CLE NYJ	\$750000 \$750000 \$750000 \$750000 \$750000 \$750000 \$400000 \$450000	vs WAS @ SFO @ BUF vs OAK @ CHI vs WAS vs PHI @ TEN @ SFO	* * * * * *	3 3 6 25 3 12 0 10 50	Philip Rivers Ray Rice Leon Washington Ricky Williams Vincent Jackson Matt Jones Derrick Mason Kevin Boss Phil Dawson New York Jets	RB RB WR WR WR TE K	BAL NYJ MIA SDG JAC BAL NYG CLE NYJ	\$750000 @ DAL \$750000 @ SEA \$750000 @ KAN \$750000 @ TAM \$750000 @ DAL \$400000 vs CAR \$450000 vs CIN \$500000 @ SEA	* *	0 1 17 16 0 12 10 0 41
BenJarvus Green-Ellis RB NWE \$750000 @ SEA 0 BenJarvus Green-Ellis RB NWE \$750000 vs ARI 0 Chester Taylor RB MIN \$750000 @ DET 11 Chester Taylor RB MIN \$750000 vs ATL 2 Edgerrin James RB ARI \$750000 vs STL 1 Edgerrin James RB ARI \$750000 @ NWE 1 Miles Austin WR DAL \$750000 @ PIT 0 Miles Austin WR DAL \$750000 ws BAL 0 Devery Henderson WR NOR \$750000 @ PIT 7 Devery Henderson WR NOR \$750000 @ DET 9 Roy Williams WR DAL \$750000 @ PIT 1 Roy Williams WR DAL \$750000 ws BAL 1 Donte' Stallworth WR CLE \$750000 @ TEN 1 Donte' Stallworth WR CLE	Philip Rivers Ray Rice Leon Washington Ricky Williams Vincent Jackson Matt Jones Derrick Mason Kevin Boss Phil Dawson New York Jets	RB RB WR WR TE K D/ST HC	BAL NYJ MIA SDG JAC BAL NYG CLE NYJ ATL	\$750000 \$750000 \$750000 \$750000 \$750000 \$750000 \$400000 \$450000 \$500000	vs WAS @ SFO @ BUF vs OAK @ CHI vs WAS vs PHI @ TEN @ SFO @ NOR	* * * * * *	3 3 6 25 3 12 0 10 50	Philip Rivers Ray Rice Leon Washington Ricky Williams Vincent Jackson Matt Jones Derrick Mason Kevin Boss Phil Dawson New York Jets Mike Smith	RB RB WR WR TE K D/ST HC	BAL NYJ MIA SDG JAC BAL NYG CLE NYJ ATL	\$750000 @ DAL \$750000 @ SEA \$750000 @ KAN \$750000 @ TAM \$750000 @ DAL \$400000 vs CAR \$450000 vs CIN \$500000 @ SEA \$650000 @ MIN	* *	0 1 17 16 0 12 10 0 41
Chester Taylor RB MIN \$750000 @ DET 11 Chester Taylor RB MIN \$750000 watch 2 Edgerrin James RB ARI \$750000 vs STL 1 Edgerrin James RB ARI \$750000 @ NWE 1 Miles Austin WR DAL \$750000 vs ATL 7 Devery Henderson WR DAL \$750000 ws BAL 0 Devery Henderson WR NOR \$750000 ws ATL 7 Devery Henderson WR NOR \$750000 ws BAL 0 Porty Williams WR DAL \$750000 @ PIT 1 Roy Williams WR DAL \$750000 ws BAL 1 Donte' Stallworth WR CLE \$750000 @ TEN 1 Donte' Stallworth WR CLE \$750000 vs CIN 0 Zach Miller TE OAK \$400000 @ SDG 6 Zach Miller TE PH \$500000	Philip Rivers Ray Rice Leon Washington Ricky Williams Vincent Jackson Matt Jones Derrick Mason Kevin Boss Phil Dawson New York Jets Mike Smith	RB RB RB WR WR TE K D/ST HC QB	BAL NYJ MIA SDG JAC BAL NYG CLE NYJ ATL OAK	\$750000 \$750000 \$750000 \$750000 \$750000 \$750000 \$400000 \$4500000 \$650000 \$1000000	vs WAS @ SFO @ BUF vs OAK @ CHI vs WAS vs PHI @ TEN @ SFO @ NOR @ SDG	* * * * * *	3 3 6 25 3 12 0 10 50 -6	Philip Rivers Ray Rice Leon Washington Ricky Williams Vincent Jackson Matt Jones Derrick Mason Kevin Boss Phil Dawson New York Jets Mike Smith JaMarcus Russell	RB RB RB WR WR TE K D/ST HC QB	BAL NYJ MIA SDG JAC BAL NYG CLE NYJ ATL OAK	\$750000 @ DAL \$750000 @ SEA \$750000 @ KAN \$750000 @ TAM \$750000 @ DAL \$400000 vs CIN \$450000 vs CIN \$500000 @ SEA \$650000 @ MIN \$1000000 vs HOU	* *	0 1 17 16 0 12 10 0 41 12 26
Edgerrin James RB ARI \$750000 vs STL 1 Edgerrin James RB ARI \$750000 @ NWE 1 Miles Austin WR DAL \$750000 @ PIT 0 Miles Austin WR DAL \$750000 ws BAL 0 Devery Henderson WR NOR \$750000 ws ATL 7 Devery Henderson WR NOR \$750000 @ DET 9 Roy Williams WR DAL \$750000 ws BAL 1 Nonte' Stallworth WR DAL \$750000 ws BAL 1 Donte' Stallworth WR CLE \$750000 @ TEN 1 Donte' Stallworth WR CLE \$750000 vs CIN 0 Zach Miller TE OAK \$400000 @ SDG 6 Zach Miller TE OAK \$400000 ws HOU 7 L.J. Smith TE PHI \$500000 ws NWE 3 Olindo Mare K SEA \$4500000	Philip Rivers Ray Rice Leon Washington Ricky Williams Vincent Jackson Matt Jones Derrick Mason Kevin Boss Phil Dawson New York Jets Mike Smith JaMarcus Russell	RB RB RB WR WR TE K D/ST HC QB	BAL NYJ MIA SDG JAC BAL NYG CLE NYJ ATL OAK ARI DET	\$750000 \$750000 \$750000 \$750000 \$750000 \$750000 \$400000 \$450000 \$650000 \$1000000	vs WAS @ SFO @ BUF vs OAK @ CHI vs WAS vs PHI @ TEN @ SFO @ SPO ws STL	* * * * * *	3 3 6 25 3 12 0 10 50 -6 -2 0 23	Philip Rivers Ray Rice Leon Washington Ricky Williams Vincent Jackson Matt Jones Derrick Mason Kevin Boss Phil Dawson New York Jets Mike Smith JaMarcus Russell Matt Leinart	RB RB RB WR WR TE K D/ST HC QB QB	BAL NYJ MIA SDG JAC BAL NYG CLE NYJ ATL OAK ARI DET	\$750000 @ DAL \$750000 @ SEA \$750000 @ KAN \$750000 @ TAM \$750000 @ DAL \$400000 vs CAR \$450000 vs CIN \$500000 @ SEA \$650000 @ MIN \$1000000 vs HOU \$1000000 @ NWE	* *	0 1 17 16 0 12 10 0 41 12 26 12 0
Miles Austin WR DAL \$750000 @ PIT 0 Miles Austin WR DAL \$750000 vs BAL 0 Devery Henderson WR NOR \$750000 vs ATL 7 Devery Henderson WR NOR \$750000 @ DET 9 Roy Williams WR DAL \$750000 @ PIT 1 Roy Williams WR DAL \$750000 vs BAL 1 Donte' Stallworth WR CLE \$750000 @ TEN 1 Donte' Stallworth WR CLE \$750000 vs CIN 0 Zach Miller TE OAK \$400000 @ SDG 6 Zach Miller TE OAK \$400000 vs HOU 7 L.J. Smith TE PHI \$500000 @ NYG 4 L.J. Smith TE PHI \$500000 WAS 4 Olindo Mare K SEA \$450000 vs NWE 3 Olindo Mare K SEA \$450000 vs PHI<	Philip Rivers Ray Rice Leon Washington Ricky Williams Vincent Jackson Matt Jones Derrick Mason Kevin Boss Phil Dawson New York Jets Mike Smith JaMarcus Russell Matt Leinart Daunte Culpepper BenJarvus Green-Ellis	RB RB RB WR WR TE K D/ST HC QB QB RB	BAL NYJ MIA SDG JAC BAL NYG CLE NYJ ATL OAK ARI DET NWE	\$750000 \$750000 \$750000 \$750000 \$750000 \$400000 \$450000 \$650000 \$1000000 \$1000000 \$750000	VS WAS @ SFO @ BUF VS OAK @ CHI VS WAS VS PHI @ TEN @ SFO @ NOR @ SDG VS STL VS MIN @ SEA	* * * * * *	3 3 6 25 3 12 0 10 50 -6 -2 0 23	Philip Rivers Ray Rice Leon Washington Ricky Williams Vincent Jackson Matt Jones Derrick Mason Kevin Boss Phil Dawson New York Jets Mike Smith JaMarcus Russell Matt Leinart Daunte Culpepper BenJarvus Green-Ellis	RB RB RB WR WR TE K D/ST HC QB QB RB	BAL NYJ MIA SDG JAC BAL NYG CLE NYJ ATL OAK ARI DET NWE	\$750000 @ DAL \$750000 @ SEA \$750000 @ KAN \$750000 @ TAM \$750000 ws IND \$750000 ws CAR \$4500000 vs CAR \$4500000 ws CIN \$500000 WS EA \$650000 @ MIN \$1000000 ws HOU \$1000000 ws NOR \$750000 vs ARI	* *	0 1 17 16 0 12 10 0 41 12 26 12 0
Devery Henderson WR NOR \$750000 vs ATL 7 Devery Henderson WR NOR \$750000 © DET 9 Roy Williams WR DAL \$750000 © PIT 1 Roy Williams WR DAL \$750000 vs BAL 1 Donte' Stallworth WR CLE \$750000 © TEN 1 Donte' Stallworth WR CLE \$750000 vs CIN 0 Zach Miller TE OAK \$400000 © SDG 6 Zach Miller TE OAK \$400000 vs HOU 7 L.J. Smith TE PHI \$500000 © WAS 4 Olindo Mare K SEA \$450000 vs NVJ 8 Washington Redskins D/ST WAS \$500000 © BAL 41 Washington Redskins D/ST WAS \$500000 vs PHI 44	Philip Rivers Ray Rice Leon Washington Ricky Williams Vincent Jackson Matt Jones Derrick Mason Kevin Boss Phil Dawson New York Jets Mike Smith JaMarcus Russell Matt Leinart Daunte Culpepper BenJarvus Green-Ellis Chester Taylor	RB RB RB WR WR TE K D/ST HC QB QB RB RB	BAL NYJ MIA SDG JAC BAL NYG CLE NYJ ATL OAK ARI DET NWE MIN	\$750000 \$750000 \$750000 \$750000 \$750000 \$750000 \$400000 \$450000 \$650000 \$1000000 \$1000000 \$750000 \$750000	VS WAS @ SFO @ BUF VS OAK @ CHI VS WAS VS PHI @ TEN @ SFO @ SOG VS STL VS MIN W SEA @ DET	* * * * * *	3 3 6 25 3 12 0 10 50 -6 -2 0 23 0	Philip Rivers Ray Rice Leon Washington Ricky Williams Vincent Jackson Matt Jones Derrick Mason Kevin Boss Phil Dawson New York Jets Mike Smith JaMarcus Russell Matt Leinart Daunte Culpepper BenJarvus Green-Ellis Chester Taylor	RB RB RB WR WR TE K D/ST HC QB QB RB RB	BAL NYJ MIA SDG JAC BAL NYG CLE NYJ ATL OAK ARI DET NWE MIN	\$750000 @ DAL \$750000 @ SEA \$750000 @ KAN \$750000 @ TAM \$750000 @ DAL \$400000 vs CIN \$500000 @ SEA \$650000 @ MIN \$1000000 vs HOU \$1000000 @ NWE \$1000000 vs NOR \$750000 vs ARI \$750000 vs ATL	* *	0 1 17 16 0 12 10 0 41 12 26 12 0 0
Roy Williams WR DAL \$750000 @ PIT 1 Roy Williams WR DAL \$750000 vs BAL 1 Donte' Stallworth WR CLE \$750000 @ TEN 1 Donte' Stallworth WR CLE \$750000 vs CIN 0 Zach Miller TE OAK \$400000 @ SDG 6 Zach Miller TE OAK \$400000 vs HOU 7 L.J. Smith TE PHI \$500000 @ NYG 4 L.J. Smith TE PHI \$500000 @ WAS 4 Olindo Mare K SEA \$450000 vs NVJ 8 Washington Redskins D/ST WAS \$500000 @ BAL 41 Washington Redskins D/ST WAS \$500000 vs PHI 44	Philip Rivers Ray Rice Leon Washington Ricky Williams Vincent Jackson Matt Jones Derrick Mason Kevin Boss Phil Dawson New York Jets Mike Smith JaMarcus Russell Matt Leinart Daunte Culpepper BenJarvus Green-Ellis Chester Taylor Edgerrin James	RB RB RB WR WR TE K D/ST HC QB QB RB RB RB	BAL NYJ MIA SDG JAC BAL NYG CLE NYJ ATL OAK ARI DET NWE MIN ARI	\$750000 \$750000 \$750000 \$750000 \$750000 \$750000 \$450000 \$650000 \$1000000 \$1000000 \$750000 \$750000 \$750000	vs WAS @ SFO @ BUF vs OAH vs WAS vs PHI @ TEN @ SFO @ SDG vs STL vs MIN @ SEA ws STL vs STL vs STL	* * * * *	3 3 6 25 3 12 0 10 50 -6 -2 0 23 0	Philip Rivers Ray Rice Leon Washington Ricky Williams Vincent Jackson Matt Jones Derrick Mason Kevin Boss Phil Dawson New York Jets Mike Smith JaMarcus Russell Matt Leinart Daunte Culpepper BenJarvus Green-Ellis Chester Taylor Edgerrin James	RB RB RB WR WR TE K D/ST HC QB QB RB RB RB	BAL NYJ MIA SDG JAC BAL NYG CLE NYJ ATL OAK ARI DET NWE MIN ARI	\$750000 @ DAL \$750000 @ SEA \$750000 @ KAN \$750000 @ TAM \$750000 @ DAL \$400000 vs CIN \$400000 vs CIN \$500000 @ SEA \$650000 @ MIN \$1000000 vs HOU \$1000000 vs NOR \$750000 vs ARI \$750000 ws NWE	* *	0 1 17 16 0 12 10 0 41 12 26 12 0 0
Donte' Stallworth WR CLE \$750000 @ TEN 1 Donte' Stallworth WR CLE \$750000 vs CIN 0 Zach Miller TE OAK \$400000 @ SDG 6 Zach Miller TE OAK \$400000 vs HOU 7 L.J. Smith TE PHI \$500000 @ WAS 4 L.J. Smith TE PHI \$500000 @ WAS 4 Olindo Mare K SEA \$450000 vs NYJ 8 Washington Redskins D/ST WAS \$500000 vs PHI 44	Philip Rivers Ray Rice Leon Washington Ricky Williams Vincent Jackson Matt Jones Derrick Mason Kevin Boss Phil Dawson New York Jets Mike Smith JaMarcus Russell Matt Leinart Daunte Culpepper BenJarvus Green-Ellis Chester Taylor Edgerrin James Miles Austin	RB RB RB WR WR TE K D/ST HC QB QB RB RB RB RB WR	BAL NYJ MIA SDG JAC BAL NYG CLE NYJ ATL OAK ARI DET NWE MIN ARI DAL	\$750000 \$750000 \$750000 \$750000 \$750000 \$750000 \$450000 \$650000 \$1000000 \$1000000 \$750000 \$750000 \$750000	vs WAS @ SFO @ BUF vs OAK @ CHI vs WAS vs PHI @ TEN @ SFO @ NOR @ SPI vs MIN @ SEA @ DET ws MIN @ SEA @ DET @ PIT	* * * * *	3 3 6 25 3 12 0 10 50 -6 -2 0 23 0 11	Philip Rivers Ray Rice Leon Washington Ricky Williams Vincent Jackson Matt Jones Detrick Mason Kevin Boss Phil Dawson New York Jets Mike Smith JaMarcus Russell Matt Leinart Daunte Culpepper BenJarvus Green-Ellis Chester Taylor Edgerrin James Miles Austin	RB RB RB WR WR TE K D/ST HC QB QB RB RB RB RB WR	BAL NYJ MIA SDG JAC BAL NYG CLE NYJ ATL OAK ARI DET NWE MIN ARI DAL	\$750000 @ DAL \$750000 @ SEA \$750000 @ KAN \$750000 @ TAM \$750000 @ DAL \$400000 vs CAR \$450000 @ SEA \$650000 @ MIN \$1000000 vs HOU \$1000000 vs NOR \$750000 vs ARI \$750000 vs ATL \$750000 ws BAL	* *	0 1 17 16 0 12 10 0 41 12 26 12 0 0 2
Zach Miller TE OAK \$400000 @ SDG 6 Zach Miller TE OAK \$400000 vs HOU 7 L.J. Smith TE PHI \$500000 @ NYG 4 L.J. Smith TE PHI \$500000 @ WAS 4 Olindo Mare K SEA \$450000 vs NYJ 8 Washington Redskins D/ST WAS \$500000 @ BAL 41 Washington Redskins D/ST WAS \$500000 vs PHI 44	Philip Rivers Ray Rice Leon Washington Ricky Williams Vincent Jackson Matt Jones Derrick Mason Kevin Boss Phil Dawson New York Jets Mike Smith JaMarcus Russell Matt Leinart Daunte Culpepper BenJarvus Green-Ellis Chester Taylor Edgerrin James Miles Austin Devery Henderson	RB RB RB WR WR TE K D/ST HC QB QB RB RB RB RB RB WR WR	BAL NYJ MIA SDG JAC BAL NYG CLE NYJ ATL OAK ARI DET NWE MIN ARI DAL NOR	\$750000 \$750000 \$750000 \$750000 \$750000 \$400000 \$650000 \$1000000 \$1000000 \$750000 \$750000 \$750000 \$750000	vs WAS @ SFO @ BUF W BUF W CHI VS WAS VS PHI @ TSFO @ NOR @ SFO @ NOR @ SDG VS STI W SEA @ DET VS STL VS ATL	* * * * *	3 3 6 25 3 12 0 10 50 -6 -2 0 23 0 11 1	Philip Rivers Ray Rice Leon Washington Ricky Williams Vincent Jackson Matt Jones Derrick Mason Kevin Boss Phil Dawson New York Jets Mike Smith JaMarcus Russell Matt Leinart Daunte Culpepper BenJarvus Green-Ellis Chester Taylor Edgerrin James Miles Austin Devery Henderson	RB RB RB WR WR TE K D/ST HC QB QB RB RB RB RB RB WR WR	BAL NYJ MIA SDG JAC BAL NYG CLE NYJ ATL OAK ARI DET NWE MIN ARI DAL NOR	\$750000 @ DAL \$750000 @ SEA \$750000 @ KAN \$750000 @ TAM \$750000 @ DAL \$450000 vs CAR \$450000 vs CAR \$450000 @ SEA \$650000 @ MIN \$1000000 vs HOU \$1000000 vs HOU \$1000000 vs ARI \$750000 vs ARI \$750000 vs ATL \$750000 vs BAL \$750000 ws BAL \$750000 @ DET	* *	0 1 17 16 0 12 10 0 41 12 26 12 0 0 2 1
L.J. Smith TE PHI \$500000 @ NYG 4 L.J. Smith TE PHI \$500000 @ WAS 4 Olindo Mare K SEA \$450000 vs NWE 3 Olindo Mare K SEA \$450000 vs NYJ 8 Washington Redskins D/ST WAS \$500000 @ BAL 41 Washington Redskins D/ST WAS \$500000 vs PHI 44	Philip Rivers Ray Rice Leon Washington Ricky Williams Vincent Jackson Matt Jones Derrick Mason Kevin Boss Phil Dawson New York Jets Mike Smith JaMarcus Russell Matt Leinart Daunte Culpepper BenJarvus Green-Ellis Chester Taylor Edgerrin James Miles Austin Devery Henderson Roy Williams	RB RB RB WR WR TE K D/ST HC QB QB RB RB RB RB WR WR WR	BAL NYJ MIA SDG JAC BAL NYG CLE NYJ ATL OAK ARI DET NWE MIN ARI DAL NOR DAL	\$750000 \$750000 \$750000 \$750000 \$750000 \$400000 \$450000 \$650000 \$1000000 \$1000000 \$750000 \$750000 \$750000 \$750000 \$750000 \$750000	vs WAS @ SFO @ BUF vs OCHI vs WAS vs PHI @ TEN @ TSFO @ NOR @ SDG vs STL vs MEA @ DET vs STL @ PIT	* * * * *	3 3 6 25 3 12 0 10 50 -6 -2 0 23 0 11 1	Philip Rivers Ray Rice Leon Washington Ricky Williams Vincent Jackson Matt Jones Derrick Mason Kevin Boss Phil Dawson New York Jets Mike Smith JaMarcus Russell Matt Leinart Daunte Culpepper BenJarvus Green-Ellis Chester Taylor Edgerrin James Miles Austin Devery Henderson Roy Williams	RB RB RB WR WR TE K D/ST HC QB QB RB RB RB RB WR WR WR	BAL NYJ MIA SDG JAC BAL NYG CLE NYJ ATL OAK ARI DET NWE MIN ARI DAL NOR DAL	\$750000 @ DAL \$750000 @ SEA \$750000 @ KAN \$750000 @ TAM \$750000 ws IND \$750000 ws CAR \$450000 vs CIN \$500000 @ SEA \$650000 @ MIN \$1000000 ws HOU \$1000000 vs HOU \$1000000 vs ARI \$750000 ws ARI \$750000 ws ATL \$750000 @ NWE \$750000 ws BAL \$750000 @ DET \$750000 ws BAL	* *	0 1 17 16 0 12 10 0 41 12 26 12 0 0 2 1
Olindo Mare K SEA \$450000 vs NWE 3 Olindo Mare K SEA \$450000 vs NYJ 8 Washington Redskins D/ST WAS \$500000 @ BAL 41 Washington Redskins D/ST WAS \$500000 vs PHI 44	Philip Rivers Ray Rice Leon Washington Ricky Williams Vincent Jackson Matt Jones Derrick Mason Kevin Boss Phil Dawson New York Jets Mike Smith JaMarcus Russell Matt Leinart Daunte Culpepper BenJarvus Green-Ellis Chester Taylor Edgerrin James Miles Austin Devery Henderson Roy Williams Donte' Stallworth	RB RB RB WR WR TE K D/C QB QB RB RB WR WR WR WR	BAL NYJ MIA SDG JAC BYG CLE NYJ ATL OAK ARI DET NWE MIN ARI DOR DOR DOR DOL CLE	\$750000 \$750000 \$750000 \$750000 \$750000 \$400000 \$450000 \$650000 \$1000000 \$1000000 \$750000 \$750000 \$750000 \$750000 \$750000 \$750000 \$750000 \$750000	vs WAS @ SFO @ BUF vs OAH vs WAS vs PHI @ TEN @ TEN @ SDG vs STL vs MIN @ SDG vs STL vs MIN @ DET vs STL @ PIT ws ATL @ PIT @ TEN	* * * * *	3 3 6 25 3 12 0 10 50 -6 -2 0 23 0 11 1 0	Philip Rivers Ray Rice Leon Washington Ricky Williams Vincent Jackson Matt Jones Derrick Mason Kevin Boss Phil Dawson New York Jets Mike Smith JaMarcus Russell Matt Leinart Daunte Culpepper BenJarvus Green-Ellis Chester Taylor Edgerrin James Miles Austin Devery Henderson Roy Williams Donte' Stallworth	RB RB RB WR WR TE K D/C QB QB RB RB WR WR WR WR	BAL NYJ MIA SDG JAC BAL NYG CLE NYJ ATL OAK ARI DEL NWE MIN ARI DAL NOR DAL CLE	\$750000 @ DAL \$750000 @ SEA \$750000 @ KAN \$750000 @ TAM \$750000 @ DAL \$400000 vs CIN \$500000 @ SEA \$650000 @ MIN \$1000000 @ NWE \$1000000 vs HOU \$1000000 vs NOR \$750000 vs ARI \$750000 vs BAL \$750000 ws BAL \$750000 vs BAL \$750000 vs BAL \$750000 vs BAL \$750000 vs BAL \$750000 vs BAL \$750000 vs BAL	* *	0 1 17 16 0 12 10 0 41 12 26 12 0 0 2 1 0 9 1
Washington Redskins D/ST WAS \$500000 @ BAL 41 Washington Redskins D/ST WAS \$500000 vs PHI 44	Philip Rivers Ray Rice Leon Washington Ricky Williams Vincent Jackson Matt Jones Derrick Mason Kevin Boss Phil Dawson New York Jets Mike Smith JaMarcus Russell Matt Leinart Daunte Culpepper BenJarvus Green-Ellis Chester Taylor Edgerrin James Miles Austin Devery Henderson Roy Williams Donte' Stallworth Zach Miller	RB RB RB WR WR TE K D/ST HC QB QB RB RB RB WR WR WR WR TE	BAL NYJ MIA SDG JAC JAC NYG CLE NYG ATL OAK ARI DET NWIN ARI DAL NOR DAL NOR DAL NOR DAL	\$750000 \$750000 \$750000 \$750000 \$750000 \$750000 \$400000 \$450000 \$650000 \$1000000 \$1000000 \$750000 \$750000 \$750000 \$750000 \$750000 \$750000 \$750000 \$750000 \$750000 \$750000	vs WAS @ SFO @ BUF vs OAH vs WAS vs PHI @ TEN @ SFO @ SDG vs STL vs MIN @ SEA vs STL vs STL @ PIT vs ATL @ TEN	* * * * *	3 3 6 25 3 12 0 10 50 -6 -2 0 23 0 11 1 0 7	Philip Rivers Ray Rice Leon Washington Ricky Williams Vincent Jackson Matt Jones Derrick Mason Kevin Boss Phil Dawson New York Jets Mike Smith JaMarcus Russell Matt Leinart Daunte Culpepper BenJarvus Green-Ellis Chester Taylor Edgerrin James Miles Austin Devery Henderson Roy Williams Donte' Stallworth Zach Miller	RB RB RB WR WR TE K D/ST H QB QB RB RB RB WR WR WR WR TE	BAL NYJ MIA SDG JAC BAL NYG CLE NYJ OAK ARI DET NWIN ARI DAL NOR DAL NOR DAL OAK	\$750000 @ DAL \$750000 @ SEA \$750000 @ KAN \$750000 @ TAM \$750000 @ DAL \$400000 vs CAR \$450000 vs CIN \$500000 @ SEA \$650000 @ MIN \$1000000 vs HOU \$1000000 vs ARI \$750000 vs ARI \$750000 vs BAL \$750000 vs BAL	* *	0 1 17 16 0 12 10 0 41 12 26 12 0 0 2 1 0 9
	Philip Rivers Ray Rice Leon Washington Ricky Williams Vincent Jackson Matt Jones Derrick Mason Kevin Boss Phil Dawson New York Jets Mike Smith JaMarcus Russell Matt Leinart Daunte Culpepper BenJarvus Green-Ellis Chester Taylor Edgerrin James Miles Austin Devery Henderson Roy Williams Donte' Stallworth Zach Miller L.J. Smith	RB RB RB WR WR TE K D/ST QB QB RB RB WR WR WR WR TE TE	BAL NYJ MIA SDG JAC JAC NYG CLE NYJ ATL OAK ARI DET NWE MIRI DAL NOR DAL COAK PHI	\$750000 \$750000 \$750000 \$750000 \$750000 \$450000 \$650000 \$1000000 \$1000000 \$750000 \$750000 \$750000 \$750000 \$750000 \$750000 \$750000 \$750000 \$750000 \$750000 \$750000 \$750000 \$750000	vs WAS @ SFO @ BUF W CHI vs WAS vs PHI @ SFO @ NOR @ SFO @ NOR @ SEA @ DET vs SIL vs ATL @ PIT w ATL @ TEN ### TEN	* * * * *	3 3 6 25 3 12 0 10 50 -6 -2 0 23 0 11 1 0 7	Philip Rivers Ray Rice Leon Washington Ricky Williams Vincent Jackson Matt Jones Derrick Mason Kevin Boss Phil Dawson New York Jets Mike Smith JaMarcus Russell Matt Leinart Daunte Culpepper BenJarvus Green-Ellis Chester Taylor Edgerrin James Miles Austin Devery Henderson Roy Williams Donte' Stallworth Zach Miller L.J. Smith	RB RB RB WR WR TE K D/ST QB QB RB RB WR WR WR WR TE TE	BAL NYJ MIA SDG JAC BAL NYG CLE NYJ ATL OAK ARI DET NWE MIN ARI DAL NOR DAL NOR DAL PHI	\$750000 @ DAL \$750000 @ SEA \$750000 @ KAN \$750000 @ TAM \$750000 @ DAL \$400000 vs CAR \$450000 @ SEA \$650000 @ MIN \$1000000 vs HOU \$1000000 @ NWE \$1000000 vs ARI \$750000 vs ARI \$750000 vs BAL \$750000 vs BAL \$750000 vs BAL \$750000 vs BAL \$750000 vs CIN \$400000 vs HOU \$400000 vs HOU \$1000000 @ WAS	* *	0 1 17 16 0 12 10 0 41 12 26 12 0 0 2 1 1 0 9 1
	Philip Rivers Ray Rice Leon Washington Ricky Williams Vincent Jackson Matt Jones Derrick Mason Kevin Boss Phil Dawson New York Jets Mike Smith JaMarcus Russell Matt Leinart Daunte Culpepper BenJarvus Green-Ellis Chester Taylor Edgerrin James Miles Austin Devery Henderson Roy Williams Donte' Stallworth Zach Miller LJ. Smith Olindo Mare	RB RB WR WR TE K /ST HC QB QB RB RB WR WR TE K	BAL NYJ MIA SDC BAL NYG CLYJ ATL OAK ARI DET NOR DAL CLEK OHL SEA	\$750000 \$750000 \$750000 \$750000 \$750000 \$400000 \$450000 \$650000 \$1000000 \$1000000 \$750000 \$750000 \$750000 \$750000 \$750000 \$750000 \$750000 \$750000 \$750000 \$750000 \$750000 \$750000 \$750000 \$750000 \$750000 \$750000 \$750000 \$750000	vs WAS @ SFO @ BUF vs CHI vs WAS vs PHI @ TSFO @ NOR @ SFO @ NOR @ STL WS STL WS STL WS ATL @ PIT WS ATL WS PHI WS TEN WS STL WS	* * * * *	3 3 6 25 3 12 0 10 50 -6 -2 0 23 0 11 1 0 7	Philip Rivers Ray Rice Leon Washington Ricky Williams Vincent Jackson Matt Jones Derrick Mason Kevin Boss Phil Dawson New York Jets Mike Smith JaMarcus Russell Matt Leinart Daunte Culpepper BenJarvus Green-Ellis Chester Taylor Edgerrin James Miles Austin Devery Henderson Roy Williams Donte' Stallworth Zach Miller L.J. Smith Olindo Mare	RB RB WR WR TE K /ST HC QB QB RB RB WR WR TE K	BAL NYJ MIA SDG JAC BAL NYG CLE NYJ ATL OAK ARI DET NWE MIN ARI DAL CLE OAK SCA SCA SCA SCA SCA SCA SCA SCA SCA SCA	\$750000 @ DAL \$750000 @ SEA \$750000 @ KAN \$750000 @ KAN \$750000 @ SEA \$400000 vs CAR \$450000 @ SEA \$650000 @ MIN \$1000000 ws HOU \$1000000 vs HOU \$1000000 vs ARI \$750000 vs ARI \$750000 vs ARI \$750000 vs BAL \$750000 vs BAL \$750000 vs BAL \$750000 vs BAL \$750000 vs CIN \$750000 vs CIN \$750000 vs BAL \$750000 vs BAL \$750000 vs CIN \$750000 vs HOU \$7500000 @ WAS \$7500000 @ WAS	* *	0 1 17 16 0 12 10 0 41 12 26 12 0 0 2 1 0 9 1
\$17800000	Philip Rivers Ray Rice Leon Washington Ricky Williams Vincent Jackson Matt Jones Derrick Mason Kevin Boss Phil Dawson New York Jets Mike Smith JaMarcus Russell Matt Leinart Daunte Culpepper BenJarvus Green-Ellis Chester Taylor Edgerrin James Miles Austin Devery Henderson Roy Williams Donte' Stallworth Zach Miller L.J. Smith	RB RB RB WR WR TE K DOST HC QB QB RB RB WR WR TE TE K D/ST	BAL NYJ MIA SDC BAL SDC BAL SDC CLYJ ATL OAK ARI DEVE MIN ARI DAOR DAOR DAOR DAOR DAOR DAOR DAOR DAOR	\$750000 \$750000 \$750000 \$750000 \$750000 \$400000 \$450000 \$650000 \$1000000 \$1000000 \$750000 \$750000 \$750000 \$750000 \$750000 \$750000 \$750000 \$750000 \$750000 \$750000 \$750000 \$750000 \$750000 \$750000 \$750000 \$750000 \$750000	vs WAS @ SFO @ BUF vs CHI vs WAS vs PHI @ TEN @ SFO @ STL vs MINA @ DET vs STL @ PITL @ TEN @ SDG @ NOR @ SDG vs STL vs MINA @ DET vs STL @ PITL @ SDG @ NYWE @ SNWE @ BAL	* * * * *	3 3 6 25 3 12 0 10 50 -6 -2 0 23 0 11 1 0 7 1	Philip Rivers Ray Rice Leon Washington Ricky Williams Vincent Jackson Matt Jones Derrick Mason Kevin Boss Phil Dawson New York Jets Mike Smith JaMarcus Russell Matt Leinart Daunte Culpepper BenJarvus Green-Ellis Chester Taylor Edgerrin James Miles Austin Devery Henderson Roy Williams Donte' Stallworth Zach Miller L.J. Smith Olindo Mare Washington Redskins	RB RB RB WR WR TE K DOST HC QB QB RB RB WR WR TE TE K D/ST	BAL NYJ MIA SDG JAC BAL NYG CLE NYJ ATL OAK ARI DEL NOR DAL NOR DAL CLE OAK PHI SEA WAS	\$750000 @ DAL \$750000 @ SEA \$750000 @ KAN \$750000 @ TAM \$750000 @ DAL \$400000 vs CAR \$450000 @ SEA \$650000 @ MIN \$1000000 @ NWE \$1000000 vs HOU \$1000000 vs NOR \$750000 vs ATL \$750000 WS ATL \$750000 WS BAL \$750000 WS BAL \$750000 vs BAL \$750000 vs HOU \$1000000 WS BAL \$750000 WS BAL \$750000 WS BAL \$750000 WS HOU \$1000000 vs HOU \$1000000 vs HOU \$1000000 WS WS SAN \$7500000 WS	* *	0 1 17 16 0 12 10 0 41 12 26 12 0 0 2 1 0 9 1

www.rtsports.com Rosters by Week 16-Mar-2009 12:48 PM Eastern

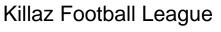
Jimi Hendrix 187

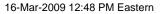
Playoff Week 3

Philip Rivers	QB	SDG	\$1000000	vs DEN	*	29
Ricky Williams	RB	MIA	\$750000	@ NYJ	*	7
Leon Washington	RB	NYJ	\$750000	vs MIA	*	16
Ray Rice	RB	BAL	\$750000	vs JAC	*	0
Derrick Mason	WR	BAL	\$750000	vs JAC	*	7
Matt Jones	WR	JAC	\$750000	@ BAL	*	0
Vincent Jackson	WR	SDG	\$750000	vs DEN	*	7
Kevin Boss	TE	NYG	\$400000	@ MIN	*	0
Phil Dawson	K	CLE	\$450000	@ PIT	*	-1
New York Jets	D/ST	NYJ	\$500000	vs MIA	*	40
Mike Smith	HC	ATL	\$650000	vs STL	*	12
Daunte Culpepper	QB	DET	\$1000000	@ GNB		0
Matt Leinart	QB	ARI	\$1000000	vs SEA		8
JaMarcus Russell	QB	OAK	\$1000000	@ TAM		20
Edgerrin James	RB	ARI	\$750000	vs SEA		17
Chester Taylor	RB	MIN	\$750000	vs NYG		2
BenJarvus Green-Ellis	RB	NWE	\$750000	@ BUF		0
Donte' Stallworth	WR	CLE	\$750000	@ PIT		1
Roy Williams	WR	DAL	\$750000	@ PHI		0
Devery Henderson	WR	NOR	\$750000	vs CAR		2
Miles Austin	WR	DAL	\$750000	@ PHI		0
L.J. Smith	TE	PHI	\$500000	vs DAL		0
Zach Miller	TE	OAK	\$400000	@ TAM		3
Olindo Mare	K	SEA	\$450000	@ ARI		0
Washington Redskins	D/ST	WAS	\$500000	@ SFO		30
Andy Reid	HC	PHI	\$200000	vs DAL		12
			\$17800000			



Week 1							Week 3					
Marc Bulger	QB	STL	\$1000000	@ PHI	*	9	Marc Bulger	QB	STL	\$1000000 @ SEA	*	13
Clinton Portis	RB	WAS	\$750000	@ NYG	*	12	Clinton Portis	RB	WAS	\$750000 vs ARI	*	21
LenDale White	RB	TEN	\$750000	vs JAC	*	17	LenDale White	RB	TEN	\$750000 vs HOU	*	27
Darren McFadden	RB	OAK	\$750000	vs DEN	*	6	Darren McFadden	RB	OAK	\$750000 @ BUF	*	6
Randy Moss	WR	NWE	\$750000	vs KAN	*	19	Randy Moss	WR	NWE	\$750000 vs MIA	*	2
Drew Bennett	WR	STL	\$750000		*	0	Anquan Boldin	WR	ARI	\$750000 @ WAS	*	8
Anquan Boldin	WR	ARI	\$750000		*	8	Reggie Williams	WR	JAC	\$750000 @ IND	*	1
Tony Gonzalez	TE	KAN	\$500000		*	5	Tony Gonzalez	TE	KAN	\$500000 @ ATL	*	3
Robbie Gould	K	CHI	\$450000		*	10	Robbie Gould	K	CHI	\$450000 vs TAM	*	11
Tampa Bay Buccaneers	D/ST	TAM	\$500000		*	49	Tampa Bay Buccaneers	D/ST	TAM	\$500000 @ CHI	*	69
Jack Del Rio	HC	JAC	\$200000		*	-6	Romeo Crennel	HC	CLE	\$650000 @ BAL	*	-6
Josh McCown	QB	CAR	\$1000000			0	Gus Frerotte	QB	MIN	\$1000000 vs CAR		17
Kyle Orton	QB	CHI	\$1000000			12	Josh McCown	QB	CAR	\$1000000 @ MIN		0
Ron Dayne	RB	HOU	\$750000			0	Kyle Orton	QB	CHI	\$1000000 vs TAM		30
Kenny Watson Adrian Peterson	RB RB	CIN	\$750000 \$750000			1 0	Ron Dayne	RB RB	HOU	\$750000 @ TEN \$750000 @ NYG		0
Reggie Williams	WR	JAC	\$750000	_		1	Kenny Watson Adrian Peterson	RB	CHI	\$750000 @ NYG \$750000 vs TAM		0
Reggie Brown	WR	PHI	\$750000	_		0	Drew Bennett	WR	STL	\$750000 VS TAW \$750000 @ SEA		0
Ted Ginn Jr.	WR	MIA	\$750000			1	Reggie Brown	WR	PHI	\$750000 @ SEA \$750000 vs PIT		0
Devin Thomas	WR	WAS	\$750000			0	Ted Ginn Jr.	WR	MIA	\$750000 V3111 \$750000 @ NWE		4
Desmond Clark	TE	CHI	\$500000			4	Devin Thomas	WR	WAS	\$750000 © 14112		1
Ben Utecht	ΤĒ	CIN	\$400000			1	Desmond Clark	TE	CHI	\$500000 vs TAM		Ö
Mike Nugent	ĸ	NYJ	\$450000			-i	Ben Utecht	TE	CIN	\$400000 @ NYG		Õ
Carolina Panthers	D/ST		\$500000			37	Sebastian Janikowski	K	OAK	\$450000 @ BUF		12
Herman Edwards	HC	KAN	\$200000			-6	Carolina Panthers		CAR	\$500000 @ MIN		39
			\$16450000				Jack Del Rio	HC	JAC	\$200000 @ IND		12
										\$17900000		
Week 2							10/ 1 4					
	QB	STL	\$1000000	vs NYG	*	17	Week 4					
Marc Bulger	QB RB	STL OAK	\$1000000 \$750000		*	17 28		QB	CHI	\$1000000 vs PHI	*	19
			\$1000000 \$750000 \$750000	@ KAN	* *	17 28 18	Week 4 Kyle Orton Darren McFadden	QB RB	CHI OAK	\$1000000 vs PHI \$750000 vs SDG	*	19 4
Marc Bulger Darren McFadden	RB	OAK	\$750000	@ KAN @ CIN	* * *	28	Kyle Orton				* * *	
Marc Bulger Darren McFadden LenDale White	RB RB	OAK TEN	\$750000 \$750000	@ KAN @ CIN vs NOR	* * * *	28 18	Kyle Orton Darren McFadden	RB	OAK	\$750000 vs SDG		4
Marc Bulger Darren McFadden LenDale White Clinton Portis	RB RB RB	OAK TEN WAS	\$750000 \$750000 \$750000 \$750000 \$750000	@ KAN @ CIN vs NOR vs BUF vs MIA	* * * * *	28 18 25 3 37	Kyle Orton Darren McFadden LenDale White	RB RB	OAK TEN	\$750000 vs SDG \$750000 vs MIN		4 13 22 2
Marc Bulger Darren McFadden LenDale White Clinton Portis Reggie Williams Anquan Boldin Randy Moss	RB RB RB WR WR	OAK TEN WAS JAC ARI NWE	\$750000 \$750000 \$750000 \$750000 \$750000 \$750000	@ KAN @ CIN vs NOR vs BUF vs MIA @ NYJ	* * * * * *	28 18 25 3 37 2	Kyle Orton Darren McFadden LenDale White Clinton Portis	RB RB RB WR WR	OAK TEN WAS NOR JAC	\$750000 vs SDG \$750000 vs MIN \$750000 @ DAL \$750000 vs SFO \$750000 vs HOU		4 13 22 2 4
Marc Bulger Darren McFadden LenDale White Clinton Portis Reggie Williams Anquan Boldin Randy Moss Tony Gonzalez	RB RB RB WR WR TE	OAK TEN WAS JAC ARI NWE KAN	\$750000 \$750000 \$750000 \$750000 \$750000 \$750000 \$500000	@ KAN @ CIN vs NOR vs BUF vs MIA @ NYJ vs OAK	* * * * * *	28 18 25 3 37 2 9	Kyle Orton Darren McFadden LenDale White Clinton Portis David Patten Reggie Williams Anquan Boldin	RB RB RB WR WR	OAK TEN WAS NOR JAC ARI	\$750000 vs SDG \$750000 vs MIN \$750000 @ DAL \$750000 vs SFO \$750000 vs HOU \$750000 @ NYJ		4 13 22 2 4 19
Marc Bulger Darren McFadden LenDale White Clinton Portis Reggie Williams Anquan Boldin Randy Moss Tony Gonzalez Robbie Gould	RB RB RB WR WR TE K	OAK TEN WAS JAC ARI NWE KAN CHI	\$750000 \$750000 \$750000 \$750000 \$750000 \$750000 \$500000 \$450000	@ KAN @ CIN vs NOR vs BUF vs MIA @ NYJ vs OAK @ CAR	* * * * * * * *	28 18 25 3 37 2 9 5	Kyle Orton Darren McFadden LenDale White Clinton Portis David Patten Reggie Williams Anquan Boldin Tony Gonzalez	RB RB RB WR WR TE	OAK TEN WAS NOR JAC ARI KAN	\$750000 vs SDG \$750000 vs MIN \$750000 @ DAL \$750000 vs SFO \$750000 vs HOU \$750000 @ NYJ \$500000 vs DEN		4 13 22 2 4 19
Marc Bulger Darren McFadden LenDale White Clinton Portis Reggie Williams Anquan Boldin Randy Moss Tony Gonzalez Robbie Gould Tampa Bay Buccaneers	RB RB WR WR WR TE K D/ST	OAK TEN WAS JAC ARI NWE KAN CHI TAM	\$750000 \$750000 \$750000 \$750000 \$750000 \$750000 \$500000 \$450000	@ KAN @ CIN vs NOR vs BUF vs MIA @ NYJ vs OAK @ CAR vs ATL	* * * * * * * * * *	28 18 25 3 37 2 9 5	Kyle Orton Darren McFadden LenDale White Clinton Portis David Patten Reggie Williams Anquan Boldin Tony Gonzalez Robbie Gould	RB RB RB WR WR TE K	OAK TEN WAS NOR JAC ARI KAN CHI	\$750000 vs SDG \$750000 vs MIN \$750000 @ DAL \$750000 vs SFO \$750000 vs HOU \$750000 @ NYJ \$500000 vs DEN \$450000 vs PHI		4 13 22 2 4 19 10 7
Marc Bulger Darren McFadden LenDale White Clinton Portis Reggie Williams Anquan Boldin Randy Moss Tony Gonzalez Robbie Gould Tampa Bay Buccaneers Jack Del Rio	RB RB WR WR WR TE K D/ST HC	OAK TEN WAS JAC ARI NWE KAN CHI TAM JAC	\$750000 \$750000 \$750000 \$750000 \$750000 \$750000 \$500000 \$450000 \$500000 \$200000	@ KAN @ CIN vs NOR vs BUF vs MIA @ NYJ vs OAK @ CAR vs ATL vs BUF	* * * * * * * * *	28 18 25 3 37 2 9 5 49	Kyle Orton Darren McFadden LenDale White Clinton Portis David Patten Reggie Williams Anquan Boldin Tony Gonzalez Robbie Gould Tampa Bay Buccaneers	RB RB WR WR TE K D/ST	OAK TEN WAS NOR JAC ARI KAN CHI TAM	\$750000 vs SDG \$750000 vs MIN \$750000 @ DAL \$750000 vs SFO \$750000 ws HOU \$750000 @ NYJ \$500000 vs DEN \$450000 vs PHI \$500000 vs GNB	* * * * * * * * *	4 13 22 2 4 19 10 7 64
Marc Bulger Darren McFadden LenDale White Clinton Portis Reggie Williams Anquan Boldin Randy Moss Tony Gonzalez Robbie Gould Tampa Bay Buccaneers Jack Del Rio Kyle Orton	RB RB WR WR TE K D/ST HC QB	OAK TEN WAS JAC ARI NWE KAN CHI TAM JAC CHI	\$750000 \$750000 \$750000 \$750000 \$750000 \$750000 \$500000 \$450000 \$500000 \$200000	@ KAN @ CIN vs NOR vs BUF vs MIA @ NYJ vs OAK @ CAR vs ATL vs BUF @ CAR	* * * * * * * * *	28 18 25 3 37 2 9 5 49 -6	Kyle Orton Darren McFadden LenDale White Clinton Portis David Patten Reggie Williams Anquan Boldin Tony Gonzalez Robbie Gould Tampa Bay Buccaneers Jack Del Rio	RB RB WR WR WR TE K D/ST HC	OAK TEN WAS NOR JAC ARI KAN CHI TAM JAC	\$750000 vs SDG \$750000 vs MIN \$750000 @ DAL \$750000 vs SFO \$750000 vs HOU \$750000 vs DEN \$450000 vs PHI \$500000 vs GNB \$200000 vs HOU		4 13 22 2 4 19 10 7 64 12
Marc Bulger Darren McFadden LenDale White Clinton Portis Reggie Williams Anquan Boldin Randy Moss Tony Gonzalez Robbie Gould Tampa Bay Buccaneers Jack Del Rio Kyle Orton Josh McCown	RB RB WR WR TE K D/ST HC QB QB	OAK TEN WAS JAC ARI NWE KAN CHI TAM JAC CHI CAR	\$750000 \$750000 \$750000 \$750000 \$750000 \$750000 \$500000 \$450000 \$200000 \$1000000	@ KAN @ CIN vs NOR vs BUF vs MIA @ NYJ vs OAK @ CAR vs ATL vs BUF @ CAR vs CHI	* * * * * * * * *	28 18 25 3 37 2 9 5 49 -6 11	Kyle Orton Darren McFadden LenDale White Clinton Portis David Patten Reggie Williams Anquan Boldin Tony Gonzalez Robbie Gould Tampa Bay Buccaneers Jack Del Rio Marc Bulger	RB RB WR WR TE K D/ST HC QB	OAK TEN WAS NOR JAC ARI KAN CHI TAM JAC STL	\$750000 vs SDG \$750000 vs MIN \$750000 vs SFO \$750000 vs SFO \$750000 vs HOU \$750000 vs DEN \$450000 vs PHI \$500000 vs GNB \$200000 vs HOU \$1000000 vs BUF	* * * * * * * * *	4 13 22 2 4 19 10 7 64 12 0
Marc Bulger Darren McFadden LenDale White Clinton Portis Reggie Williams Anquan Boldin Randy Moss Tony Gonzalez Robbie Gould Tampa Bay Buccaneers Jack Del Rio Kyle Orton Josh McCown Adrian Peterson	RB RB WR WR TE K D/ST HC QB RB	OAK TEN WAS JAC ARI NWE KAN CHI TAM JAC CHI CAR CHI	\$750000 \$750000 \$750000 \$750000 \$750000 \$750000 \$500000 \$450000 \$200000 \$1000000 \$750000	@ KAN @ CIN vs NOR vs BUF vs MIA @ NYJ vs OAK @ CAR vs ATL vs BUF @ CAR vs CHI @ CAR	* * * * * * * * *	28 18 25 3 37 2 9 5 49 -6 11 0	Kyle Orton Darren McFadden LenDale White Clinton Portis David Patten Reggie Williams Anquan Boldin Tony Gonzalez Robbie Gould Tampa Bay Buccaneers Jack Del Rio Marc Bulger Gus Frerotte	RB RB WR WR TE K D/ST HC QB QB	OAK TEN WAS NOR JAC ARI KAN CHI TAM JAC STL MIN	\$750000 vs SDG \$750000 vs MIN \$750000 vs SFO \$750000 vs SFO \$750000 vs HOU \$750000 vs DEN \$450000 vs PHI \$500000 vs GNB \$200000 vs HOU \$1000000 vs BUF \$1000000 vs BUF	* * * * * * * * *	4 13 22 2 4 19 10 7 64 12 0
Marc Bulger Darren McFadden LenDale White Clinton Portis Reggie Williams Anquan Boldin Randy Moss Tony Gonzalez Robbie Gould Tampa Bay Buccaneers Jack Del Rio Kyle Orton Josh McCown Adrian Peterson Kenny Watson	RB RB WR WR TE K D/ST HC QB RB RB	OAK TEN WAS JAC ARI NWE KAN CHI TAM JAC CHI CAR CHI CIN	\$750000 \$750000 \$750000 \$750000 \$750000 \$750000 \$4500000 \$200000 \$1000000 \$750000 \$750000	@ KAN @ CIN vs NOR vs BUF vs MIA @ NYJ vs OAK @ CAR vs ATL vs BUF @ CAR vs CHI @ CAR vs TEN	* * * * * * * * *	28 18 25 3 37 2 9 5 49 -6 11 0	Kyle Orton Darren McFadden LenDale White Clinton Portis David Patten Reggie Williams Anquan Boldin Tony Gonzalez Robbie Gould Tampa Bay Buccaneers Jack Del Rio Marc Bulger Gus Frerotte Ahmad Bradshaw	RB RB WR WR TE K D/ST HC QB RB	OAK TEN WAS NOR JAC ARI KAN CHI TAM JAC STL MIN NYG	\$750000 vs SDG \$750000 vs MIN \$750000 @ DAL \$750000 vs SFO \$750000 vs HOU \$7500000 vs DEN \$450000 vs PHI \$500000 vs HOU \$1000000 vs HOU \$1000000 @ TEN \$750000 bye>	* * * * * * * * *	4 13 22 2 4 19 10 7 64 12 0
Marc Bulger Darren McFadden LenDale White Clinton Portis Reggie Williams Anquan Boldin Randy Moss Tony Gonzalez Robbie Gould Tampa Bay Buccaneers Jack Del Rio Kyle Orton Josh McCown Adrian Peterson Kenny Watson Ron Dayne	RB RB WR WR TE K D/ST HC QB RB RB RB	OAK TEN WAS JAC ARI NWE KAN CHI TAM JAC CHI CAR CHI CIN HOU	\$750000 \$750000 \$750000 \$750000 \$750000 \$750000 \$500000 \$500000 \$1000000 \$1000000 \$750000 \$750000	@ KAN @ CIN vs NOR vs BUF vs MIIA @ NYJ vs OAK @ CAR vs ATL vs BUF @ CAR vs CHI @ CAR vs TEN <br< td=""><td>* * * * * * * * *</td><td>28 18 25 3 37 2 9 5 49 -6 11 0</td><td>Kyle Orton Darren McFadden LenDale White Clinton Portis David Patten Reggie Williams Anquan Boldin Tony Gonzalez Robbie Gould Tampa Bay Buccaneers Jack Del Rio Marc Bulger Gus Frerotte Ahmad Bradshaw Adrian Peterson</td><td>RB RB WR WR TE K D/ST HC QB RB RB</td><td>OAK TEN WAS NOR JAC ARI KAN CHI TAM JAC STL MIN NYG CHI</td><td>\$750000 vs SDG \$750000 vs MIN \$750000 @ DAL \$750000 vs SFO \$750000 vs HOU \$750000 vs DEN \$450000 vs PHI \$500000 vs GNB \$200000 vs HOU \$1000000 vs BUF \$1000000 vs BUF \$1000000 vs PHI</td><td>* * * * * * * * *</td><td>4 13 22 2 4 19 10 7 64 12 0 13 0</td></br<>	* * * * * * * * *	28 18 25 3 37 2 9 5 49 -6 11 0	Kyle Orton Darren McFadden LenDale White Clinton Portis David Patten Reggie Williams Anquan Boldin Tony Gonzalez Robbie Gould Tampa Bay Buccaneers Jack Del Rio Marc Bulger Gus Frerotte Ahmad Bradshaw Adrian Peterson	RB RB WR WR TE K D/ST HC QB RB RB	OAK TEN WAS NOR JAC ARI KAN CHI TAM JAC STL MIN NYG CHI	\$750000 vs SDG \$750000 vs MIN \$750000 @ DAL \$750000 vs SFO \$750000 vs HOU \$750000 vs DEN \$450000 vs PHI \$500000 vs GNB \$200000 vs HOU \$1000000 vs BUF \$1000000 vs BUF \$1000000 vs PHI	* * * * * * * * *	4 13 22 2 4 19 10 7 64 12 0 13 0
Marc Bulger Darren McFadden LenDale White Clinton Portis Reggie Williams Anquan Boldin Randy Moss Tony Gonzalez Robbie Gould Tampa Bay Buccaneers Jack Del Rio Kyle Orton Josh McCown Adrian Peterson Kenny Watson Ron Dayne Devin Thomas	RB RB WR WR WR TE K D/ST HC QB QB RB RB RB WR	OAK TEN WAS JAC ARI NWE KAN CHI TAM JAC CHI CAR CHI CIN HOU WAS	\$750000 \$750000 \$750000 \$750000 \$750000 \$750000 \$500000 \$200000 \$1000000 \$750000 \$750000 \$750000 \$750000	@ KAN @ CIN vs NOR vs BUIA @ NYJ vs OAK @ CAR vs AUF @ CAR vs CHI @ CAR vs TUS NOR	* * * * * * * *	28 18 25 3 37 2 9 5 49 -6 11 0 0	Kyle Orton Darren McFadden LenDale White Clinton Portis David Patten Reggie Williams Anquan Boldin Tony Gonzalez Robbie Gould Tampa Bay Buccaneers Jack Del Rio Marc Bulger Gus Frerotte Ahmad Bradshaw Adrian Peterson Kenny Watson	RB RB WR WR TE K D/ST HC QB RB RB RB	OAK TEN WAS NOR JAC ARI KAN CHI TAM JAC STL MIN NYG CHI CIN	\$750000 vs SDG \$750000 vs MIN \$750000 vs MIN \$750000 vs SFO \$750000 vs HOU \$750000 vs DEN \$500000 vs DEN \$500000 vs GNB \$200000 vs HOU \$1000000 vs BUF \$1000000 @ TEN \$750000 vs CHE	* * * * * * * * *	4 13 22 2 4 19 10 7 64 12 0 13 0
Marc Bulger Darren McFadden LenDale White Clinton Portis Reggie Williams Anquan Boldin Randy Moss Tony Gonzalez Robbie Gould Tampa Bay Buccaneers Jack Del Rio Kyle Orton Josh McCown Adrian Peterson Kenny Watson Ron Dayne Devin Thomas Ted Ginn Jr.	RB RB WR WR WR TE K D/ST HC QB QB RB RB RB WR WR	OAK TEN WAS JAC ARI NWE KAN CHI TAM JAC CHI CAR CHI WAS MIA	\$750000 \$750000 \$750000 \$750000 \$750000 \$750000 \$450000 \$200000 \$1000000 \$750000 \$750000 \$750000 \$750000	@ KAN @ CIN vs NOF vs BUF vs MIA @ NYJ vs OAK @ CAR vs ATL vs BUF @ CAR vs CHI @ CAR vs TEN cbyc> vs NOR	* * * * * * * *	28 18 25 3 37 2 9 5 49 -6 11 0 0 1	Kyle Orton Darren McFadden LenDale White Clinton Portis David Patten Reggie Williams Anquan Boldin Tony Gonzalez Robbie Gould Tampa Bay Buccaneers Jack Del Rio Marc Bulger Gus Frerotte Ahmad Bradshaw Adrian Peterson Kenny Watson Devin Thomas	RB RB WR WR WR TE K D/ST HC QB QB RB RB RB WR	OAK TEN WAS NOR JAC ARI KAN CHI TAM JAC STL MIN NYG CHI CIN WAS	\$750000 vs SDG \$750000 vs MIN \$750000 vs SFO \$750000 vs SFO \$750000 vs HOU \$750000 vs DEN \$450000 vs PHI \$500000 vs GNB \$200000 vs HOU \$1000000 vs BUF \$1000000 @ TEN \$750000 vs PHI \$750000 vs PHI \$750000 vs CLE \$750000 @ DAL	* * * * * * * * *	4 13 22 2 4 19 10 7 64 12 0 13 0 0
Marc Bulger Darren McFadden LenDale White Clinton Portis Reggie Williams Anquan Boldin Randy Moss Tony Gonzalez Robbie Gould Tampa Bay Buccaneers Jack Del Rio Kyle Orton Josh McCown Adrian Peterson Kenny Watson Ron Dayne Devin Thomas Ted Ginn Jr. Reggie Brown	RB RB WR WR TE KD/ST HC QB RB RB RB WR WR WR	OAK TEN WAS JAC ARI NWE KAN TAM JAC CHI CAR CHI CHO WAS MIA PHI	\$750000 \$750000 \$750000 \$750000 \$750000 \$750000 \$450000 \$200000 \$1000000 \$750000 \$750000 \$750000 \$750000 \$750000 \$750000	@ KAN @ CIN vs NOR vs BUF vs MIA @ NYJ vs OAK @ CAR Vs CHI vs BUF @ CAR vs TEN 	* * * * * * *	28 18 25 3 37 2 9 5 49 -6 11 0 0 1	Kyle Orton Darren McFadden LenDale White Clinton Portis David Patten Reggie Williams Anquan Boldin Tony Gonzalez Robbie Gould Tampa Bay Buccaneers Jack Del Rio Marc Bulger Gus Frerotte Ahmad Bradshaw Adrian Peterson Kenny Watson Devin Thomas Ted Ginn Jr.	RB RB WR WR WR TE K D/ST HC QB QB RB RB WR WR	OAK TEN WAS NOR JAC ARI KAN CHI TAM JAC STL MIN NYG CHI WAS MIA	\$750000 vs SDG \$750000 vs MIN \$750000 @ DAL \$750000 vs SFO \$750000 ws NYJ \$500000 vs DEN \$450000 vs PHI \$500000 vs HOU \$1000000 ws HOU \$1000000 @ TEN \$750000 vs CHE \$750000 ws CLE \$750000 @ DAL \$750000 dbye>	* * * * * * * * *	4 13 22 2 4 19 10 7 64 12 0 13 0 0
Marc Bulger Darren McFadden LenDale White Clinton Portis Reggie Williams Anquan Boldin Randy Moss Tony Gonzalez Robbie Gould Tampa Bay Buccaneers Jack Del Rio Kyle Orton Josh McCown Adrian Peterson Kenny Watson Ron Dayne Devin Thomas Ted Ginn Jr. Reggie Brown Drew Bennett	RB RB WR WR TE K D/ST HC QB RB RB WR WR WR WR	OAK TEN WAS JAC ARI NWE KAN CHI TAM JAC CHR CIN HOU WAS MIA MIA STL	\$750000 \$750000 \$750000 \$750000 \$750000 \$500000 \$450000 \$200000 \$1000000 \$750000 \$750000 \$750000 \$750000 \$750000 \$750000 \$750000	@ KAN @ CIN vs NOR vs BUF % SMIA @ NYJ vs OAK @ CATL vs BUF @ CAR vs CHI @ CAR vs NOR @ ARI vs NYG	* * * * * * * *	28 18 25 3 37 2 9 5 49 -6 11 0 0 0 0	Kyle Orton Darren McFadden LenDale White Clinton Portis David Patten Reggie Williams Anquan Boldin Tony Gonzalez Robbie Gould Tampa Bay Buccaneers Jack Del Rio Marc Bulger Gus Frerotte Ahmad Bradshaw Adrian Peterson Kenny Watson Devin Thomas Ted Ginn Jr. Reggie Brown	RB RB WR WR TE D/ST HC QB RB RB RB WR WR WR	OAK TEN WAS NOR JAC ARIN KAN CHI MYG CHI WAS MIA PHI	\$750000 vs SDG \$750000 vs MIN \$750000 @ DAL \$750000 vs SFO \$750000 vs HOU \$750000 vs DEN \$450000 vs PHI \$500000 vs HOU \$1000000 vs BUF \$1000000 vs BUF \$1000000 vs BUF \$1000000 vs PHI \$750000 vs PHI \$750000 vs CLE \$750000 vs CLE \$750000 vs CLE \$750000 vs CLE \$750000 vs CLE	* * * * * * * *	4 13 22 2 4 19 10 7 64 12 0 13 0 0 0
Marc Bulger Darren McFadden LenDale White Clinton Portis Reggie Williams Anquan Boldin Randy Moss Tony Gonzalez Robbie Gould Tampa Bay Buccaneers Jack Del Rio Kyle Orton Josh McCown Adrian Peterson Kenny Watson Ron Dayne Devin Thomas Ted Ginn Jr. Reggie Brown Drew Bennett Ben Utecht	RB RB WR WR TE K D/ST HC QB RB RB WR WR WR WR TE	OAK TEN WAS JAC ARI NWE KAN CHI TAM JAC CHIR HOU WAS MIA PHIL CIN	\$750000 \$750000 \$750000 \$750000 \$750000 \$750000 \$500000 \$500000 \$1000000 \$750000 \$750000 \$750000 \$750000 \$750000 \$750000 \$750000 \$750000 \$750000 \$750000 \$750000 \$750000	@ KAN @ CIN vs NOR vs BUF ws MIA @ NYJ vs OAK @ CAR vs CHI ws EUF @ CAR vs CHI @ CAR vs CHI @ CAR vs CHI @ CAR vs TEN ws NOR @ ARI ws NYG vs TEN	* * * * * * * *	28 18 25 3 37 2 9 5 49 -6 11 0 0 0 0	Kyle Orton Darren McFadden LenDale White Clinton Portis David Patten Reggie Williams Anquan Boldin Tony Gonzalez Robbie Gould Tampa Bay Buccaneers Jack Del Rio Marc Bulger Gus Frerotte Ahmad Bradshaw Adrian Peterson Kenny Watson Devin Thomas Ted Ginn Jr. Reggie Brown Drew Bennett	RB RB WR WR TE KD/ST HC QB RB RB WR WR WR WR	OAK TEN WAS NOR JARI KAN CHI TAM JACL STIN NYG CHI WAS MIA STL	\$750000 vs SDG \$750000 vs MIN \$750000 vs SFO \$750000 vs SFO \$750000 vs HOU \$750000 vs DEN \$450000 vs GNB \$200000 vs HOU \$1000000 vs BUF \$1000000 vs BUF \$1000000 vs PHI \$750000 vs PHI \$750000 vs PHI \$750000 vs CLE \$750000 vs CLE \$750000 vs CLE \$750000 vs CHI \$750000 vs BUF	* * * * * * * * *	4 13 22 2 4 19 10 7 64 12 0 13 0 0 0 0
Marc Bulger Darren McFadden LenDale White Clinton Portis Reggie Williams Anquan Boldin Randy Moss Tony Gonzalez Robbie Gould Tampa Bay Buccaneers Jack Del Rio Kyle Orton Josh McCown Adrian Peterson Kenny Watson Ron Dayne Devin Thomas Ted Ginn Jr. Reggie Brown Drew Bennett Ben Utecht Desmond Clark	RB RB WR WR TE K D/C QB RB RB WR WR WR WR TE	OAK TEN WAS JAC ARI NWE KAN CHI TAM JAC CHR CIN HOU WAS MIA MIA STL	\$750000 \$750000 \$750000 \$750000 \$750000 \$750000 \$500000 \$200000 \$1000000 \$750000 \$750000 \$750000 \$750000 \$750000 \$750000 \$750000 \$750000 \$750000 \$750000 \$750000 \$750000	@ KAN @ CIN vs NOR vs BMA @ NYJ vs OAK @ CAR vs AUF @ CAR vs CHI @ CAR vs TEN Ws NOR @ ARI @ DAL vs NYGN & TEN @ CAR	* * * * * * * * *	28 18 25 3 37 2 9 5 49 -6 11 0 0 1 0 0 0 0 0 0 0	Kyle Orton Darren McFadden LenDale White Clinton Portis David Patten Reggie Williams Anquan Boldin Tony Gonzalez Robbie Gould Tampa Bay Buccaneers Jack Del Rio Marc Bulger Gus Frerotte Ahmad Bradshaw Adrian Peterson Kenny Watson Devin Thomas Ted Ginn Jr. Reggie Brown Drew Bennett Randy Moss	RB RB WR WR TE D/ST HC QB RB RB RB WR WR WR	OAK TEN WAS NOR JAC ARIN KAN CHI MYG CHI WAS MIA PHI	\$750000 vs SDG \$750000 vs MIN \$750000 vs MIN \$750000 vs SFO \$750000 vs HOU \$750000 vs DEN \$500000 vs DEN \$500000 vs HOU \$1000000 vs HOU \$1000000 vs BUF \$1000000 vs BUF \$1000000 vs CUE \$750000 vs CLE \$750000 vs CLE	* * * * * * * *	4 13 22 2 4 19 10 7 64 12 0 13 0 0 0
Marc Bulger Darren McFadden LenDale White Clinton Portis Reggie Williams Anquan Boldin Randy Moss Tony Gonzalez Robbie Gould Tampa Bay Buccaneers Jack Del Rio Kyle Orton Josh McCown Adrian Peterson Kenny Watson Ron Dayne Devin Thomas Ted Ginn Jr. Reggie Brown Drew Bennett Ben Utecht	RB RB WR WR TE K D/ST HC QB RB RB WR WR WR WR TE	OAK TEN WAS JARI NWE KAN CHI TAC CHI CHI WAS MIA PHIL SCIN CHI	\$750000 \$750000 \$750000 \$750000 \$750000 \$750000 \$500000 \$500000 \$1000000 \$750000 \$750000 \$750000 \$750000 \$750000 \$750000 \$750000 \$750000 \$750000 \$750000 \$750000 \$750000	@ KAN @ CIN vs NOR vs BUF vs MIA @ NYJ vs OAK @ CAR vs ATL vs BUF @ CAR vs TEN vs NOR EN NYG vs TEN ws NYG vs TEN vs NYG vs TEN vs NYG vs TEN vs NWE	* * * * * * * * *	28 18 25 3 37 2 9 5 49 -6 11 0 0 0 0	Kyle Orton Darren McFadden LenDale White Clinton Portis David Patten Reggie Williams Anquan Boldin Tony Gonzalez Robbie Gould Tampa Bay Buccaneers Jack Del Rio Marc Bulger Gus Frerotte Ahmad Bradshaw Adrian Peterson Kenny Watson Devin Thomas Ted Ginn Jr. Reggie Brown Drew Bennett	RB RB WR WR TE K D/ST QB RB WR WR WR WR WR	OAK TEN WAS NOR JARI KAN CHI TAM JAC STLI MYG CHI WAS MIAI STL NWE	\$750000 vs SDG \$750000 vs MIN \$750000 vs SFO \$750000 vs SFO \$750000 vs HOU \$750000 vs DEN \$450000 vs GNB \$200000 vs HOU \$1000000 vs BUF \$1000000 vs BUF \$1000000 vs PHI \$750000 vs PHI \$750000 vs PHI \$750000 vs CLE \$750000 vs CLE \$750000 vs CLE \$750000 vs CHI \$750000 vs BUF	* * * * * * * *	4 13 22 2 4 19 10 7 64 12 0 13 0 0 0 0 0
Marc Bulger Darren McFadden LenDale White Clinton Portis Reggie Williams Anquan Boldin Randy Moss Tony Gonzalez Robbie Gould Tampa Bay Buccaneers Jack Del Rio Kyle Orton Josh McCown Adrian Peterson Kenny Watson Ron Dayne Devin Thomas Ted Ginn Jr. Reggie Brown Drew Bennett Ben Utecht Ben Utecht Mike Nugent	RB RB WR WR TE K D/C QB RB B RW WR WE THOU RB RB RW WR TE K	OAK TENS JAC ARI NWE KAN CHAM JAC CHIN HOUS WAI PHILN CHY STIN CHY	\$750000 \$750000 \$750000 \$750000 \$750000 \$750000 \$450000 \$1000000 \$1000000 \$750000	@ KAN @ CIN vs NOR vs MIA @ NYJ vs OAK @ CATL vs BUF @ CAR vs CHI vs TEN vs NOR @ AAL vs NYG vs TEN c NYG vs TEN ws TEN vs NOR @ CAR vs CHI vs NYG vs TEN ws CHI vs CHI vs CHI	* * * * * * * *	28 18 25 3 37 2 9 5 49 -6 11 0 0 1 0 0 0 0 2	Kyle Orton Darren McFadden LenDale White Clinton Portis David Patten Reggie Williams Anquan Boldin Tony Gonzalez Robbie Gould Tampa Bay Buccaneers Jack Del Rio Marc Bulger Gus Frerotte Ahmad Bradshaw Adrian Peterson Kenny Watson Devin Thomas Ted Ginn Jr. Reggie Brown Drew Bennett Randy Moss Ben Utecht	RB RB WR WR TE K D/C QB RB RB WR WR WR WR WR WR WR WR TE	OAK TEN WAS NOC JARI KAN CHI TAC STL MYG CHIN WAS PHIL STWE CIN	\$750000 vs SDG \$750000 vs MIN \$750000 @ DAL \$750000 vs SFO \$750000 vs HOU \$750000 vs DEN \$450000 vs DEN \$450000 vs HOU \$1000000 vs HOU \$1000000 @ TEN \$750000 vs CLE \$750000 @ OAL \$750000 @ OAL \$750000 @ CHI \$750000 ws BUF \$750000 vs CLE \$750000 vs CLE	* * * * * * * *	4 13 22 2 4 19 10 7 64 12 0 13 0 0 0 0 0 7
Marc Bulger Darren McFadden LenDale White Clinton Portis Reggie Williams Anquan Boldin Randy Moss Tony Gonzalez Robbie Gould Tampa Bay Buccaneers Jack Del Rio Kyle Orton Josh McCown Adrian Peterson Kenny Watson Ron Dayne Devin Thomas Ted Ginn Jr. Reggie Brown Drew Bennett Ben Utecht Desmond Clark Mike Nugent Carolina Panthers	RB RBR WR WR TE K D/ST HC QBB RB WR WR TE K D/ST RB WR WR TE K D/ST TE K D/S	OAK TENS JACI ARI NWAC CHM JACI CALI COLI WAA HILL CYAC CYAC CYAC CYAC CYAC CYAC CYAC CY	\$750000 \$750000 \$750000 \$750000 \$750000 \$500000 \$450000 \$200000 \$1000000 \$750000 \$750000 \$750000 \$750000 \$750000 \$750000 \$750000 \$750000 \$750000 \$750000 \$750000 \$750000 \$750000 \$750000 \$750000 \$750000 \$750000 \$750000 \$750000	@ KAN @ CIN vs NOR vs MIA @ NYJ vs OAK @ CATL vs BUF @ CAR vs CHI vs TEN vs NOR @ AAL vs NYG vs TEN c NYG vs TEN ws TEN vs NOR @ CAR vs CHI vs NYG vs TEN ws CHI vs CHI vs CHI	* * * * * * * *	28 18 25 3 37 2 9 5 49 -6 11 0 0 1 0 0 0 0 44	Kyle Orton Darren McFadden LenDale White Clinton Portis David Patten Reggie Williams Anquan Boldin Tony Gonzalez Robbie Gould Tampa Bay Buccaneers Jack Del Rio Marc Bulger Gus Frerotte Ahmad Bradshaw Adrian Peterson Kenny Watson Devin Thomas Ted Ginn Jr. Reggie Brown Drew Bennett Randy Moss Ben Utecht Desmond Clark	RB RB WR WR TE K D/C QB RB RW WR WR WR RB RB RW WR	OAK TENS NOR JAC ARIN CHAM JAC STLN MYG CHINS WHILL STLN NOR CHINS NOR NOR CHINS NOR NOR NOR NOR NOR NOR NOR NOR NOR NOR	\$750000 vs SDG \$750000 vs MIN \$750000 @ DAL \$750000 vs SFO \$750000 vs HOU \$750000 vs DEN \$450000 vs GNB \$200000 vs HOU \$1000000 vs HOU \$1000000 @ TEN \$750000 vs CLE \$750000 vs CLE \$750000 vs CLE \$750000 vs BUF \$750000 vs CLE \$750000 vs CLE \$750000 vs CLE \$750000 vs BUF \$750000 vs CLE \$750000 vs CLE \$750000 vs BUF \$750000 vs CLE \$750000 vs BUF \$750000 vs BUF \$750000 vs BUF \$750000 vs BUF \$750000 vs CLE \$750000 vs BUF	* * * * * * * *	4 13 22 2 4 19 10 7 64 12 0 13 0 0 0 0 0
Marc Bulger Darren McFadden LenDale White Clinton Portis Reggie Williams Anquan Boldin Randy Moss Tony Gonzalez Robbie Gould Tampa Bay Buccaneers Jack Del Rio Kyle Orton Josh McCown Adrian Peterson Kenny Watson Ron Dayne Devin Thomas Ted Ginn Jr. Reggie Brown Drew Bennett Ben Utecht Desmond Clark Mike Nugent Carolina Panthers	RB RBR WR WR TE K D/ST HC QBB RB WR WR TE K D/ST RB WR WR TE K D/ST TE K D/S	OAK TENS JACI ARI NWAC CHM JACI CALI COLI WAA HILL CYAC CYAC CYAC CYAC CYAC CYAC CYAC CY	\$750000 \$750000 \$750000 \$750000 \$750000 \$500000 \$450000 \$1000000 \$1000000 \$750000 \$750000 \$750000 \$750000 \$750000 \$750000 \$750000 \$750000 \$750000 \$750000 \$750000 \$750000 \$750000 \$750000 \$750000 \$750000 \$750000 \$750000	@ KAN @ CIN vs NOR vs MIA @ NYJ vs OAK @ CATL vs BUF @ CAR vs CHI vs TEN vs NOR @ AAL vs NYG vs TEN c NYG vs TEN ws TEN vs NOR @ CAR vs CHI vs NYG vs TEN ws CHI vs CHI vs CHI	* * * * * * *	28 18 25 3 37 2 9 5 49 -6 11 0 0 1 0 0 0 0 44	Kyle Orton Darren McFadden LenDale White Clinton Portis David Patten Reggie Williams Anquan Boldin Tony Gonzalez Robbie Gould Tampa Bay Buccaneers Jack Del Rio Marc Bulger Gus Frerotte Ahmad Bradshaw Adrian Peterson Kenny Watson Devin Thomas Ted Ginn Jr. Reggie Brown Drew Bennett Randy Moss Ben Utecht Desmond Clark Sebastian Janikowski	RB RB RWR WR TE K O'C QBB RB RWR WR TE K O'C QBB RB RWR WR WE TE K	OAK TENS NOR ARING CHM JAC STLN MYCH CINS MIHIL NYCH COAK	\$750000 vs SDG \$750000 vs MIN \$750000 vs MIN \$750000 vs SFO \$750000 vs HOU \$750000 vs DEN \$500000 vs DEN \$500000 vs HOU \$1000000 vs HOU \$1000000 vs BUF \$1000000 vs BUF \$1000000 vs CLE \$750000 vs CLE \$750000 vs CLE \$750000 vs DHI \$750000 vs CLE \$750000 vs CLE	* * * * * * * *	4 13 22 2 4 19 10 7 64 12 0 13 0 0 0 0 7 0
Marc Bulger Darren McFadden LenDale White Clinton Portis Reggie Williams Anquan Boldin Randy Moss Tony Gonzalez Robbie Gould Tampa Bay Buccaneers Jack Del Rio Kyle Orton Josh McCown Adrian Peterson Kenny Watson Ron Dayne Devin Thomas Ted Ginn Jr. Reggie Brown Drew Bennett Ben Utecht Desmond Clark Mike Nugent Carolina Panthers	RB RBR WR WR TE K D/ST HC QBB RB WR WR TE K D/ST RB WR WR TE K D/ST TE K D/S	OAK TENS JACI ARI NWAC CHM JACI CALI COLI WAA HILL CYAC CYAC CYAC CYAC CYAC CYAC CYAC CY	\$750000 \$750000 \$750000 \$750000 \$750000 \$500000 \$450000 \$1000000 \$1000000 \$750000 \$750000 \$750000 \$750000 \$750000 \$750000 \$750000 \$750000 \$750000 \$750000 \$750000 \$750000 \$750000 \$750000 \$750000 \$750000 \$750000 \$750000	@ KAN @ CIN vs NOR vs MIA @ NYJ vs OAK @ CATL vs BUF @ CAR vs CHI vs TEN vs NOR @ AAL vs NYG vs TEN c NYG vs TEN ws TEN vs NOR @ CAR vs CHI vs NYG vs TEN ws CHI vs CHI vs CHI	* * * * * * *	28 18 25 3 37 2 9 5 49 -6 11 0 0 1 0 0 0 0 44	Kyle Orton Darren McFadden LenDale White Clinton Portis David Patten Reggie Williams Anquan Boldin Tony Gonzalez Robbie Gould Tampa Bay Buccaneers Jack Del Rio Marc Bulger Gus Frerotte Ahmad Bradshaw Adrian Peterson Kenny Watson Devin Thomas Ted Ginn Jr. Reggie Brown Drew Bennett Randy Moss Ben Utecht Desmond Clark Sebastian Janikowski Carolina Panthers	RB RB WRR WR TE K D/S C RB B WRR WR TE K D/S C RB B WRR WRR TE K D/S C C C C C C C C C C C C C C C C C C C	OAK TEN WAS NOC JARI KAN CHM JAC STL MIYG CIN WAS MIAI PILLE CHK CHK CAR	\$750000 vs SDG \$750000 vs MIN \$750000 vs MIN \$750000 vs SFO \$750000 vs HOU \$750000 vs DEN \$450000 vs PHI \$500000 vs GNB \$200000 vs HOU \$1000000 vs BUF \$1000000 vs BUF \$1000000 vs CLE \$750000 vs CLE \$750000 vs CLE \$750000 vs BUF \$750000 vs CLE \$750000 vs BUF \$750000 vs CLE \$750000 vs CLE \$750000 vs CHI \$750000 vs CLE \$750000 vs SDG \$750000 vs SDG	* * * * * * * *	4 13 22 2 4 19 10 7 64 12 0 13 0 0 0 0 0 7 0







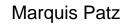
Week 5				•	Week 7				
Kyle Orton Clinton Portis LenDale White Ahmad Bradshaw Randy Moss Patrick Crayton Reggie Brown Tony Gonzalez Robbie Gould Tampa Bay Buccaneers Jack Del Rio Gus Frerotte Marc Bulger Tarvaris Jackson Adrian Peterson Darren McFadden Andre Hall Drew Bennett Anquan Boldin Reggie Williams Ted Ginn Jr. Devin Thomas Desmond Clark Ben Utecht Sebastian Janikowski Carolina Panthers Romeo Crennel	QB CHI RB WAS RB TEN RB NYG WR NWE WR DAL WR PHI TE KAN K CHI D/ST TAM HC JAC QB MIN QB STL QB MIN RB CHI RB OAK RB DEN WR STL WR ARI WR ARI WR JAC WR MIA WR WAS TE CHI TE CIN K OAK D/ST CAR HC CLE	\$1000000 @ DET \$750000 @ PHI \$750000 @ SEA \$750000 W SEA \$750000 W SEO \$750000 W SEO \$750000 W SEO \$1000000 W SEO \$1000000 W SEO \$750000 W SEO \$7500000 W S	* * * * * * * * * * * * * *	45 35 0 8 22 7 8 1 12 38 -6 21 0 0 0 0 3 0 0 0 5 2 2 1 0 0 0 0 0 0 0 0 0 0 0 0 0 0 0 0 0	Kyle Orton Dominic Rhodes Clinton Portis LenDale White Randy Moss Patrick Crayton Greg Camarillo Tony Gonzalez Robbie Gould Tampa Bay Buccaneers Brad Childress Gus Frerotte Marc Bulger Tarvaris Jackson Darren McFadden Ahmad Bradshaw Andre Hall Anquan Boldin Reggie Brown Ted Ginn Jr. Devin Thomas Desmond Clark Billy Miller Sebastian Janikowski Carolina Panthers Romeo Crennel	QB CHI RB IND RB WAS RB TEN WR NWE WR DAL WR MIA TE KAN HC MIN QB MIN QB STL QB MIN QB STL QB MIN QB ARI WR ARI WR PHI WR WAS TE CHI TE NOAK D/ST CAR HC CLE	\$1000000 vs MIN \$750000 @ GNB \$750000 vs CLE \$750000 vs CLE \$750000 vs DEN \$750000 vs DEN \$750000 vs BAL \$500000 vs TEN \$450000 vs MIN \$500000 vs SEA \$650000 @ CHI \$1000000 @ CHI \$1000000 vs DAL \$1000000 vs DAL \$1000000 vs DAL \$750000 vs NYJ \$750000 vs SFO \$750000 vs SFO \$750000 vs SFO \$750000 vs CLE \$750000 vs MIN \$400000 vs NYJ \$500000 @ WAS \$18350000	* * * * * * * * * * * * * *	31 35 34 58 18 4 7 9 11 26 6-6 22 18 0 9 3 -6 0 0 4 0 5 5 18 18 18 18 18 18 18 18 18 18 18 18 18
Week 6 Kyle Orton Andre Hall Darren McFadden Clinton Portis Greg Camarillo Patrick Crayton Randy Moss Billy Miller Robbie Gould Tampa Bay Buccaneers Brad Childress Tarvaris Jackson Marc Bulger Gus Frerotte Ahmad Bradshaw LenDale White Adrian Peterson Devin Thomas Ted Ginn Jr. Reggie Brown Anquan Boldin Drew Bennett Desmond Clark Tony Gonzalez Sebastian Janikowski Carolina Panthers Romeo Crennel	QB CHI RB DEN RB OAK RB WAS WR MIA WR DAL WR NWE TE NOR K CHI D/ST TAM HC MIN QB MIN RB NYG RB TEN RB CHI WR WAS WR MIA WR PHI WR ARI WR ARI WR STL TE CHI T	\$1000000 @ ATL \$750000 vs JAC \$750000 @ NOR \$750000 @ HOU \$750000 @ ARI \$750000 @ SDG \$400000 vs OAK \$450000 ws DET \$1000000 vs DET \$1000000 vs DET \$1000000 ws DET \$750000 @ CLE \$750000 @ CLE \$750000 @ SPO \$750000 @ SPO \$750000 @ SFO \$750000 ws DAL \$7500000 ws DAL \$750000 ws DAL \$7500000 ws DAL \$750000 ws DAL	* * * * * * * * * * *	28 0 4 42 4 14 2 5 9 60 12 0 10 26 0 0 0 0 0 0 0 0 1 1 1 1 1 1 1 1 1 1 1 1 1	Marc Bulger LenDale White Clinton Portis Dominic Rhodes Greg Camarillo Anquan Boldin Randy Moss Tony Gonzalez Sebastian Janikowski Tampa Bay Buccaneers Gary Kubiak Tarvaris Jackson Kyle Orton Gus Frerotte Andre Hall Ahmad Bradshaw Darren McFadden Devin Thomas Ted Ginn Jr. Patrick Crayton Billy Miller Desmond Clark Robbie Gould Carolina Panthers Romeo Crennel	QB STL RB TEN RB WAS RB IND WR MIA WR ARI WR NWE TE KAN HC OAK HC HOU QB MIN QB CHI QB MIN RB DEN RB OAK WR WAS WR MIA WR DAL TE CHI D/ST CAR HC CLE	\$1000000 @ NWE \$750000 vs IND \$750000 @ DET \$750000 @ TEN \$750000 @ SBUF \$750000 @ NYJ \$500000 @ NYJ \$450000 @ BAL \$500000 @ DAL \$650000 vs CIN \$1000000 \$1000000 \$1000000 \$750000 @ PIT \$750000 @ BAL \$750000 @ PIT \$750000 @ BAL \$750000 ws BUF \$750000 vs BUF \$750000 vs BUF 	* * * * * * * * * * * * * * * * * * * *	35 23 21 13 3 21 15 13 4 32 12 0 0 0 0 0 0 22 1 8 0 0 0 5 1 1 1 1 1 1 1 1 1 1 1 1 1 1 1 1



Week 9					Week 11					
Kyle Orton Dominic Rhodes Clinton Portis LenDale White Randy Moss Anquan Boldin Ted Ginn Jr. Tony Gonzalez Robbie Gould Tampa Bay Buccaneers Romeo Crennel Gus Frerotte Marc Bulger Tarvaris Jackson LaMont Jordan Darren McFadden Ahmad Bradshaw Patrick Crayton Greg Camarillo Devin Thomas Desmond Clark Billy Miller Sebastian Janikowski Carolina Panthers Gary Kubiak	QB CHI RB IND RB WAS RB TEN WR NWE WR ARI WR MIA TE KAN K CHI D/ST TAM HC CLE QB MIN QB STL QB MIN RB NWE RB OAK RB NYG WR DAL WR MIA WR WAS TE CHI TE NOR K OAK D/ST CAR HC HOU	\$1000000 vs DET \$750000 vs NWE \$750000 vs GNB \$750000 @ IND \$750000 @ DEN \$500000 vs TAM \$450000 vs DET \$500000 vs HOU \$1000000 vs HOU \$750000 @ IND \$750000 ws ATL \$750000 vs DET \$750000 vs DET \$450000 vs ATL \$550000 vs DET \$450000 vs DET \$450000 vs DET \$450000 vs ATL \$550000 vs DET \$450000 vs DET \$450000 vs DET \$450000 vs DET \$450000 vs ATL \$550000 vs DET \$450000 vs DET \$450000 vs ATL \$550000 vs ATL \$550000 vs ATL \$550000 vs DET \$450000 vs DET \$450000 vs ATL \$500000 vs DET \$450000 vs ATL \$500000 @ MIN \$17600000	* * * * * * * * * * * * * * * * * * * *	13 1 14 8 3 14 3 6 11 67 -6 28 24 0 0 0 3 4 16 1 1 3 0 0 0 0 0 0 0 0 0 0 0 0 0 0 0 0 0	Kyle Orton Clinton Portis LenDale White Peyton Hillis Randy Moss Anquan Boldin Greg Camarillo Tony Gonzalez Robbie Gould Carolina Panthers Romeo Crennel Gus Frerotte Marc Bulger Tarvaris Jackson LaMont Jordan Dominic Rhodes Ladell Betts Darren McFadden Patrick Crayton Ted Ginn Jr. Devin Thomas Desmond Clark Billy Miller Sebastian Janikowski Tampa Bay Buccaneers Gary Kubiak	QB RB RB RB WR WR WR TE K O/ST HC QB RB RB RB WR WR TE K O/ST HC O/ST HC O/ST HC O/ST HC O/ST HC O/ST HC O/ST HC O/ST HC O/ST HC HC HC HC HC HC HC HC HC HC HC HC HC	CLE MIN STL MIN NWE IND WAS OAK DAL MIA WAS CHI NOR OAK TAM HOU	\$1000000 @ GNB \$750000 vs DAL \$750000 @ JAC \$750000 vs NYJ \$750000 ws NYJ \$750000 vs NOR \$500000 vs NOR \$450000 ws DET \$650000 @ GNB \$1000000 @ TAM \$1000000 @ TAM \$1000000 @ SFO \$1000000 ws NYJ \$750000 vs NYJ \$750000 vs DAL \$750000 ws MIN \$650000 @ MIA \$650000 ws MIN \$650000 ws MIN \$650000 ws MIN \$650000 ws MIN	* * * * * * * * * * * * * * * *	5 9 7 24 8 23 3 3 4 69 12 16 19 0 0 8 2 1 0 15 1 0 7 50 6
Week 10								ψ1000000		
Marc Bulger LenDale White LaMont Jordan Ted Ginn Jr. Greg Camarillo Anquan Boldin Randy Moss Tony Gonzalez Robbie Gould Carolina Panthers Romeo Crennel Tarvaris Jackson Kyle Orton Gus Frerotte Ahmad Bradshaw Darren McFadden Clinton Portis Dominic Rhodes Devin Thomas Patrick Crayton Billy Miller Desmond Clark Sebastian Janikowski Tampa Bay Buccaneers Gary Kubiak	QB STL RB TEN RB NWE WR MIA WR ARI WR NWE TE KAN K CHI D/ST CAR HC CLE QB MIN QB CHI QB MIN RB NYG RB OAK RB WAS RB IND WR WAS WR DAL TE CHI K OAK D/ST TAM HC HOU	\$1000000 @ NYJ \$750000 @ CHI \$750000 vs BUF \$750000 vs SEA \$750000 vs SFO \$750000 vs SFO \$750000 vs SFO \$500000 @ SDG \$450000 vs DEN \$1000000 vs GNB \$1000000 vs GNB \$1000000 vs GNB \$750000 @ PHI \$750000 @ PHI \$750000 @ PHI \$750000 @ PIT \$750000 @ ATL \$500000 vs TEN \$450000 vs CAR \$750000 dye> \$750000 dye> \$750000 dye> \$400000 vs TEN \$500000 vs CAR \$750000 vs CAR \$750000 dye> \$750000 dye> \$750000 vs CAR	* * * * * * * *	-1 13 0 12 2 22 5 28 1 74 -6 0 0 14 4 0 0 0 11 0 0 6 1 7 0 -6	Week 12 Kyle Orton Darren McFadden LenDale White Clinton Portis Greg Camarillo Anquan Boldin Randy Moss Tony Gonzalez Robbie Gould Tampa Bay Buccaneers Romeo Crennel Tarvaris Jackson Marc Bulger Gus Frerotte Peyton Hillis Dominic Rhodes LaMont Jordan Devin Thomas Ted Ginn Jr. Patrick Crayton Billy Miller Desmond Clark Sebastian Janikowski Carolina Panthers Gary Kubiak	QB RB RB WR WR TK D/ST HC QB RB RB WR TE K D/ST HC HC TE HC HC HC HC HC HC HC HC HC HC HC HC HC	HOU	\$1000000 @ STL \$750000 @ DEN \$750000 vs NYJ \$750000 @ SEA \$750000 vs NWE \$750000 vs NYG \$750000 ws BUF \$450000 @ STL \$500000 @ DET \$650000 vs HOU \$1000000 @ JAC \$750000 @ JAC \$750000 ws OAK \$750000 ws OAK \$750000 ws OAK \$750000 ws SFO \$750000 ws SFO \$400000 vs SFO \$400000 ws SFO \$400000 ws SFO \$400000 ws SFO \$400000 ws STL \$500000 @ DEN \$500000 @ DEN \$500000 @ ATL \$650000 @ CLE \$17600000	* * * * * * * *	18 26 0 25 13 14 35 22 11 83 -6 0 12 8 18 11 0 0 8 7 9 4 7



Week 13							Playoff Week 1					
Kyle Orton Clinton Portis LenDale White Darren McFadden	QB RB RB RB	CHI WAS TEN OAK	\$100000 \$75000 \$75000 \$75000	vs NYG @ DET	* * *	15 5 35 7	Kyle Orton Dominic Rhodes Clinton Portis LenDale White	QB RB RB RB	CHI IND WAS TEN	\$1000000 vs NOR \$750000 vs DET \$750000 @ CIN \$750000 @ HOU	* * * *	11 35 12 3
Randy Moss Anquan Boldin Ted Ginn Jr.	WR WR WR	NWE ARI MIA	\$750000 \$750000 \$750000	@ PHI	* *	4 3 5	Randy Moss Anquan Boldin Ted Ginn Jr.	WR WR WR	NWE ARI MIA	\$750000 @ OAK \$750000 vs MIN \$750000 vs SFO	* *	18 0 0
Tony Gonzalez Robbie Gould	TE K	KAN CHI	\$500000 \$450000	@ OAK @ MIN	* *	16 2	Tony Gonzalez Robbie Gould	TE K	KAN CHI	\$500000 vs SDG \$450000 vs NOR	*	12 10
Tampa Bay Buccaneers Gary Kubiak Gus Frerotte	D/ST HC QB	TAM HOU MIN	\$500000 \$650000 \$1000000	vs JAC	*	47 12 44	Carolina Panthers Mike Holmgren Gus Frerotte	D/ST HC QB	CAR SEA MIN	\$500000 vs DEN \$650000 @ STL \$1000000 @ ARI	*	58 12 0
Marc Bulger Tarvaris Jackson LaMont Jordan	QB QB RB	STL MIN NWE	\$1000000 \$1000000 \$750000	vs CHI		2 0 0	Marc Bulger Tarvaris Jackson LaMont Jordan	QB QB RB	STL MIN NWE	\$1000000 vs SEA \$1000000 @ ARI \$750000 @ OAK		21 38 17
Dominic Rhodes Peyton Hillis Patrick Crayton	RB RB WR	IND DEN DAL	\$750000 \$750000 \$750000	@ NYJ		5 31 1	Darren McFadden Peyton Hillis Patrick Crayton	RB RB WR	OAK DEN DAL	\$750000 vs NWE \$750000 @ CAR \$750000 vs NYG	I/R	18 0 10
Greg Camarillo Devin Thomas	WR WR	MIA WAS	\$750000 \$750000	@ STL vs NYG	I/R	0 8	Greg Camarillo Devin Thomas	WR WR	MIA WAS	\$750000 vs SFO \$750000 @ CIN	I/R	0
Desmond Clark Billy Miller Sebastian Janikowski	TE TE K	CHI NOR OAK	\$500000 \$40000 \$450000	@ TAM vs KAN		0 2 15	Desmond Clark Billy Miller Sebastian Janikowski	TE TE K	CHI NOR OAK	\$500000 vs NOR \$400000 @ CHI \$450000 vs NWE		1 3 1
Carolina Panthers Romeo Crennel	D/ST HC	CAR CLE	\$500000 \$650000 \$17600000			44 -6	Tampa Bay Buccaneers Gary Kubiak	D/ST HC	TAM HOU	\$500000 @ ATL \$650000 vs TEN \$17600000		64 12
Week 14							Playoff Week 2					
Kyle Orton Peyton Hillis	QB RB	CHI DEN	\$1000000 \$750000	vs KAN	*	23 13	Kyle Orton Darren McFadden	QB RB	CHI OAK	\$1000000 vs GNB \$750000 vs HOU	*	9 10
Kyle Orton				vs KAN vs CLE @ BAL	* * * *		Kyle Orton				* * * *	
Kyle Orton Peyton Hillis LenDale White Clinton Portis Ted Ginn Jr. Anquan Boldin Randy Moss	RB RB RB WR WR	DEN TEN WAS MIA ARI NWE	\$750000 \$750000 \$750000 \$750000 \$750000 \$750000	vs KAN vs CLE @ BAL @ BUF vs STL @ SEA	* * * * * * * *	13 20 3 1 6 5	Kyle Orton Darren McFadden Clinton Portis Dominic Rhodes Ted Ginn Jr. Patrick Crayton Randy Moss	RB RB RB WR WR	OAK WAS IND MIA DAL NWE	\$750000 vs HOU \$750000 vs PHI \$750000 @ JAC \$750000 @ KAN \$750000 vs BAL \$750000 vs ARI	*	10 22 16 13 5
Kyle Orton Peyton Hillis LenDale White Clinton Portis Ted Ginn Jr. Anquan Boldin Randy Moss Tony Gonzalez Robbie Gould Tampa Bay Buccaneers	RB RB WR WR WR TE K D/ST	DEN TEN WAS MIA ARI NWE KAN CHI TAM	\$750000 \$750000 \$750000 \$750000 \$750000 \$750000 \$500000 \$450000	vs KAN vs CLE @ BAL @ BUF vs STL @ SEA @ DEN vs JAC @ CAR	* * * * * * * *	13 20 3 1 6 5 13 13 25	Kyle Orton Darren McFadden Clinton Portis Dominic Rhodes Ted Ginn Jr. Patrick Crayton Randy Moss Tony Gonzalez Robbie Gould Tampa Bay Buccaneers	RB RB WR WR TE K D/ST	OAK WAS IND MIA DAL NWE KAN CHI TAM	\$750000 vs HOU \$750000 vs PHI \$750000 @ JAC \$750000 @ KAN \$750000 vs BAL \$750000 vs ARI \$500000 vs MIA \$450000 vs GNB \$500000 vs SDG	* * * *	10 22 16 13 5 14 12 9
Kyle Orton Peyton Hillis LenDale White Clinton Portis Ted Ginn Jr. Anquan Boldin Randy Moss Tony Gonzalez Robbie Gould	RB RB WR WR TE K D/ST HC QB QB	DEN TEN WAS MIA ARI NWE KAN CHI TAM HOU MIN STL	\$750000 \$750000 \$750000 \$750000 \$750000 \$750000 \$500000 \$450000 \$650000 \$1000000	vs KAN vs CLE @ BAL @ BUF vs STL @ SEA @ DEN vs JAC ws JAC @ GNB @ DET @ ARI	* * * *	13 20 3 1 6 5 13 13 25 12 25 18	Kyle Orton Darren McFadden Clinton Portis Dominic Rhodes Ted Ginn Jr. Patrick Crayton Randy Moss Tony Gonzalez Robbie Gould Tampa Bay Buccaneers Gary Kubiak Tarvaris Jackson Marc Bulger	RB RB WR WR TE K D/ST HC QB QB	OAK WAS IND MIA DAL NWE KAN CHI TAM HOU MIN STL	\$750000 vs HOU \$750000 vs PHI \$750000 @ JAC \$750000 vs BAL \$750000 vs ARI \$500000 vs MIA \$450000 vs GNB \$500000 vs SDG \$650000 @ OAK \$1000000 vs SFO	* * * * * * *	10 22 16 13 5 14 12 9 14 -6 31
Kyle Orton Peyton Hillis LenDale White Clinton Portis Ted Ginn Jr. Anquan Boldin Randy Moss Tony Gonzalez Robbie Gould Tampa Bay Buccaneers Gary Kubiak Tarvaris Jackson Marc Bulger Gus Frerotte Darren McFadden	RB RB WR WR TE K D/ST HC QB QB RB	DEN TEN WAS MIA ARI NWE KAN CHI TAM HOU MIN STL MIN OAK	\$750000 \$750000 \$750000 \$750000 \$750000 \$750000 \$500000 \$500000 \$650000 \$1000000 \$1000000 \$750000	vs KAN vs CLE @ BAL @ BUF vs STL @ SEA @ DEN vs JAC @ GNB @ GNB @ DET @ DET @ SDG	* * * * * * * *	13 20 3 1 6 5 13 13 25 12 25 18 1 0	Kyle Orton Darren McFadden Clinton Portis Dominic Rhodes Ted Ginn Jr. Patrick Crayton Randy Moss Tony Gonzalez Robbie Gould Tampa Bay Buccaneers Gary Kubiak Tarvaris Jackson Marc Bulger Gus Frerotte Peyton Hillis	RB RB WR WR TE K D/ST HC QB QB RB	OAK WAS IND MIA DAL NWE KAN CHI TAM HOU MIN STL MIN DEN	\$750000 vs HOU \$750000 vs PHI \$750000 @ JAC \$750000 @ KAN \$750000 vs BAL \$750000 vs ARI \$500000 vs GNB \$500000 vs SDG \$650000 @ OAK \$1000000 vs ATL \$1000000 vs SFO \$1000000 vs BUF	* * * * * * *	10 22 16 13 5 14 12 9 14 -6 31 18 0
Kyle Orton Peyton Hillis LenDale White Clinton Portis Ted Ginn Jr. Anquan Boldin Randy Moss Tony Gonzalez Robbie Gould Tampa Bay Buccaneers Gary Kubiak Tarvaris Jackson Marc Bulger Gus Frerotte Darren McFadden Dominic Rhodes LaMont Jordan Devin Thomas	RB RB RB WR WR TE K D/ST HC QB QB RB RB RB RB WR	DEN TEN WAS MIA ARI NWE KAN CHI TAM HOU MIN STL MIN OAK IND NWE WAS	\$750000 \$750000 \$750000 \$750000 \$750000 \$750000 \$500000 \$650000 \$1000000 \$1000000 \$750000 \$750000 \$750000	VS KAN VS CLE @ BUF WS STL @ SEA @ SEA @ DAC WS CAR @ GNB @ DET @ DET @ SDG VS CIN @ SEA @ BAL	* * * * * *	13 20 3 1 6 5 13 13 25 12 25 18 1 0 12 1	Kyle Orton Darren McFadden Clinton Portis Dominic Rhodes Ted Ginn Jr. Patrick Crayton Randy Moss Tony Gonzalez Robbie Gould Tampa Bay Buccaneers Gary Kubiak Tarvaris Jackson Marc Bulger Gus Frerotte Peyton Hillis LenDale White LaMont Jordan Devin Thomas	RB RB WR WR WR TE K D/ST HC QB QB RB RB RB RB WR	OAK WAS IND MIA DAL NWE KAN CHI TAM HOU MIN STL MIN DEN TEN NWE WAS	\$750000 vs HOU \$750000 vs PHI \$750000 @ JAC \$750000 @ KAN \$750000 vs BAL \$750000 vs MIA \$450000 vs GNB \$500000 vs SDG \$650000 @ OAK \$1000000 vs ATL \$1000000 vs ATL \$750000 vs BUF \$750000 vs PHI \$750000 vs PHI	* * * * * * * * * * * * * *	10 22 16 13 5 14 12 9 14 -6 31 18 0 0
Kyle Orton Peyton Hillis LenDale White Clinton Portis Ted Ginn Jr. Anquan Boldin Randy Moss Tony Gonzalez Robbie Gould Tampa Bay Buccaneers Gary Kubiak Tarvaris Jackson Marc Bulger Gus Frerotte Darren McFadden Dominic Rhodes LaMont Jordan Devin Thomas Greg Camarillo Patrick Crayton Billy Miller	RB RB RB WR WR TE K D/ST HC QB QB RB RB RB WR WR TE	DEN TEN WAS MIA ARII NWE KAN CHI TAM HOU MIN STL MIN OAK IND NWE WAS MIA DAL NOR	\$750000 \$750000 \$750000 \$750000 \$750000 \$750000 \$500000 \$650000 \$1000000 \$1000000 \$750000 \$750000 \$750000 \$750000 \$750000 \$750000 \$750000	VS KAN VS CLE @ BALF VS STL @ SEA @ DEN VS JAC @ CAR @ GNB @ DET @ ARI @ DET G SEA @ BAL @ BUF VS ATL	* * * * * * * *	13 20 3 1 6 5 13 13 25 12 25 18 1 0 12 1 2	Kyle Orton Darren McFadden Clinton Portis Dominic Rhodes Ted Ginn Jr. Patrick Crayton Randy Moss Tony Gonzalez Robbie Gould Tampa Bay Buccaneers Gary Kubiak Tarvaris Jackson Marc Bulger Gus Frerotte Peyton Hillis LenDale White LaMont Jordan Devin Thomas Greg Camarillo Anquan Boldin Billy Miller	RB RB WR WR TE K D/ST HC QB QB RB RB WR WR TE	OAK WAS IND MIA DAL NWE KAN CHI TAM HOU MIN STL MIN DEN TEN NWE WAS MIA ARI NOR	\$750000 VS HOU \$750000 VS PHI \$750000 @ JAC \$750000 @ KAN \$750000 VS BAL \$750000 VS MIA \$500000 VS GNB \$500000 VS SDG \$650000 @ OAK \$1000000 VS SFO \$1000000 VS SFO \$1000000 VS ATL \$750000 VS PHI \$750000 VS PHI \$750000 @ KAN \$750000 @ KAN \$750000 @ WWE \$400000 @ DET	* * * * * * * * * *	10 22 16 13 5 14 12 9 14 -6 31 18 0 0 17 31 1 0 0 33
Kyle Orton Peyton Hillis LenDale White Clinton Portis Ted Ginn Jr. Anquan Boldin Randy Moss Tony Gonzalez Robbie Gould Tampa Bay Buccaneers Gary Kubiak Tarvaris Jackson Marc Bulger Gus Frerotte Darren McFadden Dominic Rhodes LaMont Jordan Devin Thomas Greg Camarillo Patrick Crayton	RB RB WR WR WR TE K D/ST HC QB QB RB RB RB RB RB WR WR	DEN TEN WAS MIA ARI NWE KAN HOU MIN STL MIN OAK IND EWAS MIA DAL	\$750000 \$750000 \$750000 \$750000 \$750000 \$500000 \$650000 \$100000 \$100000 \$750000 \$750000 \$750000 \$750000 \$750000 \$750000	VS KAN VS CLE @ BUF VS STL @ SEA @ DET @ CAR @ GNB @ DET @ SDG VS CIN @ SEA @ BUF WS JAC @ BUF VS ALC WS SDG	* * * * * *	13 20 3 1 6 5 13 25 12 25 18 1 0 12 1 2	Kyle Orton Darren McFadden Clinton Portis Dominic Rhodes Ted Ginn Jr. Patrick Crayton Randy Moss Tony Gonzalez Robbie Gould Tampa Bay Buccaneers Gary Kubiak Tarvaris Jackson Marc Bulger Gus Frerotte Peyton Hillis LenDale White LaMont Jordan Devin Thomas Greg Camarillo Anquan Boldin	RB RB WR WR TE K D/ST HC QB QB RB RB RB RB WR WR WR	OAK WAS IND MIA DAL NWE KAN CHI TAM HOU MIN STL MIN DEN TEN NWE WAS MIA ARI	\$750000 VS HOU \$750000 VS PHI \$750000 @ JAC \$750000 @ KAN \$750000 VS BAL \$750000 VS MIA \$450000 VS GNB \$500000 VS SDG \$650000 @ OAK \$1000000 VS STO \$1000000 VS STO \$1000000 VS ATL \$750000 VS PIT \$750000 VS PIT \$750000 VS PHI \$750000 @ KAN \$750000 @ KAN \$750000 @ NWE	* * * * * * * * * * * * * *	10 22 16 13 5 14 12 9 14 -6 31 18 0 0 17 31 1



Playoff Week 3

RealTime Fantasy

QB	CHI	\$1000000	@ HOU	*	38
RB	IND	\$750000	vs TEN	*	0
RB	WAS	\$750000	@ SFO	*	20
RB	OAK	\$750000	@ TAM	*	1
WR	NWE	\$750000	@ BUF	*	1
WR	DAL	\$750000	@ PHI	*	3
WR	MIA	\$750000	@ NYJ	*	13
TE	KAN	\$500000	@ CIN	*	11
K	CHI	\$450000	@ HOU	*	7
D/ST	TAM	\$500000	vs OAK	*	31
HC	HOU	\$650000	vs CHI	*	12
QB	MIN	\$1000000	vs NYG		0
QB	STL	\$1000000	@ ATL		21
QB	MIN	\$1000000	vs NYG		22
RB	NWE	\$750000	@ BUF		20
RB	TEN	\$750000	@ IND		3
RB	DEN	\$750000	@ SDG	I/R	0
WR	ARI	\$750000	vs SEA		0
WR	MIA	\$750000	@ NYJ	I/R	0
WR	WAS	\$750000	@ SFO		0
TE	CHI	\$500000	@ HOU		0
TE	NOR	\$400000	vs CAR		5
K	OAK	\$450000	@ TAM		7
D/ST	CAR	\$500000	@ NOR		35
HC	SEA	\$650000	@ ARI		-6
		\$17600000			
	RB RB RWR WR WR TE K /ST HC QB QB RB RB RWR WR TE TE K D/ST	RB IND RB WAS RB OAK WR NWE WR DAL WR MIA TE KAN K CHI D/ST TAM HC HOU QB MIN QB STL QB MIN RB NWE RB TEN RB DEN WR ARI WR MIA WR WAS TE CHI TE NOR K OAK D/ST CAR	RB IND \$750000 RB WAS \$750000 WR NWE \$750000 WR NWE \$750000 WR MIA \$750000 TE KAN \$500000 HC HOU \$650000 QB MIN \$1000000 QB MIN \$1000000 QB MIN \$750000 RB TEN \$750000 RB TEN \$750000 RB DEN \$750000 WR ARI \$750000 WR ARI \$750000 WR WAS \$750000 WR WAS \$750000 TE CHI \$500000 TE CHI \$500000 K 9400000 K 94000000 K 9400000 K 94000000 K 9400000000 K 94000000 K 94000000000 K 94000000000000000000000000000000000000	RB IND \$750000 vs TEN RB WAS \$750000 @ SFO RB OAK \$750000 @ TAM WR NWE \$750000 @ PHI WR DAL \$750000 @ PHI WR MIA \$750000 @ PHI WR MIA \$750000 @ NYJ TE KAN \$500000 @ CIN K CHI \$450000 WS OAK HC HOU \$650000 VS CHI QB MIN \$1000000 VS NYG QB STL \$1000000 VS NYG QB STL \$1000000 VS NYG QB STL \$1000000 VS NYG QB MIN \$1000000 VS NYG QB STL \$750000 BUF RB TEN \$750000 BUF RB TEN \$750000 BYJ WR WAS \$750000 SFO <td>RB IND \$750000 @ FOO *RB WAS \$750000 @ SFO *RB OAK \$750000 @ TAM *WR NWE \$750000 @ TAM *WR NWE \$750000 @ PHI *WR MIA \$750000 @ NYJ *TE KAN \$50000 @ HOU *D/ST TAM \$500000 WS CHI *ACHIOLOGY WS CHI \$450000 WS CHI *ACHIOLOGY WS CHI \$1000000 WS CHI \$10000000 WS CHI \$10000000 WS CHI \$1000000000 WS CHI \$1000000000000000000000000000000000000</td>	RB IND \$750000 @ FOO *RB WAS \$750000 @ SFO *RB OAK \$750000 @ TAM *WR NWE \$750000 @ TAM *WR NWE \$750000 @ PHI *WR MIA \$750000 @ NYJ *TE KAN \$50000 @ HOU *D/ST TAM \$500000 WS CHI *ACHIOLOGY WS CHI \$450000 WS CHI *ACHIOLOGY WS CHI \$1000000 WS CHI \$10000000 WS CHI \$10000000 WS CHI \$1000000000 WS CHI \$1000000000000000000000000000000000000



Week 1							Week 3					
Tony Romo	QB	DAL	\$1000000	@ CLE	*	35	Tony Romo	QB	DAL	\$1000000 @ GNB	*	22
Willis McGahee	RB	BAL	\$750000	vs CIN	*	0	Chris Johnson	RB	TEN	\$750000 vs HOU	*	10
Jonathan Stewart	RB	CAR	\$750000	@ SDG	*	7	Jonathan Stewart	RB	CAR	\$750000 @ MIN	*	12
Kevin Smith	RB	DET	\$750000	@ ATL	*	20	Kevin Smith	RB	DET	\$750000 @ SFO	*	1
Donald Driver	WR	GNB	\$750000	vs MIN	*	3	Donald Driver	WR	GNB	\$750000 vs DAL	*	7
Reggie Wayne	WR	IND	\$750000	vs CHI	*	14	Reggie Wayne	WR	IND	\$750000 vs JAC	*	7
Calvin Johnson	WR	DET	\$750000	@ ATL	*	15	Calvin Johnson	WR	DET	\$750000 @ SFO	*	4
Jason Witten	TE	DAL	\$500000	@ CLE	*	9	Jason Witten	TE	DAL	\$500000 @ GNB	*	6
Matt Stover	K	BAL	\$500000	vs CIN	*	4	David Akers	K	PHI	\$450000 vs PIT	*	7
Denver Broncos	D/ST	DEN	\$500000		*	40	Kansas City Chiefs	D/ST	KAN	\$500000 @ ATL	*	27
Tom Coughlin	HC	NYG	\$200000		*	12	Tom Coughlin	HC	NYG	\$200000 vs CIN	*	12
Jon Kitna	QB	DET	\$1000000			28	Kerry Collins	QB	TEN	\$1000000 vs HOU		17
Aaron Rodgers	QB	GNB	\$1000000			44	Aaron Rodgers	QB	GNB	\$1000000 vs DAL		30
Brady Quinn	QB	CLE	\$1000000			0	Brady Quinn	QB	CLE	\$1000000 @ BAL		0
Cedric Benson	RB	CIN	\$750000			0	Warrick Dunn	RB	TAM	\$750000 @ CHI		6
DeShawn Wynn	RB	GNB	\$750000			0	Willis McGahee	RB	BAL	\$750000 vs CLE		16
Kenneth Darby	RB	STL	\$750000			0	Cedric Benson	RB	CIN	\$750000 @ NYG		0
Darrell Jackson	WR	DEN	\$750000			10	Darrell Jackson	WR	DEN	\$750000 vs NOR		0
Koren Robinson	WR WR	SEA DET	\$750000 \$750000			0 0	Antonio Bryant	WR WR	TAM DET	\$750000 @ CHI \$750000 @ SFO		18 0
Keary Colbert Ernest Wilford	WR	MIA	\$750000	_		0	Keary Colbert Josh Morgan	WR	SFO	\$750000 @ SFO \$750000 vs DET		1
Eric Johnson	TE	NOR	\$400000			0	Eric Johnson	TE	NOR	\$400000 VS DE1		0
Tony Scheffler	TE	DEN	\$400000			7	Tony Scheffler	TE	DEN	\$400000 @ DEN \$400000 vs NOR		0
David Akers	K	PHI	\$450000			8	Matt Stover	K	BAL	\$500000 vs NOR		3
Kansas City Chiefs	D/ST	KAN	\$500000			47	Denver Broncos	D/ST	DEN	\$500000 vs NOR		48
Marvin Lewis	HC.	CIN	\$200000			-6	Marvin Lewis	HC.	CIN	\$200000 @ NYG		-6
			\$17400000	U		-			•	\$17400000		-
Week 2							Week 4					
	QB	DAL	\$1000000	vs PHI	*	47		QB	DAL	\$1000000 vs WAS	*	46
Week 2 Tony Romo Kevin Smith	QB RB	DAL DET	\$1000000 \$750000		*	47 8	Week 4 Tony Romo Jonathan Stewart	QB RB	DAL CAR	\$1000000 vs WAS \$750000 vs ATL	*	46 13
Tony Romo				vs GNB	* * *		Tony Romo				* * *	
Tony Romo Kevin Smith	RB	DET	\$750000	vs GNB vs CHI	* * *	8	Tony Romo Jonathan Stewart	RB	CAR	\$750000 vs ATL	* * * *	13
Tony Romo Kevin Smith Jonathan Stewart	RB RB	DET CAR TEN DET	\$750000 \$750000	vs GNB vs CHI @ CIN	* * * *	8 29 19 29	Tony Romo Jonathan Stewart Chris Johnson	RB RB	CAR TEN	\$750000 vs ATL \$750000 vs MIN	* * * *	13 26 7 3
Tony Romo Kevin Smith Jonathan Stewart Chris Johnson	RB RB RB	DET CAR TEN	\$750000 \$750000 \$750000	vs GNB vs CHI @ CIN vs GNB	* * * * * *	8 29 19	Tony Romo Jonathan Stewart Chris Johnson Willis McGahee	RB RB RB	CAR TEN BAL	\$750000 vs ATL \$750000 vs MIN \$750000 @ PIT	* * * * * *	13 26 7 3 0
Tony Romo Kevin Smith Jonathan Stewart Chris Johnson Calvin Johnson	RB RB RB WR	DET CAR TEN DET	\$750000 \$750000 \$750000 \$750000	vs GNB vs CHI @ CIN vs GNB @ MIN	* * * * * * * *	8 29 19 29	Tony Romo Jonathan Stewart Chris Johnson Willis McGahee Antonio Bryant	RB RB RB WR WR TE	CAR TEN BAL TAM GNB DEN	\$750000 vs ATL \$750000 vs MIN \$750000 @ PIT \$750000 vs GNB	*	13 26 7 3 0 2
Tony Romo Kevin Smith Jonathan Stewart Chris Johnson Calvin Johnson Reggie Wayne Donald Driver Jason Witten	RB RB RB WR WR TE	DET CAR TEN DET IND GNB DAL	\$750000 \$750000 \$750000 \$750000 \$750000 \$750000 \$500000	vs GNB vs CHI @ CIN vs GNB @ MIN @ DET vs PHI	* * * * * * * *	8 29 19 29 15 11	Tony Romo Jonathan Stewart Chris Johnson Willis McGahee Antonio Bryant Donald Driver Tony Scheffler Jason Witten	RB RB RB WR TE TE	CAR TEN BAL TAM GNB DEN DAL	\$750000 vs ATL \$750000 vs MIN \$750000 @ PIT \$750000 @ GNB \$750000 @ TAM \$400000 @ KAN \$500000 vs WAS	* * * * * * * *	13 26 7 3 0 2
Tony Romo Kevin Smith Jonathan Stewart Chris Johnson Calvin Johnson Reggie Wayne Donald Driver Jason Witten David Akers	RB RB RB WR WR TE K	DET CAR TEN DET IND GNB DAL PHI	\$750000 \$750000 \$750000 \$750000 \$750000 \$750000 \$500000 \$450000	vs GNB vs CHI @ CIN vs GNB @ MIN @ DET vs PHI @ DAL	* * * * * * * * * * * * * * * * * * * *	8 29 19 29 15 11 16	Tony Romo Jonathan Stewart Chris Johnson Willis McGahee Antonio Bryant Donald Driver Tony Scheffler Jason Witten David Akers	RB RB RB WR TE TE K	CAR TEN BAL TAM GNB DEN DAL PHI	\$750000 vs ATL \$750000 vs MIN \$750000 @ PIT \$750000 vs GNB \$750000 @ TAM \$400000 @ KAN \$500000 vs WAS \$450000 @ CHI	*	13 26 7 3 0 2 15 6
Tony Romo Kevin Smith Jonathan Stewart Chris Johnson Calvin Johnson Reggie Wayne Donald Driver Jason Witten David Akers Kansas City Chiefs	RB RB WR WR WR TE K	DET CAR TEN DET IND GNB DAL PHI KAN	\$750000 \$750000 \$750000 \$750000 \$750000 \$750000 \$500000 \$450000	vs GNB vs CHI @ CIN vs GNB @ MIN @ DET vs PHI @ DAL vs OAK	* * * * * * * * * *	8 29 19 29 15 11 16 14 41	Tony Romo Jonathan Stewart Chris Johnson Willis McGahee Antonio Bryant Donald Driver Tony Scheffler Jason Witten David Akers Denver Broncos	RB RB WR WR TE TE K D/ST	CAR TEN BAL TAM GNB DEN DAL PHI DEN	\$750000 vs ATL \$750000 vs MIN \$750000 @ PIT \$750000 @ TAM \$400000 @ KAN \$500000 W WAS \$450000 @ CHI \$500000 @ KAN	*	13 26 7 3 0 2 15 6 30
Tony Romo Kevin Smith Jonathan Stewart Chris Johnson Calvin Johnson Reggie Wayne Donald Driver Jason Witten David Akers Kansas City Chiefs Tom Coughlin	RB RB RB WR WR TE K D/ST HC	DET CAR TEN DET IND GNB DAL PHI KAN NYG	\$750000 \$750000 \$750000 \$750000 \$750000 \$750000 \$500000 \$450000 \$500000 \$200000	vs GNB vs CHI @ CIN vs GNB @ MIN @ DET vs PHI @ DAL vs OAK @ STL	* * * * * * * * * *	8 29 19 29 15 11 16 14 41	Tony Romo Jonathan Stewart Chris Johnson Willis McGahee Antonio Bryant Donald Driver Tony Scheffler Jason Witten David Akers Denver Broncos Marvin Lewis	RB RB WR WR TE TE K D/ST HC	CAR TEN BAL TAM GNB DEN DAL PHI DEN CIN	\$750000 vs ATL \$750000 vs MIN \$750000 @ PIT \$750000 @ TAM \$400000 @ KAN \$500000 vs WAS \$450000 @ CHI \$500000 @ KAN \$200000 vs CLE	*	13 26 7 3 0 2 15 6 30 -6
Tony Romo Kevin Smith Jonathan Stewart Chris Johnson Calvin Johnson Reggie Wayne Donald Driver Jason Witten David Akers Kansas City Chiefs Tom Coughlin Brady Quinn	RB RB WR WR TE K D/ST HC QB	DET CAR TEN DET IND GNB DAL PHI KAN NYG CLE	\$750000 \$750000 \$750000 \$750000 \$750000 \$750000 \$500000 \$450000 \$200000 \$1000000	vs GNB vs CHI @ CIN vs GNB @ MIN @ DET vs PHI @ DAL vs OAK @ STL vs PIT	* * * * * * * * *	8 29 19 29 15 11 16 14 41 41 0	Tony Romo Jonathan Stewart Chris Johnson Willis McGahee Antonio Bryant Donald Driver Tony Scheffler Jason Witten David Akers Denver Broncos Marvin Lewis Brady Quinn	RB RB WR WR TE TE K D/ST HC QB	CAR TEN BAL TAM GNB DEN DAL PHI DEN CIN CLE	\$750000 vs ATL \$750000 vs MIN \$750000 vs MIN \$750000 vs GNB \$750000 @ TAM \$400000 @ KAN \$500000 ws WAS \$450000 @ CHI \$500000 ws CLE \$1000000 @ CIN	*	13 26 7 3 0 2 15 6 30 -6 0
Tony Romo Kevin Smith Jonathan Stewart Chris Johnson Calvin Johnson Reggie Wayne Donald Driver Jason Witten David Akers Kansas City Chiefs Tom Coughlin Brady Quinn Aaron Rodgers	RB RB WR WR TE K D/ST HC QB QB	DET CAR TEN DET IND GNB DAL PHI KAN NYG CLE GNB	\$750000 \$750000 \$750000 \$750000 \$750000 \$750000 \$500000 \$450000 \$200000 \$1000000	vs GNB vs CHI @ CIN vs GNB @ MIN @ DET vs PHI @ DAL vs OAK @ STL vs PIT @ DET	* * * * * * * * *	8 29 19 29 15 11 16 14 41 12 0	Tony Romo Jonathan Stewart Chris Johnson Willis McGahee Antonio Bryant Donald Driver Tony Scheffler Jason Witten David Akers Denver Broncos Marvin Lewis Brady Quinn Aaron Rodgers	RB RB WR WR TE TE K D/ST HC QB QB	CAR TEN BAL TAM GNB DEN DAL PHI DEN CIN CLE GNB	\$750000 vs ATL \$750000 vs MIN \$750000 vs GNB \$750000 @ TAM \$400000 @ KAN \$500000 vs WAS \$4500000 @ CHI \$500000 @ KAN \$200000 vs CLE \$1000000 @ CIN \$1000000 @ TAM	*	13 26 7 3 0 2 15 6 30 -6 0
Tony Romo Kevin Smith Jonathan Stewart Chris Johnson Calvin Johnson Reggie Wayne Donald Driver Jason Witten David Akers Kansas City Chiefs Tom Coughlin Brady Quinn Aaron Rodgers Kerry Collins	RB RB WR WR WR TE K D/ST HC QB QB	DET CAR TEN DET IND GNB DAL PHI KAN NYG CLE GNB TEN	\$750000 \$750000 \$750000 \$750000 \$750000 \$750000 \$500000 \$450000 \$200000 \$1000000 \$1000000	vs GNB vs CHI @ CIN vs GNB @ MIN @ DET vs PHI @ DAL vs OAK @ STL vs PIT @ DET @ CIN	* * * * * * * * *	8 29 19 29 15 11 16 14 41 12 0	Tony Romo Jonathan Stewart Chris Johnson Willis McGahee Antonio Bryant Donald Driver Tony Scheffler Jason Witten David Akers Denver Broncos Marvin Lewis Brady Quinn Aaron Rodgers Kerry Collins	RB RB WR WR TE TE K D/ST HC QB QB	CAR TEN BAL TAM GNB DEN DAL PHI DEN CIN CLE GNB TEN	\$750000 vs ATL \$750000 vs MIN \$750000 @ PIT \$750000 @ TAM \$400000 @ KAN \$500000 @ KAN \$200000 @ KAN \$200000 vs CLE \$1000000 @ CIN \$1000000 @ CIN \$1000000 ws MIN	*	13 26 7 3 0 2 15 6 30 -6 0 13
Tony Romo Kevin Smith Jonathan Stewart Chris Johnson Calvin Johnson Reggie Wayne Donald Driver Jason Witten David Akers Kansas City Chiefs Tom Coughlin Brady Quinn Aaron Rodgers Kerry Collins Kenneth Darby	RB RB RB WR WR TE K D/ST HC QB QB RB	DET CAR TEN DET IND GNB DAL PHI KAN NYG CLE GNB TEN STL	\$750000 \$750000 \$750000 \$750000 \$750000 \$750000 \$450000 \$200000 \$1000000 \$1000000 \$750000	VS GNB VS CHI @ CIN VS GNB @ MIN @ DET VS PHI @ DAL VS OAK @ STL VS PIT @ DET @ CIN VS NYG	* * * * * * * * *	8 29 19 29 15 11 16 14 41 12 0 49 16 0	Tony Romo Jonathan Stewart Chris Johnson Willis McGahee Antonio Bryant Donald Driver Tony Scheffler Jason Witten David Akers Denver Broncos Marvin Lewis Brady Quinn Aaron Rodgers Kerry Collins Kevin Smith	RB RB WR WR TE TE K D/ST HC QB QB RB	CAR TEN BAL TAM GNB DEN DAL PHI DEN CIN CLE GNB TEN DET	\$750000 vs ATL \$750000 vs MIN \$750000 @ PIT \$750000 @ TAM \$400000 @ KAN \$500000 @ CHI \$500000 @ CHI \$500000 @ CIN \$1000000 @ TAM \$1000000 vs MIN \$1000000 vs MIN \$1000000 vs MIN \$750000 vs bye>	*	13 26 7 3 0 2 15 6 30 -6 0 13 14
Tony Romo Kevin Smith Jonathan Stewart Chris Johnson Calvin Johnson Reggie Wayne Donald Driver Jason Witten David Akers Kansas City Chiefs Tom Coughlin Brady Quinn Aaron Rodgers Kerry Collins Kenneth Darby Cedric Benson	RB RB RB WR WR TE K D/ST HC QB QB RB RB RB	DET CAR TEN DET IND GNB DAL PHI KAN NYG CLE GNB TEN STL CIN	\$750000 \$750000 \$750000 \$750000 \$750000 \$750000 \$500000 \$450000 \$200000 \$1000000 \$1000000 \$750000 \$750000	VS GNB VS CHI @ CIN VS GNB @ MIN @ DET VS PHI @ DAL VS OAK WS STL VS PIT @ DET WS CIN VS CIN VS CIN VS CIN VS TEN	* * * * * * * * *	8 29 19 29 15 11 16 14 41 12 0 49 16 0	Tony Romo Jonathan Stewart Chris Johnson Willis McGahee Antonio Bryant Donald Driver Tony Scheffler Jason Witten David Akers Denver Broncos Marvin Lewis Brady Quinn Aaron Rodgers Kerry Collins Kevin Smith Cedric Benson	RB RB RB WR WR TE TE K D/ST HC QB QB RB RB	CAR TEN BAL TAM GNB DEN DAL PHI DEN CIN CLE GNB TEN DET CIN	\$750000 vs ATL \$750000 vs MIN \$750000 vs MIN \$750000 vs GNB \$750000 @ TAM \$400000 @ KAN \$500000 ws WAS \$450000 @ CHI \$500000 @ CIN \$1000000 @ TAM \$1000000 ws MIN \$750000 vs CLE \$750000 vs CLE	*	13 26 7 3 0 2 15 6 30 -6 0 13 14 0
Tony Romo Kevin Smith Jonathan Stewart Chris Johnson Calvin Johnson Reggie Wayne Donald Driver Jason Witten David Akers Kansas City Chiefs Tom Coughlin Brady Quinn Aaron Rodgers Kerry Collins Kenneth Darby Cedric Benson Willis McGahee	RB RB RB WR WR TE K D/ST HC QB QB RB RB RB RB	DET CAR TEN DET IND GNB DAL PHI KAN NYG CLE GNB TEN STL CIN BAL	\$750000 \$750000 \$750000 \$750000 \$750000 \$750000 \$500000 \$500000 \$200000 \$1000000 \$1000000 \$750000 \$750000	vs GNB vs CHI @ CIN vs GNB ws GMIN @ DET vs PHI @ DAL vs OSTL vs PIT @ CIN vs NET Ws NYEN vs YEN vs YEN vs Cype>	* * * * * * * * *	8 29 19 29 15 11 16 14 41 12 0 49 16 0	Tony Romo Jonathan Stewart Chris Johnson Willis McGahee Antonio Bryant Donald Driver Tony Scheffler Jason Witten David Akers Denver Broncos Marvin Lewis Brady Quinn Aaron Rodgers Kerry Collins Kevin Smith Cedric Benson Warrick Dunn	RB RB RB WR WR TE K D/ST HC QB QB RB RB RB RB	CAR TEN BAL TAM GNB DEN DAL PHI DEN CIN CLE GNB TEN DET CIN TAM	\$750000 vs ATL \$750000 vs MIN \$750000 vs MIN \$750000 vs GNB \$750000 @ TAM \$400000 @ KAN \$500000 @ CHI \$500000 @ CH \$200000 vs CLE \$1000000 @ TAM \$1000000 vs MIN \$7500000 vs CLE \$750000 vs CLE \$750000 vs CLE	*	13 26 7 3 0 2 15 6 30 -6 0 13 14 0 0
Tony Romo Kevin Smith Jonathan Stewart Chris Johnson Calvin Johnson Reggie Wayne Donald Driver Jason Witten David Akers Kansas City Chiefs Tom Coughlin Brady Quinn Aaron Rodgers Kerry Collins Kenneth Darby Cedric Benson Willis McGahee Josh Morgan	RB RB RB WR WR TE K D/ST HC QB QB RB RB RB	DET CAR TEN DET IND GNB DAL PHI KAN NYG CLE GNB TEN STL CIN	\$750000 \$750000 \$750000 \$750000 \$750000 \$750000 \$500000 \$450000 \$200000 \$1000000 \$1000000 \$750000 \$750000	vs GNB vs CHI @ CIN vs GNB @ MIN @ DET vs PHI vs PAI vs OAK @ STL vs PIT @ CIN vs NYG vs TEN vs YSG vs TEN vs PSEA	* * * * * * * *	8 29 19 29 15 11 16 14 41 12 0 49 16 0	Tony Romo Jonathan Stewart Chris Johnson Willis McGahee Antonio Bryant Donald Driver Tony Scheffler Jason Witten David Akers Denver Broncos Marvin Lewis Brady Quinn Aaron Rodgers Kerry Collins Kevin Smith Cedric Benson	RB RB RB WR WR TE TE K D/ST HC QB QB RB RB	CAR TEN BAL TAM GNB DEN DAL PHI DEN CIN CLE GNB TEN DET CIN	\$750000 vs ATL \$750000 vs MIN \$750000 @ PIT \$750000 @ TAM \$400000 @ KAN \$500000 @ KAN \$200000 @ CIN \$1000000 @ CIN \$1000000 @ CIN \$1000000 ws MIN \$750000 vs CLE \$750000 vs CLE \$750000 vs CLE	*	13 26 7 3 0 2 15 6 30 -6 0 13 14 0
Tony Romo Kevin Smith Jonathan Stewart Chris Johnson Calvin Johnson Reggie Wayne Donald Driver Jason Witten David Akers Kansas City Chiefs Tom Coughlin Brady Quinn Aaron Rodgers Kerry Collins Kenneth Darby Cedric Benson Willis McGahee Josh Morgan Keary Colbert	RB RB RB WR WR TE K D/ST HC QB QB RB RB RB RB RB WR	DET CAR TEN DET IND GNB DAL PHI KAN NYG CLB GNB TEN STL CIN BAL SFO	\$750000 \$750000 \$750000 \$750000 \$750000 \$750000 \$500000 \$200000 \$1000000 \$1000000 \$750000 \$750000 \$750000	vs GNB vs CHI @ CIN B GNB @ MIN @ DET vs PHI vs OAK @ STL vs PIT @ DET vs NYG vs TEN vbye> d SCIN vs GNB	* * * * * * * * *	8 29 19 29 15 11 16 14 41 12 0 49 16 0 0	Tony Romo Jonathan Stewart Chris Johnson Willis McGahee Antonio Bryant Donald Driver Tony Scheffler Jason Witten David Akers Denver Broncos Marvin Lewis Brady Quinn Aaron Rodgers Kerry Collins Kevin Smith Cedric Benson Warrick Dunn Josh Morgan	RB RB RB WR WR TE TE K D/ST HC QB QB RB RB RB RB RB RB	CAR TEN BAL TAM GNB DEN DAL PHI DEN CLE GNB TEN DET TAM SFO	\$750000 vs ATL \$750000 vs MIN \$750000 @ PIT \$750000 @ TAM \$400000 @ KAN \$500000 @ KAN \$200000 @ CIN \$1000000 @ CIN \$1000000 @ CIN \$1000000 ws MIN \$750000 vs CLE \$750000 vs CLE \$750000 vs CLE	*	13 26 7 3 0 2 15 6 30 -6 0 13 14 0 0
Tony Romo Kevin Smith Jonathan Stewart Chris Johnson Calvin Johnson Reggie Wayne Donald Driver Jason Witten David Akers Kansas City Chiefs Tom Coughlin Brady Quinn Aaron Rodgers Kerry Collins Kenneth Darby Cedric Benson Willis McGahee Josh Morgan	RB RB RB WR WR TE K D/ST HC QB QB RB RB RB RB WR WR	DET CAR TEN DET IND GNB DAHI KAN NYG CLE GNB TEN STLN BALO DET	\$750000 \$750000 \$750000 \$750000 \$750000 \$750000 \$450000 \$200000 \$1000000 \$1000000 \$750000 \$750000 \$750000 \$750000	vs GNB vs CHI @ CIN vs GNB @ MIN @ DET vs PHI @ DAK @ STL vs PIT @ DET vs NYG vs TEN cbye> @ SEA g SEA vs ATL	* * * * * * * *	8 29 19 29 15 11 16 14 41 12 0 49 16 0 0	Tony Romo Jonathan Stewart Chris Johnson Willis McGahee Antonio Bryant Donald Driver Tony Scheffler Jason Witten David Akers Denver Broncos Marvin Lewis Brady Quinn Aaron Rodgers Kerry Collins Kevin Smith Cedric Benson Warrick Dunn Josh Morgan Calvin Johnson Keary Colbert	RB RB WR WR TE TE K D/ST HCB QB RB RB RB RB RB WR WR	CAR TEN BAL TAM GNB DEN DAL PHI DEN CLE GNB TEN DET TAM SFO DET	\$750000 vs ATL \$750000 vs MIN \$750000 @ PIT \$750000 @ TAM \$400000 @ KAN \$500000 @ CHI \$500000 @ CHI \$500000 @ CIN \$1000000 @ CIN \$1000000 vs CLE \$1000000 vs MIN \$750000 vs CLE \$750000 vs CLE \$750000 vs CLE \$750000 vs CLE \$750000 vs GNB \$750000 @ NOR \$750000 \$7	*	13 26 7 3 0 2 15 6 30 -6 0 13 14 0 0
Tony Romo Kevin Smith Jonathan Stewart Chris Johnson Calvin Johnson Reggie Wayne Donald Driver Jason Witten David Akers Kansas City Chiefs Tom Coughlin Brady Quinn Aaron Rodgers Kerry Collins Kenneth Darby Cedric Benson Willis McGahee Josh Morgan Keary Colbert Antonio Bryant	RB RB WR WR WR TE K D/ST HC QB QB RB RB RB WR WR WR	DET CAR TEN DET IND GNB DALI KAN NYG CLE GNB TEN STL CIAL SFO DET TAM	\$750000 \$750000 \$750000 \$750000 \$750000 \$750000 \$500000 \$200000 \$1000000 \$1000000 \$750000 \$750000 \$750000 \$750000 \$750000	vs GNB vs CHI @ CIN vs GNIN vs GNIN @ DET vs PHI @ DAL vs PIT @ DET vs NYG vs TEN vs YEN SEA vs GNIN vs SDG	* * * * * * * *	8 29 19 29 15 11 16 14 41 12 0 49 16 0 0	Tony Romo Jonathan Stewart Chris Johnson Willis McGahee Antonio Bryant Donald Driver Tony Scheffler Jason Witten David Akers Denver Broncos Marvin Lewis Brady Quinn Aaron Rodgers Kerry Collins Kevin Smith Cedric Benson Warrick Dunn Josh Morgan Calvin Johnson	RB RB RB WR TE TE K /ST HC QB QB RB RB RB WR WR WR	CAR TEN BAL TAMB DEN DAL PHI DEN CILE GEN DET CIN TAM SFO DET DET	\$750000 vs ATL \$750000 vs MIN \$750000 @ PIT \$750000 @ TAM \$400000 @ KAN \$500000 W WAS \$450000 @ CHI \$500000 @ CIN \$1000000 @ TAM \$1000000 W TAM \$1000000 vs MIN \$750000 vs CLE \$750000 vs GNB \$750000 ws GNB \$750000 dye> \$750000 dye>	*	13 26 7 3 0 2 15 6 30 -6 0 13 14 0 0
Tony Romo Kevin Smith Jonathan Stewart Chris Johnson Calvin Johnson Reggie Wayne Donald Driver Jason Witten David Akers Kansas City Chiefs Tom Coughlin Brady Quinn Aaron Rodgers Kerry Collins Kenneth Darby Cedric Benson Willis McGahee Josh Morgan Keary Colbert Antonio Bryant Darrell Jackson	RB RB RWR WR TE K D/C QB QB RB RB WR WR WR	DET CAR TEN DET INDB DAL PHI KAN NYG CLB TEN STL CIN BAL SFOT TAM DEN	\$750000 \$750000 \$750000 \$750000 \$750000 \$750000 \$500000 \$100000 \$1000000 \$750000 \$750000 \$750000 \$750000 \$750000 \$750000 \$750000	vs GNB vs CHI @ CIN vs GNB @ MIN @ DET vs PHI vs PAI vs OAK @ STL vs PIT @ CIN vs NYG vs TEN vs SDG vs SDG vs SDG	* * * * * * * *	8 29 19 29 15 11 16 14 41 12 0 49 16 0 0 0	Tony Romo Jonathan Stewart Chris Johnson Willis McGahee Antonio Bryant Donald Driver Tony Scheffler Jason Witten David Akers Denver Broncos Marvin Lewis Brady Quinn Aaron Rodgers Kery Collins Kevin Smith Cedric Benson Warrick Dunn Josh Morgan Calvin Johnson Keary Colbert Reggie Wayne	RB RB RWR TE K D'C QB RB RB WR WR WR RB RB WR RB WR WR WR	CAR TEN BAL TAM GNB DEN CINE GNB TEN CINE TEN TAM SFOT DET IND	\$750000 vs ATL \$750000 vs MIN \$750000 @ PIT \$750000 @ FIT \$750000 @ CAN \$400000 @ KAN \$500000 @ CHI \$500000 @ CHI \$500000 @ CIN \$1000000 @ TAM \$1000000 @ TAM \$1000000 vs MIN \$750000 vs MIN \$750000 vs CLE \$750000 vs CLE \$750000 vs CNB \$750000 vs CNB	*	13 26 7 3 0 2 15 6 30 -6 0 13 14 0 0 11 1
Tony Romo Kevin Smith Jonathan Stewart Chris Johnson Calvin Johnson Reggie Wayne Donald Driver Jason Witten David Akers Kansas City Chiefs Tom Coughlin Brady Quinn Aaron Rodgers Kerny Collins Kenneth Darby Cedric Benson Willis McGahee Josh Morgan Keary Colbert Antonio Bryant Darrell Jackson Tony Scheffler Eric Johnson Matt Stover	RB RB WR WR TE K /ST HC QB QB RB RB WR WR TE K	DET CAR TENT IND GNB DAL HAN NYG CLE GNB TENT STL CINAM DEN DEN DEN BAL DEN BAL	\$750000 \$750000 \$750000 \$750000 \$750000 \$750000 \$450000 \$1000000 \$1000000 \$750000	vs GNB vs CHI @ CIN vs GNB @ MIN @ DET vs PHI @ DAK @ STL vs PIT @ DET vs NYG vs TEN cbye> @ SGNB vs ATL vs SDG	* * * * * * * * *	8 29 19 29 15 11 16 14 41 12 0 49 16 0 0 0 0	Tony Romo Jonathan Stewart Chris Johnson Willis McGahee Antonio Bryant Donald Driver Tony Scheffler Jason Witten David Akers Denver Broncos Marvin Lewis Brady Quinn Aaron Rodgers Keriy Collins Kevin Smith Cedric Benson Warrick Dunn Josh Morgan Calvin Johnson Keary Colbert Reggie Wayne Darrell Jackson Eric Johnson Matt Stover	RB RB WR TE K /ST CB BB RB WR	CAR TEAL BAM BAM DEN DEN CINE GEN TEAL TEAL TEAL TEAL TEAL TEAL TEAL TEAL	\$750000 vs ATL \$750000 vs MIN \$750000 @ PIT \$750000 @ TAM \$400000 @ KAN \$500000 @ CHI \$500000 @ CHI \$500000 @ CIN \$1000000 @ CIN \$1000000 Ws CLE \$1000000 vs CLE \$1000000 vs CLE \$1000000 vs CLE \$1000000 vs CLE \$750000 vs CLE \$750000 vs CLE \$750000 dbye> \$750000 dbye> \$750000 dbye> \$750000 dbye> \$750000 dbye> \$750000 ws SFO \$750000 ws SFO \$750000 ws SFO \$750000 ws SFO \$750000 ws SFO \$750000 ws SFO \$750000 ws SFO	*	13 26 7 3 0 2 15 6 30 -6 0 13 14 0 0 0 11 1 0 0 0 8
Tony Romo Kevin Smith Jonathan Stewart Chris Johnson Calvin Johnson Reggie Wayne Donald Driver Jason Witten David Akers Kansas City Chiefs Tom Coughlin Brady Quinn Aaron Rodgers Kerry Collins Kenneth Darby Cedric Benson Willis McGahee Josh Morgan Keary Colbert Antonio Bryant Darrell Jackson Tony Scheffler Eric Johnson Matt Stover Denver Broncos	RB RB RB WR WR TE K D/ST HC QB QB RB RB WR WR WR TE TE K D/ST	DET CAR TEN TEN DET IND GNB DAL PHI MAN NYG CLE GNB TSTL CIN BAL SFO TAM DEN NOR DEN NOR DEN DEN BAL DEN	\$750000 \$750000 \$750000 \$750000 \$750000 \$500000 \$450000 \$1000000 \$1000000 \$750000 \$750000 \$750000 \$750000 \$750000 \$750000 \$750000 \$750000 \$750000 \$750000 \$750000 \$750000 \$750000 \$750000	vs GNB vs CHI @ CIN vs GNB @ MIN @ DET vs PHI @ DALK @ STL vs PIT @ DET vs NYG vs TEN vbye> @ SEAB vs ATL vs SDG vs SDG @ WAS vs SDG vs SDG	* * * * * * * *	8 29 19 29 15 11 16 14 41 12 0 49 16 0 0 0 0	Tony Romo Jonathan Stewart Chris Johnson Willis McGahee Antonio Bryant Donald Driver Tony Scheffler Jason Witten David Akers Denver Broncos Marvin Lewis Brady Quinn Aaron Rodgers Kerry Collins Kevin Smith Cedric Benson Warrick Dunn Josh Morgan Calvin Johnson Keary Colbert Reggie Wayne Darrell Jackson Eric Johnson Matt Stover Kansas City Chiefs	RB RB RB WR WR TE K D/ST HC QB QB RB WR WR WR WR WR F K D/ST	CAR TEN BAM GNB DEN DEN CLE GNB TET CIN TAM SFOT DEN NOR NOR NOR KAN	\$750000 vs ATL \$750000 vs MIN \$750000 vs MIN \$750000 vs GNB \$750000 @ TAM \$400000 @ KAN \$500000 vs WAS \$450000 @ CHI \$500000 @ CIN \$1000000 @ TAM \$1000000 vs MIN \$750000 vs GNB \$750000 vs GNB \$750000 vs GNB \$750000 vs GNB \$750000 vs GNB \$750000 dbye> \$750000 dbye> \$750000 @ KAN \$750000 ws GNB \$750000 dbye> \$750000 ws GNB \$750000 vs GNB \$750000 vs GNB \$750000 vs GNB \$750000 vs GNB \$750000 vs GNB \$750000 dbye> \$750000 @ KAN \$750000 @ SFO \$500000 @ PIT \$500000 vs DEN	*	13 26 7 3 0 2 15 6 30 -6 0 13 14 0 0 0 11 1 0 0 0 8 8 6
Tony Romo Kevin Smith Jonathan Stewart Chris Johnson Calvin Johnson Reggie Wayne Donald Driver Jason Witten David Akers Kansas City Chiefs Tom Coughlin Brady Quinn Aaron Rodgers Kerny Collins Kenneth Darby Cedric Benson Willis McGahee Josh Morgan Keary Colbert Antonio Bryant Darrell Jackson Tony Scheffler Eric Johnson Matt Stover	RB RB WR WR TE K /ST HC QB QB RB RB WR WR TE K	DET CAR TENT IND GNB DAL HAN NYG CLE GNB TENT STL CINAM DEN DEN DEN BAL DEN BAL	\$750000 \$750000 \$750000 \$750000 \$750000 \$750000 \$450000 \$1000000 \$1000000 \$750000	vs GNB vs CHI @ CIN vs GNB @ MIN @ DET vs PHI @ DALK @ STL vs PIT @ DET vs NYG vs TEN vbye> @ SEAB vs ATL vs SDG vs SDG @ WAS vs SDG vs SDG	* * * * * * * * *	8 29 19 29 15 11 16 14 41 12 0 49 16 0 0 0 0	Tony Romo Jonathan Stewart Chris Johnson Willis McGahee Antonio Bryant Donald Driver Tony Scheffler Jason Witten David Akers Denver Broncos Marvin Lewis Brady Quinn Aaron Rodgers Keriy Collins Kevin Smith Cedric Benson Warrick Dunn Josh Morgan Calvin Johnson Keary Colbert Reggie Wayne Darrell Jackson Eric Johnson Matt Stover	RB RB WR TE K /ST CB BB RB WR	CAR TEAL BAM BAM DEN DEN CINE GEN TEAL TEAL TEAL TEAL TEAL TEAL TEAL TEAL	\$750000 vs ATL \$750000 vs MIN \$750000 @ PIT \$750000 @ TAM \$400000 @ KAN \$500000 @ CHI \$500000 @ CHI \$500000 @ CIN \$1000000 @ CIN \$1000000 Ws CLE \$1000000 vs CLE \$1000000 vs CLE \$1000000 vs CLE \$1000000 vs CLE \$750000 vs CLE \$750000 vs CLE \$750000 dbye> \$750000 dbye> \$750000 dbye> \$750000 dbye> \$750000 dbye> \$750000 ws SFO \$750000 ws SFO \$750000 ws SFO \$750000 ws SFO \$750000 ws SFO \$750000 ws SFO \$750000 ws SFO	*	13 26 7 3 0 2 15 6 30 -6 0 13 14 0 0 0 11 1 0 0 0 8



Week 5					Week 7					
Week 5 Tony Romo QB Ryan Grant RB Chris Johnson RB Jonathan Stewart RB Donald Driver WR Reggie Wayne WR Calvin Johnson WR Jason Witten TE David Akers K New Orleans Saints D/S Tom Coughlin HC Kerry Collins QB Aaron Rodgers QB Brady Quinn QB Warrick Dunn RB Willis McGahee RB Cedric Benson Antonio Bryant WR Keary Colbert WR Kevin Walter WR Josh Morgan WR Eric Johnson TE Tony Scheffler	IND DET DAL PHI T NOR NYG TEN GNB CLE TAM BAL CIN TAM DET HOU	\$1000000 vs CIN \$750000 vs ATL \$750000 @ BAL \$750000 vs KAN \$750000 vs CHI \$750000 vs CHI \$500000 vs CHI \$450000 vs MIN \$200000 vs SEA \$1000000 @ BAL \$1000000 vs ATL \$1000000 vs ATL \$1000000 vs EN \$750000 @ DEN \$750000 ws TEN \$750000 ws CHI \$750000 vs NWE \$400000 vs MIN \$400000 vs MIN	* * * * * * * * *	26 11 7 7 12 15 1 13 4 64 12 12 48 0 10 10 5 5 1 3 1 0 6	Week 7 Aaron Rodgers Cedric Benson Ryan Grant Chris Johnson Reggie Wayne Kevin Walter Calvin Johnson Jason Witten Matt Stover New Orleans Saints Tom Coughlin Kerry Collins Tony Romo Brady Quinn Warrick Dunn Willis McGahee Jonathan Stewart Donald Driver Antonio Bryant Keary Colbert Josh Morgan Eric Johnson Tony Scheffler	QB RB RB WR WR TE K /ST HC QB BB RB WR WR FE WR FE FE	GNB CIN GNB TEN HOU DET DAL BAOR NYG TEN DAL CAR TAM BAL CARB TAM DET SFO NORN	\$1000000 vs IND \$750000 vs PIT \$750000 vs IND \$750000 @ KAN \$750000 @ GNB \$750000 @ HOU \$500000 @ STL \$500000 @ MIA \$500000 @ KAN \$1000000 @ STL \$1000000 @ WAS \$750000 ws SFO \$1000000 @ WAS \$750000 vs SEA \$750000 vs IND \$750000 vs IND \$750000 vs SEA \$750000 vs IND \$750000 ws SEA \$750000 ws IND \$750000 W SEA \$750000 WS SEA \$750000 WS SEA \$750000 WS SEA \$750000 @ HOU \$750000 @ NYG \$4000000 @ CAR \$4000000 @ CAR		21 8 28 38 2 2 2 28 4 11 19 12 10 0 7 25 15 3 22 1 14 0 0
Matt Stover K	BAL	\$500000 vs TEN		2	Neil Rackers	K	ARI	\$450000 <bye></bye>		0
Kansas City Chiefs D/S Marvin Lewis HC	T KAN CIN	\$500000 @ CAR \$200000 @ DAL \$17400000		37 -6	Kansas City Chiefs Tony Sparano	D/ST HC	KAN MIA	\$500000 vs TEN \$650000 vs BAL \$17850000		14 -6
Week 6					Week 8					
Tony Romo QB Jonathan Stewart RB Ryan Grant RB Willis McGahee RB Calvin Johnson WR Reggie Wayne WR Donald Driver Jason Witten TE Matt Stover K New Orleans Saints DS Tom Coughlin HC Brady Quinn QB Aaron Rodgers QB Kerry Collins QB Chris Johnson RB Cedric Benson RB Warrick Dunn RB Josh Morgan WR Kevin Walter WR Keary Colbert WR Antonio Bryant WR	IND GNB DAL BAL T NOR CLE GNB TEN TEN CIN TAM SFO HOU DET	\$1000000 @ ARI \$750000 @ TAM \$750000 @ SEA \$750000 @ IND \$750000 w SIAL \$750000 @ SEA \$500000 @ SEA \$500000 w SOAK \$200000 w SOAK \$200000 w SOAK \$1000000 w SYG \$1000000 w SYG \$1000000 w SYG \$1000000 w SYG \$1550000 w SYG \$750000 w SYG \$75000 w SYG \$75000 w SYG \$750000 w SYG \$75000 w SYG \$75	* * * * * * * * * * * * * * * * * * * *	53 2 15 4 11 22 5 5 4 47 -6 0 38 0 0 0 21 2 9 6	Kerry Collins Jonathan Stewart Chris Johnson Willis McGahee Calvin Johnson Antonio Bryant Reggie Wayne Jason Witten Neil Rackers New Orleans Saints Tom Coughlin Brady Quinn Aaron Rodgers Tony Romo Ryan Grant Cedric Benson Warrick Dunn Josh Morgan Kevin Walter Keary Colbert Donald Driver	QB RB RB WR WR TE K DT HC QB RB RB WR WR WR WR	TEN CAR TEN BAL DET TAM IND DAL ANOR NYG CLE GNB DALB CIN TAM SFO HOUT GNB	\$1000000 vs IND \$750000 vs ARI \$750000 vs IND \$750000 vs IND \$750000 vs OAK \$750000 @ DAL \$750000 @ TEN \$500000 vs TAM \$450000 vs SDG \$200000 @ PIT \$1000000 vs TAM \$750000 vs TAM \$750000 vs TAM \$750000 dye> \$750000 vs SEA \$750000 vs CIN \$750000 vs CIN \$750000 vs WAS \$750000 vs WAS	* * * * * * * * *	17 2 17 16 11 4 2 0 5 23 12 0 0 0 0 0 0 0 0
Tony Scheffler TE Eric Johnson TE Neil Rackers K Kansas City Chiefs D/S Tony Sparano HC	DEN NOR ARI	\$400000 vs JAC \$400000 vs OAK \$450000 vs DAL \$500000 <bye></bye>		0 0 7 0	Tony Scheffler Eric Johnson Matt Stover Kansas City Chiefs	TE TE K D/ST	DEN NOR BAL KAN	\$400000 <bye> \$400000 vs SDG \$500000 vs OAK \$500000 @ NYJ</bye>		0 0 10 67



Week 9							Week 11					
Aaron Rodgers	QB G	SNB	\$1000000	@ TEN	*	30	Tony Romo	QB	DAL	\$1000000 @ WAS	*	15
Willis McGahee		BAL	\$750000		*	0	Willis McGahee	RB	BAL	\$750000 @ NYG	*	2
Ryan Grant		SNB	\$750000		*	12	Ryan Grant	RB	GNB	\$750000 vs CHI	*	34
Chris Johnson		EN	\$750000		*	29	Chris Johnson	RB	TEN	\$750000 @ JAC	*	11
Reggie Wayne		ND	\$750000		*	8	Reggie Wayne	WR	IND	\$750000 vs HOU	*	9
Kevin Walter		HOU	\$750000		*	4	Antonio Bryant	WR	TAM	\$750000 vs MIN	*	5
Calvin Johnson		DET	\$750000		*	15	Calvin Johnson	WR	DET	\$750000 @ CAR	*	12
Tony Scheffler		DEN	\$400000			0	Jason Witten	TE	DAL	\$500000 @ WAS		3 25
Neil Rackers		ARI (AN	\$450000		*	11 57	Neil Rackers	K D/ST	ARI KAN	\$450000 @ SEA	*	25 29
Kansas City Chiefs Tom Coughlin		VAIN VYG	\$500000 \$200000		*	57 12	Kansas City Chiefs Tony Sparano	HC	MIA	\$500000 vs NOR \$650000 vs OAK	*	29 12
Kerry Collins			\$1000000			13	Kerry Collins	QB	TEN	\$1000000 VS OAK \$1000000 @ JAC		30
Tony Romo			\$1000000			0	Aaron Rodgers	QB	GNB	\$1000000 & SAC \$1000000 vs CHI		26
Brady Quinn			\$1000000			0	Brady Quinn	QB	CLE	\$1000000 V3 CHI \$1000000 @ BUF		12
Warrick Dunn		AM	\$750000			Ö	Warrick Dunn	RB	TAM	\$750000 vs MIN		15
Cedric Benson		CIN	\$750000	_		25	Cedric Benson	RB	CIN	\$750000 vs PHI		11
Jonathan Stewart	RB C	CAR	\$750000	<bye></bye>		0	Jonathan Stewart	RB	CAR	\$750000 vs DET		27
Donald Driver	WR G	SNB	\$750000	@ ŤEN		24	Donald Driver	WR	GNB	\$750000 vs CHI		6
Antonio Bryant	WR T	AM	\$750000	@ KAN		22	Keary Colbert	WR	DET	\$750000 @ CAR		0
Keary Colbert		DET	\$750000	@ CHI		0	Kevin Walter	WR	HOU	\$750000 @ IND		7
Josh Morgan		SFO	\$750000			0	Josh Morgan	WR	SFO	\$750000 vs STL		0
Eric Johnson		1OR	\$400000			0	Daniel Graham	TE	DEN	\$400000 @ ATL		6
Jason Witten		DAL	\$500000			0	Tony Scheffler	TE	DEN	\$400000 @ ATL		0
Matt Stover		BAL	\$500000			14	Matt Stover	K	BAL	\$500000 @ NYG		2
New Orleans Saints		IOR	\$500000			0	New Orleans Saints	D/ST	NOR	\$500000 @ KAN		56
Tony Sparano	HC M	ΛIA	\$650000	@ DEN		12	Tom Coughlin	HC	NYG	\$200000 vs BAL		12
		Ф	17850000							\$17850000		
Week 10							Week 12					
Week 10 Aaron Rodgers	QB G	SNB	\$1000000	@ MIN	*	11	Week 12 Tony Romo	QB	DAL	\$1000000 vs SFO	*	50
		SNB EN	\$1000000 \$750000		*	11 3		QB RB	DAL TEN	\$1000000 vs SFO \$750000 vs NYJ	*	50 4
Aaron Rodgers	RB T			@ CHI			Tony Romo				* *	
Aaron Rodgers Chris Johnson	RB T RB G RB B	EN SNB SAL	\$750000 \$750000 \$750000	@ CHI @ MIN @ HOU		3 20 41	Tony Romo Chris Johnson	RB RB RB	TEN GNB TAM	\$750000 vs NYJ \$750000 @ NOR \$750000 @ DET	* * *	4 10 20
Aaron Rodgers Chris Johnson Ryan Grant Willis McGahee Josh Morgan	RB T RB G RB B WR S	EN SNB SAL SFO	\$750000 \$750000 \$750000 \$750000	@ CHI @ MIN @ HOU @ ARI		3 20 41 11	Tony Romo Chris Johnson Ryan Grant Warrick Dunn Calvin Johnson	RB RB RB WR	TEN GNB TAM DET	\$750000 vs NYJ \$750000 @ NOR \$750000 @ DET \$750000 vs TAM	* * * * *	4 10 20 12
Aaron Rodgers Chris Johnson Ryan Grant Willis McGahee Josh Morgan Calvin Johnson	RB T RB G RB B WR S WR D	EN SNB SAL SFO DET	\$750000 \$750000 \$750000 \$750000 \$750000	@ CHI @ MIN @ HOU @ ARI vs JAC		3 20 41 11 9	Tony Romo Chris Johnson Ryan Grant Warrick Dunn Calvin Johnson Antonio Bryant	RB RB RB WR	TEN GNB TAM DET TAM	\$750000 vs NYJ \$750000 @ NOR \$750000 @ DET \$750000 vs TAM \$750000 @ DET	* * * * * *	4 10 20 12 4
Aaron Rodgers Chris Johnson Ryan Grant Willis McGahee Josh Morgan Calvin Johnson Reggie Wayne	RB T RB G RB B WR S WR D WR IN	EN SNB SAL SFO DET ND	\$750000 \$750000 \$750000 \$750000 \$750000 \$750000	@ CHI @ MIN @ HOU @ ARI vs JAC @ PIT		3 20 41 11 9 22	Tony Romo Chris Johnson Ryan Grant Warrick Dunn Calvin Johnson Antonio Bryant Reggie Wayne	RB RB RB WR WR	TEN GNB TAM DET TAM IND	\$750000 vs NYJ \$750000 @ NOR \$750000 @ DET \$750000 vs TAM \$750000 @ DET \$750000 @ SDG	* * * * * *	4 10 20 12 4 3
Aaron Rodgers Chris Johnson Ryan Grant Willis McGahee Josh Morgan Calvin Johnson Reggie Wayne Daniel Graham	RB T RB G RB B WR S WR D WR IN TE D	EN GNB BAL GFO DET ND DEN	\$750000 \$750000 \$750000 \$750000 \$750000 \$750000 \$400000	@ CHI @ MIN @ HOU @ ARI vs JAC @ PIT @ CLE	* * * * * * *	3 20 41 11 9 22 11	Tony Romo Chris Johnson Ryan Grant Warrick Dunn Calvin Johnson Antonio Bryant Reggie Wayne Jason Witten	RB RB RB WR WR TE	TEN GNB TAM DET TAM IND DAL	\$750000 vs NYJ \$750000 @ NOR \$750000 @ DET \$750000 vs TAM \$750000 @ DET \$750000 @ SDG \$500000 vs SFO	* * * * * * * * * * * * * * * * * * * *	4 10 20 12 4 3 1
Aaron Rodgers Chris Johnson Ryan Grant Willis McGahee Josh Morgan Calvin Johnson Reggie Wayne Daniel Graham Neil Rackers	RB T RB G RB B WR S WR D WR IN TE D K A	EN GNB BAL SFO DET ND DEN ARI	\$750000 \$750000 \$750000 \$750000 \$750000 \$750000 \$400000 \$450000	@ CHI @ MIN @ HOU @ ARI vs JAC @ PIT @ CLE vs SFO		3 20 41 11 9 22 11	Tony Romo Chris Johnson Ryan Grant Warrick Dunn Calvin Johnson Antonio Bryant Reggie Wayne Jason Witten Neil Rackers	RB RB RB WR WR TE K	TEN GNB TAM DET TAM IND DAL ARI	\$750000 vs NYJ \$750000 @ NOR \$750000 @ DET \$750000 vs TAM \$750000 @ DET \$750000 @ SDG \$500000 vs SFO \$450000 vs NYG	* * * * * * * * * * * * * * * * * * * *	4 10 20 12 4 3 1
Aaron Rodgers Chris Johnson Ryan Grant Willis McGahee Josh Morgan Calvin Johnson Reggie Wayne Daniel Graham Neil Rackers Kansas City Chiefs	RB T RB G RB B WR S WR D WR IN TE D K A D/ST K	EN GNB BAL GFO DET ND DEN ARI (AN	\$750000 \$750000 \$750000 \$750000 \$750000 \$750000 \$400000 \$450000	@ CHI @ MIN @ HOU @ ARI vs JAC @ PIT @ CLE vs SFO @ SDG	* * * * * * *	3 20 41 11 9 22 11 11	Tony Romo Chris Johnson Ryan Grant Warrick Dunn Calvin Johnson Antonio Bryant Reggie Wayne Jason Witten Neil Rackers Kansas City Chiefs	RB RB WR WR TE K	TEN GNB TAM DET TAM IND DAL ARI KAN	\$750000 vs NYJ \$750000 @ NOR \$750000 @ DET \$750000 ws TAM \$750000 @ DET \$750000 @ SDG \$500000 vs SFO \$450000 vs BUF	* * * * * * * * * * * * * * * * * * * *	4 10 20 12 4 3 1 11 20
Aaron Rodgers Chris Johnson Ryan Grant Willis McCahee Josh Morgan Calvin Johnson Reggie Wayne Daniel Graham Neil Rackers Kansas City Chiefs Tom Coughlin	RB T RB G RB B WR S WR D WR IN TE D K A D/ST K HC N	EN ENB BAL SFO DET ND DEN ARI (AN IYG	\$750000 \$750000 \$750000 \$750000 \$750000 \$750000 \$400000 \$450000 \$500000 \$200000	@ CHI @ MIN @ HOU @ ARI vs JAC @ PIT @ CLE vs SFO @ SDG @ PHI	* * * * * * *	3 20 41 11 9 22 11 11 45	Tony Romo Chris Johnson Ryan Grant Warrick Dunn Calvin Johnson Antonio Bryant Reggie Wayne Jason Witten Neil Rackers Kansas City Chiefs Tom Coughlin	RB RB WR WR TE K D/ST HC	TEN GNB TAM DET TAM IND DAL ARI KAN NYG	\$750000 vs NYJ \$750000 @ NOR \$750000 @ DET \$750000 vs TAM \$750000 @ DET \$750000 @ SDG \$500000 vs SFO \$450000 vs NYG \$500000 vs BUF \$200000 @ ARI	* * * * * * * * * *	4 10 20 12 4 3 1 11 20
Aaron Rodgers Chris Johnson Ryan Grant Willis McGahee Josh Morgan Calvin Johnson Reggie Wayne Daniel Graham Neil Rackers Kansas City Chiefs Tom Coughlin Brady Quinn	RB T RB G RB B WR S WR D WR IN TE D K HC N QB C	EN GNB BAL GFO DET ND DEN ARI (AN NYG	\$750000 \$750000 \$750000 \$750000 \$750000 \$750000 \$400000 \$450000 \$500000 \$200000 \$1000000	@ CHI @ MIN @ HOU @ ARI vs JAC @ PIT @ CLE vs SFO @ SDG @ PHI vs DEN	* * * * * * *	3 20 41 11 9 22 11 11 45 12 29	Tony Romo Chris Johnson Ryan Grant Warrick Dunn Calvin Johnson Antonio Bryant Reggie Wayne Jason Witten Neil Rackers Kansas City Chiefs Tom Coughlin Brady Quinn	RB RB RB WR WR TE K D/ST HC QB	TEN GNB TAM DET TAM IND DAL ARI KAN NYG CLE	\$750000 vs NYJ \$750000 @ NOR \$750000 @ DET \$750000 ws TAM \$750000 @ SDG \$500000 vs SFO \$450000 vs NYG \$500000 vs BUF \$200000 @ ARI \$1000000 vs HOU	* * * * * * * * * * * * * * * * * * * *	4 10 20 12 4 3 1 11 20 12 0
Aaron Rodgers Chris Johnson Ryan Grant Willis McGahee Josh Morgan Calvin Johnson Reggie Wayne Daniel Graham Neil Rackers Kansas City Chiefs Tom Coughlin Brady Quinn Tony Romo	RB T RB G RB B WR S WR D WR IN TE D K A D/ST K HC N QB C QB D	EN GNB BAL SFO DET ND DEN ARI (AN IYG CLE DAL	\$750000 \$750000 \$750000 \$750000 \$750000 \$750000 \$400000 \$4500000 \$2000000 \$1000000 \$1000000	@ CHI @ MIN @ HOU @ ARI vs JAC @ PIT @ CLE vs SFO @ SDG @ PHI vs DEN <br< td=""><td>* * * * * * *</td><td>3 20 41 11 9 22 11 11 45 12 29 0</td><td>Tony Romo Chris Johnson Ryan Grant Warrick Dunn Calvin Johnson Antonio Bryant Reggie Wayne Jason Witten Neil Rackers Kansas City Chiefs Tom Coughlin Brady Quinn Aaron Rodgers</td><td>RB RB RB WR WR TE K D/ST HC QB</td><td>TEN GNB TAM DET TAM IND DAL ARI KAN NYG CLE GNB</td><td>\$750000 vs NYJ \$750000 @ NOR \$750000 @ DET \$750000 ws TAM \$750000 @ SDG \$500000 vs SFO \$450000 vs NYG \$500000 vs BUF \$200000 @ ARI \$1000000 @ NOR</td><td>* * * * * * * * * * * * * * * * * * * *</td><td>4 10 20 12 4 3 1 11 20 12 0 31</td></br<>	* * * * * * *	3 20 41 11 9 22 11 11 45 12 29 0	Tony Romo Chris Johnson Ryan Grant Warrick Dunn Calvin Johnson Antonio Bryant Reggie Wayne Jason Witten Neil Rackers Kansas City Chiefs Tom Coughlin Brady Quinn Aaron Rodgers	RB RB RB WR WR TE K D/ST HC QB	TEN GNB TAM DET TAM IND DAL ARI KAN NYG CLE GNB	\$750000 vs NYJ \$750000 @ NOR \$750000 @ DET \$750000 ws TAM \$750000 @ SDG \$500000 vs SFO \$450000 vs NYG \$500000 vs BUF \$200000 @ ARI \$1000000 @ NOR	* * * * * * * * * * * * * * * * * * * *	4 10 20 12 4 3 1 11 20 12 0 31
Aaron Rodgers Chris Johnson Ryan Grant Willis McGahee Josh Morgan Calvin Johnson Reggie Wayne Daniel Graham Neil Rackers Kansas City Chiefs Tom Coughlin Brady Quinn Tony Romo Kerry Collins	RB T RB G RB B WR S WR IN TE D K A D/ST K HC N QB C QB T	EN GNB BAL SFO DET ND DEN ARI (AN HYG CLE DAL	\$750000 \$750000 \$750000 \$750000 \$750000 \$750000 \$400000 \$4500000 \$5000000 \$1000000 \$1000000 \$1000000	@ CHI @ MIN @ HOU @ ARI vs JAC @ PIT @ CLE vs SFO @ SFO @ PHI vs DEN <br< td=""><td>* * * * * * *</td><td>3 20 41 11 9 22 11 11 45 12 29 0 34</td><td>Tony Romo Chris Johnson Ryan Grant Warrick Dunn Calvin Johnson Antonio Bryant Reggie Wayne Jason Witten Neil Rackers Kansas City Chiefs Tom Coughlin Brady Quinn Aaron Rodgers Kerry Collins</td><td>RB RB RB WR WR TE K D/ST HC QB</td><td>TEN GNB TAM DET TAM IND DAL ARI KAN NYG CLE GNB TEN</td><td>\$750000 vs NYJ \$750000 @ NOR \$750000 @ DET \$750000 @ DET \$750000 @ DET \$750000 @ SDG \$500000 vs SFO \$450000 vs NYG \$500000 vs BUF \$200000 @ ARI \$1000000 vs HOU \$1000000 ws NYJ</td><td>* * * * * * * * * *</td><td>4 10 20 12 4 3 1 11 20 12 0 31 22</td></br<>	* * * * * * *	3 20 41 11 9 22 11 11 45 12 29 0 34	Tony Romo Chris Johnson Ryan Grant Warrick Dunn Calvin Johnson Antonio Bryant Reggie Wayne Jason Witten Neil Rackers Kansas City Chiefs Tom Coughlin Brady Quinn Aaron Rodgers Kerry Collins	RB RB RB WR WR TE K D/ST HC QB	TEN GNB TAM DET TAM IND DAL ARI KAN NYG CLE GNB TEN	\$750000 vs NYJ \$750000 @ NOR \$750000 @ DET \$750000 @ DET \$750000 @ DET \$750000 @ SDG \$500000 vs SFO \$450000 vs NYG \$500000 vs BUF \$200000 @ ARI \$1000000 vs HOU \$1000000 ws NYJ	* * * * * * * * * *	4 10 20 12 4 3 1 11 20 12 0 31 22
Aaron Rodgers Chris Johnson Ryan Grant Willis McGahee Josh Morgan Calvin Johnson Reggie Wayne Daniel Graham Neil Rackers Kansas City Chiefs Tom Coughlin Brady Quinn Tony Romo	RB T RB G RB B WR S WR IN TE D K A D/ST K HC N QB C QB T RB C	EN GNB BAL SFO DET ND DEN ARI (AN IYG CLE DAL	\$750000 \$750000 \$750000 \$750000 \$750000 \$750000 \$450000 \$450000 \$200000 \$1000000 \$1000000 \$750000	@ CHI @ MIN @ HOU @ ARI vs JAC @ PIT @ CLE vs SFO @ SFO @ PHI vs DEN 	* * * * * * *	3 20 41 11 9 22 11 11 45 12 29 0	Tony Romo Chris Johnson Ryan Grant Warrick Dunn Calvin Johnson Antonio Bryant Reggie Wayne Jason Witten Neil Rackers Kansas City Chiefs Tom Coughlin Brady Quinn Aaron Rodgers	RB RB RB WR WR TE K D/ST HC QB QB	TEN GNB TAM DET TAM IND DAL ARI KAN NYG CLE GNB	\$750000 vs NYJ \$750000 @ NOR \$750000 @ DET \$750000 ws TAM \$750000 @ SDG \$500000 vs SFO \$450000 vs NYG \$500000 vs BUF \$200000 @ ARI \$1000000 @ NOR	* * * * * * * * *	4 10 20 12 4 3 1 11 20 12 0 31
Aaron Rodgers Chris Johnson Ryan Grant Willis McGahee Josh Morgan Calvin Johnson Reggie Wayne Daniel Graham Neil Rackers Kansas City Chiefs Tom Coughlin Brady Quinn Tony Romo Kerry Collins Jonathan Stewart	RB T RB G RB B WR S WR S WR IN TE D K HC N QB C QB D QB T RB C RB C	EN GNB BAL BFO DET ND DEN ARI (AN NYG CLE DAL EN CAR	\$750000 \$750000 \$750000 \$750000 \$750000 \$750000 \$450000 \$450000 \$200000 \$1000000 \$1000000 \$750000	@ CHI @ MIN @ HOU @ ARI vs JAC @ PIT @ CLE vs SFO @ SDG @ PHI vs DEN 	* * * * * * *	3 20 41 11 9 22 11 11 45 12 29 0 34 3	Tony Romo Chris Johnson Ryan Grant Warrick Dunn Calvin Johnson Antonio Bryant Reggie Wayne Jason Witten Neil Rackers Kansas City Chiefs Tom Coughlin Brady Quinn Aaron Rodgers Kerry Collins Jonathan Stewart	RB RB RB WR WR TE K D/ST HC QB QB RB	TEN GNB TAM DET TAM IND DAL ARI KAN NYG CLE GNB TEN CAR	\$750000 vs NYJ \$750000 @ NOR \$750000 @ DET \$750000 ws TAM \$750000 @ DET \$750000 ws SFO \$450000 vs NYG \$500000 vs NYG \$200000 @ ARI \$1000000 ws HOU \$1000000 vs NYJ \$750000 @ NOR	* * * * * * * * *	4 10 20 12 4 3 1 11 20 12 0 31 22 2
Aaron Rodgers Chris Johnson Ryan Grant Willis McGahee Josh Morgan Calvin Johnson Reggie Wayne Daniel Graham Neil Rackers Kansas City Chiefs Tom Coughlin Brady Quinn Tony Romo Kerry Collins Jonathan Stewart Cedric Benson	RB T RB G RB B WR S WR S WR IN TE D K A D/ST K QB C QB D QB T RB C RB T	EN GNB BAL BFO DET ND DEN ARI (AN NYG CLE DAL CAR CIN	\$750000 \$750000 \$750000 \$750000 \$750000 \$750000 \$400000 \$450000 \$200000 \$1000000 \$1000000 \$1000000 \$750000	@ CHI @ MIN @ HOU @ ARI WS JAC @ PIT @ CLE WS SFO @ SDG @ PHI VS DEN 	* * * * * * *	3 	Tony Romo Chris Johnson Ryan Grant Warrick Dunn Calvin Johnson Antonio Bryant Reggie Wayne Jason Witten Neil Rackers Kansas City Chiefs Tom Coughlin Brady Quinn Aaron Rodgers Kerry Collins Jonathan Stewart Cedric Benson	RB 	TEN GNB TAM DET TAM IND DAL ARI KAN NYG CLE GNB TEN CAR CIN	\$750000 vs NYJ \$750000 @ NOR \$750000 @ DET \$750000 ws TAM \$750000 @ SDG \$500000 vs SFO \$450000 vs NYG \$500000 vs BUF \$200000 @ ARI \$1000000 ws HOU \$1000000 @ NOR \$750000 @ ATL \$750000 @ PIT	* * * * * * * *	4 10 20 12 4 3 1 11 20 12 0 31 22 2
Aaron Rodgers Chris Johnson Ryan Grant Willis McGahee Josh Morgan Calvin Johnson Reggie Wayne Daniel Graham Neil Rackers Kansas City Chiefs Tom Coughlin Brady Quinn Tony Romo Kerry Collins Jonathan Stewart Cedric Benson Warrick Dunn Kevin Walter Keary Colbert	RB T RB G RB B WR D WR TE D L C C C C C C C C C C C C C C C C C C	EN ENB BAL BED DEN BAR BAL BED DEN BAR BAL	\$750000 \$750000 \$750000 \$750000 \$750000 \$750000 \$450000 \$500000 \$1000000 \$1000000 \$750000 \$750000 \$750000 \$750000	@ CHI @ MIN @ HOU WS JAC @ PIT WS SFO @ SDG @ PHI VS DEN WS DEN DEN WS OPHI WS OPHI WS JAC	* * * * * * *	3 20 41 11 9 22 11 11 45 12 29 0 34 3 0 0	Tony Romo Chris Johnson Ryan Grant Warrick Dunn Calvin Johnson Antonio Bryant Reggie Wayne Jason Witten Neil Rackers Kansas City Chiefs Tom Coughlin Brady Quinn Aaron Rodgers Kerry Collins Jonathan Stewart Cedric Benson Willis McGahee Josh Morgan Kevin Walter	RB RB RB WR WR TE K D/ST HC QB QB RB RB RB RB WR WR	TEN GNB TAM DET TAM IND DAL ARI KAN NYG CLE GNB TEN CAR CIN BAL SFO HOU	\$750000 vs NYJ \$750000 @ NOR \$750000 @ DET \$750000 ws TAM \$750000 @ DET \$750000 ws SFO \$450000 vs SFO \$450000 vs SFO \$450000 vs HOU \$1000000 ws HOU \$1000000 ws NYJ \$750000 @ ATL \$750000 @ PIT \$750000 @ PIT \$750000 @ DAL \$750000 @ CLE	* * * * * * * * * *	4 10 20 12 4 3 1 11 20 12 0 31 22 2 6 1 0
Aaron Rodgers Chris Johnson Ryan Grant Willis McGahee Josh Morgan Calvin Johnson Reggie Wayne Daniel Graham Neil Rackers Kansas City Chiefs Tom Coughlin Brady Quinn Tony Romo Kerry Collins Jonathan Stewart Cedric Benson Warrick Dunn Kevin Walter Keary Colbert Antonio Bryant	RB T RB G RB B WR S WR S WR IN TE D K HC N QB C QB D QB T RB C RB C RB C RB T WR H WR T RB C RB T	EN ENB BAL BFO DET DEN DEN DEN DEN DEN DEN DEN DEN	\$750000 \$750000 \$750000 \$750000 \$750000 \$750000 \$450000 \$200000 \$1000000 \$1000000 \$750000 \$750000 \$750000 \$750000 \$750000	@ CHI @ MIN @ HOU W S JAC @ PIT @ CLE W S SFO @ PHI VS DEN <	* * * * * * *	3 20 41 11 9 22 11 11 45 12 29 0 34 3 0 0	Tony Romo Chris Johnson Ryan Grant Warrick Dunn Calvin Johnson Antonio Bryant Reggie Wayne Jason Witten Neil Rackers Kansas City Chiefs Tom Coughlin Brady Quinn Aaron Rodgers Kerry Collins Jonathan Stewart Cedric Benson Willis McGahee Josh Morgan Kevin Walter Keary Colbert	RB RB RB WR WR TE K D/ST HC QB QB RB RB RB RB RB WR WR	TEN GNB TAM DET TAM IND DAL ARI KAN NYG CLE GNB TEN CAR CIN BAL SFO HOU DET	\$750000 vs NYJ \$750000 @ NOR \$750000 @ DET \$750000 vs TAM \$750000 @ DET \$750000 ws SFO \$500000 vs SFO \$450000 vs NYG \$500000 vs HOU \$1000000 ws HOU \$1000000 ws NYJ \$750000 @ ATL \$750000 @ PIT \$750000 ws PHI \$750000 @ DAL \$750000 @ CLE \$750000 vs TAM	* * * * * * * * *	4 10 20 12 4 3 1 11 20 12 0 31 22 2 6 1 0
Aaron Rodgers Chris Johnson Ryan Grant Willis McGahee Josh Morgan Calvin Johnson Reggie Wayne Daniel Graham Neil Rackers Kansas City Chiefs Tom Coughlin Brady Quinn Tony Romo Kerry Collins Jonathan Stewart Cedric Benson Warrick Dunn Kevin Walter Keary Colbert Antonio Bryant Donald Driver	RB T RB G RB B WR S D WR IN TE K D/ST K C QB D D QB T C RB RB RB WR WR WR WR WR WR G	EN BAL BED	\$750000 \$750000 \$750000 \$750000 \$750000 \$750000 \$400000 \$400000 \$1000000 \$1000000 \$1000000 \$750000 \$750000 \$750000 \$750000 \$750000 \$750000 \$750000	@ CHI @ MIN @ HOU @ ARI @ ARI @ FIT @ CLE vs SFOG @ PHI vs DEN 	* * * * * * *	3 	Tony Romo Chris Johnson Ryan Grant Warrick Dunn Calvin Johnson Antonio Bryant Reggie Wayne Jason Witten Neil Rackers Kansas City Chiefs Tom Coughlin Brady Quinn Aaron Rodgers Kerry Collins Jonathan Stewart Cedric Benson Willis McGahee Josh Morgan Kevin Walter Keary Collbert Donald Driver	RB 	TEN GNB TAM DET TAM IND DAL ARN NYG CLE GNB TEAR CIN BAL SFO HOLT GNB	\$750000 VS NYJ 	* * * * * * * * * *	4
Aaron Rodgers Chris Johnson Ryan Grant Willis McGahee Josh Morgan Calvin Johnson Reggie Wayne Daniel Graham Neil Rackers Kansas City Chiefs Tom Coughlin Brady Quinn Tony Romo Kerry Collins Jonathan Stewart Cedric Benson Warrick Dunn Kevin Walter Keary Colbert Antonio Bryant Donald Driver Tony Scheffler	RB T RB G RB B WR S WR S WR IN TE A D/ST K QB C QB T RB C QB T RB C RB C RB T RB C	EN BAL BETT DEN BAL BETT DEN B	\$750000 \$750000 \$750000 \$750000 \$750000 \$750000 \$400000 \$450000 \$1000000 \$1000000 \$750000 \$750000 \$750000 \$750000 \$750000 \$750000 \$750000 \$750000 \$750000 \$750000 \$750000 \$750000 \$750000 \$750000 \$750000	@ CHI @ MIN @ HOU @ ARIC @ PIT @ CLE vs SFOG @ PHI vs DEN 	* * * * * * *	3 	Tony Romo Chris Johnson Ryan Grant Warrick Dunn Calvin Johnson Antonio Bryant Reggie Wayne Jason Witten Neil Rackers Kansas City Chiefs Tom Coughlin Brady Quinn Aaron Rodgers Kerry Collins Jonathan Stewart Cedric Benson Willis McGahee Josh Morgan Kevin Walter Keary Colbert Donald Driver Tony Scheffler	RB 	TEN GNB TAM DET MAN DEL MAN DAL ARIN NYG CLE GNB TEN CAN BAFO HOUT DENB DEN	\$750000 vs NYJ 	* * * * * * * * * * * * * * * * * * * *	4 10 20 12 4 3 1 11 20 12 0 31 22 2 6 1 1 0
Aaron Rodgers Chris Johnson Ryan Grant Willis McGahee Josh Morgan Calvin Johnson Reggie Wayne Daniel Graham Neil Rackers Kansas City Chiefs Tom Coughlin Brady Quinn Tony Romo Kerry Collins Jonathan Stewart Cedric Benson Warrick Dunn Kevin Walter Keary Colbert Antonio Bryant Donald Driver Tony Scheffler Jason Witten	RB T RB G RB B WR WR WR TE K C C QB D T C C C C C C C C C C C C C C C C C C	EN BAL BET DAN BET AND	\$750000 \$750000 \$750000 \$750000 \$750000 \$750000 \$450000 \$200000 \$1000000 \$1000000 \$750000 \$750000 \$750000 \$750000 \$750000 \$750000 \$750000 \$750000 \$750000 \$750000 \$750000 \$750000 \$750000 \$750000 \$750000 \$750000 \$750000 \$750000	@ CHI @ MIN W HON	* * * * * * *	3 20 41 11 9 22 11 11 45 12 29 0 34 3 0 0 14 1 0 4 9	Tony Romo Chris Johnson Ryan Grant Warrick Dunn Calvin Johnson Antonio Bryant Reggie Wayne Jason Witten Neil Rackers Kansas City Chiefs Tom Coughlin Brady Quinn Aaron Rodgers Kerry Collins Jonathan Stewart Cedric Benson Willis McGahee Josh Morgan Kevin Walter Keary Colbert Donald Driver Tony Scheffler Daniel Graham	RB RB RB WR WR TE K D/ST HC QB QB RB RB WR WR WR WR TE TE	TEN GNB TAM IND DALI KAN NYG CLB TEAR CINL BAFOU DET BUT GNEN DEN DEN	\$750000 VS NYJ \$750000 @ NOR \$750000 @ DET \$750000 W DET \$750000 W DET \$750000 W SDG \$500000 VS SFO \$450000 VS BUF \$200000 W ARI \$1000000 W NOR \$1000000 VS HOU \$1750000 W ATL \$750000 W PIT \$750000 W PIT \$750000 W DAL \$750000 W CLE \$750000 W NOR \$750000 W SOAK \$400000 VS OAK	* * * * * * * * * *	4 10 20 12 4 3 1 11 20 12 0 31 22 2 6 1 1 0 15 0
Aaron Rodgers Chris Johnson Ryan Grant Willis McGahee Josh Morgan Calvin Johnson Reggie Wayne Daniel Graham Neil Rackers Kansas City Chiefs Tom Coughlin Brady Quinn Tony Romo Kerry Collins Jonathan Stewart Cedric Benson Warrick Dunn Kevin Walter Keary Colbert Antonio Bryant Donald Driver Tony Scheffler Jason Witten Matt Stover	RB T RB G RB B WR WR WR TE K DST K DD D C RB C C RB WR WR TE D D C RB WR TE D D C RB WR WR TE D D D C RB RB WR WR TE D D D C RB RB WR WR TE D D D C RB RB WR WR WR TE D D D D D D D D D D D D D D D D D D	EN GNB SALO DEN KANDEN KAND KAND KAND KAND KAND KAND KAND KAN	\$750000 \$750000 \$750000 \$750000 \$750000 \$750000 \$450000 \$200000 \$1000000 \$1000000 \$750000	@ CHI @ MIN @ HOU vs JAC @ PIT @ CSFO @ SDG @ PHI vs DEN >bye> <bye> vs BAC <bye> vs BAC <bye> ws BAC <bye> WS BAC <bye> @ HOU</bye></bye></bye></bye></bye>	* * * * * * *	3 20 41 11 9 22 11 11 45 12 29 0 34 3 0 0 0 14 1 0 4 9	Tony Romo Chris Johnson Ryan Grant Warrick Dunn Calvin Johnson Antonio Bryant Reggie Wayne Jason Witten Neil Rackers Kansas City Chiefs Tom Coughlin Brady Quinn Aaron Rodgers Kerry Collins Jonathan Stewart Cedric Benson Willis McGahee Josh Morgan Kevin Walter Keary Colbert Donald Driver Tony Scheffler Daniel Graham Matt Stover	RB RB WR WR TE K /ST HC QB QB RB RB WR WR TE K	TEN GNB TAM DET TAM IND DAL ARIN NYG CLE GNEN CIN BAL GNEN BAL DEN BAL	\$750000 VS NYJ \$750000 @ NOR \$750000 @ DET \$750000 W DET \$750000 W SDG \$500000 VS SFO \$450000 VS NYG \$500000 VS NYG \$500000 W SHOU \$1000000 @ NOR \$1000000 W NOU \$1750000 W SHOU \$750000 W PHI \$750000 W DAL \$750000 W DAL \$750000 W S AM \$750000 W S AM \$750000 W S AM \$750000 W SOAK \$400000 VS OAK \$400000 VS OAK \$400000 VS OAK	* * * * * * * * * * * * * * * * * * * *	4 10 20 12 4 3 1 11 20 12 0 31 22 2 6 1 0 4 1 5 0 4 1 2 1 2 1 2 1 2 1 2 1 1 1 1 1 1 1 1 1
Aaron Rodgers Chris Johnson Ryan Grant Willis McGahee Josh Morgan Calvin Johnson Reggie Wayne Daniel Graham Neil Rackers Kansas City Chiefs Tom Coughlin Brady Quinn Tony Romo Kerry Collins Jonathan Stewart Cedric Benson Warrick Dunn Kevin Walter Keary Colbert Antonio Bryant Donald Driver Tony Scheffler Jason Witten Matt Stover New Orleans Saints	RB T RB G RB B WR WR DD A A K D/ST K D/ST K D D B RB RB WR WR TE D B RB WR WR TE TE D B D/ST N	EN BALL STANDERN	\$750000 \$750000 \$750000 \$750000 \$750000 \$750000 \$450000 \$200000 \$1000000 \$1000000 \$750000 \$750000 \$750000 \$750000 \$750000 \$750000 \$750000 \$750000 \$750000 \$750000 \$750000 \$750000 \$750000 \$750000 \$750000 \$750000 \$750000 \$750000	@ CHI @ MIN @ HOU vs JAC @ ARC @ FIT @ SSFO @ PHI vs DEN <br< td=""><td>* * * * * * *</td><td>3 20 41 11 9 22 11 11 45 12 29 0 34 3 0 0 14 1 0 4 9</td><td>Tony Romo Chris Johnson Ryan Grant Warrick Dunn Calvin Johnson Antonio Bryant Reggie Wayne Jason Witten Neil Rackers Kansas City Chiefs Tom Coughlin Brady Quinn Aaron Rodgers Kerry Collins Jonathan Stewart Cedric Benson Willis McGahee Josh Morgan Kevin Walter Keary Colbert Donald Driver Tony Scheffler Daniel Graham Matt Stover New Orleans Saints</td><td>RB RB RB WR WR TE K D'ST HC QB QB RB RB WR WR WR TE TE K D/ST</td><td>TEN GNB TAM DEAM DAL ARIN NYG CLE GNB TEAR CIN BAL SFOU DET GNB DEN DEN DEN DAL NOR</td><td>\$750000 vs NYJ \$750000 @ NOR \$750000 @ DET \$750000 ws TAM \$750000 @ SDG \$500000 vs SFO \$450000 vs NYG \$500000 vs BUF \$200000 @ ARI \$1000000 @ NOR \$1000000 @ NOYJ \$750000 @ ATL \$750000 @ PIT \$750000 WS PHI \$750000 WS PHI \$750000 WS TAM \$750000 WS TAM \$750000 WS OAK \$400000 vs OAK \$400000 vs OAK \$500000 vs CNB</td><td>* * * * * * * * * *</td><td>4 10 20 12 4 3 1 11 20 12 0 31 22 2 6 1 0 15 0 4 1 0</td></br<>	* * * * * * *	3 20 41 11 9 22 11 11 45 12 29 0 34 3 0 0 14 1 0 4 9	Tony Romo Chris Johnson Ryan Grant Warrick Dunn Calvin Johnson Antonio Bryant Reggie Wayne Jason Witten Neil Rackers Kansas City Chiefs Tom Coughlin Brady Quinn Aaron Rodgers Kerry Collins Jonathan Stewart Cedric Benson Willis McGahee Josh Morgan Kevin Walter Keary Colbert Donald Driver Tony Scheffler Daniel Graham Matt Stover New Orleans Saints	RB RB RB WR WR TE K D'ST HC QB QB RB RB WR WR WR TE TE K D/ST	TEN GNB TAM DEAM DAL ARIN NYG CLE GNB TEAR CIN BAL SFOU DET GNB DEN DEN DEN DAL NOR	\$750000 vs NYJ \$750000 @ NOR \$750000 @ DET \$750000 ws TAM \$750000 @ SDG \$500000 vs SFO \$450000 vs NYG \$500000 vs BUF \$200000 @ ARI \$1000000 @ NOR \$1000000 @ NOYJ \$750000 @ ATL \$750000 @ PIT \$750000 WS PHI \$750000 WS PHI \$750000 WS TAM \$750000 WS TAM \$750000 WS OAK \$400000 vs OAK \$400000 vs OAK \$500000 vs CNB	* * * * * * * * * *	4 10 20 12 4 3 1 11 20 12 0 31 22 2 6 1 0 15 0 4 1 0
Aaron Rodgers Chris Johnson Ryan Grant Willis McGahee Josh Morgan Calvin Johnson Reggie Wayne Daniel Graham Neil Rackers Kansas City Chiefs Tom Coughlin Brady Quinn Tony Romo Kerry Collins Jonathan Stewart Cedric Benson Warrick Dunn Kevin Walter Keary Colbert Antonio Bryant Donald Driver Tony Scheffler Jason Witten Matt Stover	RB T RB G RB B WR WR DD A A K D/ST K D/ST K D D B RB RB WR WR TE D B RB WR WR TE TE D B D/ST N	EN BASHO BEN BASHO BASHO BEN BASHO BASHO BEN BASH BASHO BEN BASHO BEN BASHO	\$750000 \$750000 \$750000 \$750000 \$750000 \$750000 \$450000 \$200000 \$1000000 \$1000000 \$750000	@ CHI @ MIN @ HOU vs JAC @ ARC @ FIT @ SSFO @ PHI vs DEN 	* * * * * * *	3 	Tony Romo Chris Johnson Ryan Grant Warrick Dunn Calvin Johnson Antonio Bryant Reggie Wayne Jason Witten Neil Rackers Kansas City Chiefs Tom Coughlin Brady Quinn Aaron Rodgers Kerry Collins Jonathan Stewart Cedric Benson Willis McGahee Josh Morgan Kevin Walter Keary Colbert Donald Driver Tony Scheffler Daniel Graham Matt Stover	RB 	TEN GNB TAM DEAM DEAM DAL ARAN NYG CLE GNB TEN CCIN BAFOU DEN BAN BAN MIA	\$750000 VS NYJ \$750000 @ NOR \$750000 @ DET \$750000 W DET \$750000 W SDG \$500000 VS SFO \$450000 VS NYG \$500000 VS NYG \$500000 W SHOU \$1000000 @ NOR \$1000000 W NOU \$1750000 W SHOU \$750000 W PHI \$750000 W DAL \$750000 W DAL \$750000 W S AM \$750000 W S AM \$750000 W S AM \$750000 W SOAK \$400000 VS OAK \$400000 VS OAK \$400000 VS OAK	* * * * * * * * * * * * * * * * * * * *	4 10 20 12 4 3 1 11 20 12 0 31 22 2 6 1 0 4 1 5 0 4 1 2 1 2 1 2 1 2 1 2 1 1 1 1 1 1 1 1 1



Willis McGahee

Warrick Dunn

Josh Morgan

Keary Colbert

Antonio Bryant

Donald Driver

Tony Scheffler

Daniel Graham

Tony Sparano

New Orleans Saints

Matt Stover

RB

RΒ

WR

WR

WR

WR

ΤE

ΤE

D/ST

HC

BAL

TAM

SFO

DET

TAM

GNB

DEN

DEN

BAL

NOR

MIA

\$750000 vs WAS

\$750000 @ CAR

\$750000 vs NYJ

\$750000 vs MIN

\$750000 @ CAR

\$750000 vs HOU

\$400000 vs KAN

\$400000 vs KAN

\$500000 vs WAS

\$500000 vs ATL

\$650000 @ BUF

7850000

Killaz Football League

NP Patz Playoff Week 1 Week 13 Tony Romo QB DAL \$1000000 vs SEA 48 Tony Romo QB DAL \$1000000 vs NYG 30 Warrick Dunn RΒ TAM \$750000 vs NOR 11 Ryan Grant RB **GNB** \$750000 @ JAC 12 8 Ryan Grant RΒ **GNB** \$750000 vs CAR Chris Johnson RΒ TEN \$750000 @ HOU Chris Johnson RB TEN \$750000 @ DET 38 Jonathan Stewart RB CAR \$750000 vs DEN 18 WR IND \$750000 @ CLE 4 Reggie Wayne WR IND \$750000 vs DET 15 Reggie Wayne 3 Kevin Walter WR HOU \$750000 vs JAC Antonio Bryant WR TAM \$750000 @ ATL 21 6 \$750000 vs TEN Calvin Johnson WR DET \$750000 vs TEN Kevin Walter WR HOU 0 Jason Witten ΤE DAL \$500000 vs SEA 22 Jason Witten ΤE DAL \$500000 vs NYG \$450000 vs MIN 2 Neil Rackers ARI \$450000 @ PHI Neil Rackers ARI 40 Kansas City Chiefs D/ST KAN \$500000 @ OAK New Orleans Saints D/S NOR \$500000 @ CHI 40 Tony Sparano НС MIA \$650000 @ STL 12 Tony Sparano HC MIA \$650000 vs SFO 12 Kerry Collins 8 Kerry Collins 10 QB TEN \$1000000 @ DET QΒ TEN \$1000000 @ HOU Aaron Rodgers QB **GNB** \$1000000 vs CAR 42 Aaron Rodgers QB **GNB** \$1000000 @ JAC 25 Brady Quinn QB CLE \$1000000 vs IND 0 Brady Quinn QΒ CLE \$1000000 @ PHI 0 0 Warrick Dunn Willis McGahee RΒ BAL \$750000 @ CIN RΒ TAM \$750000 @ ATL 11 3 Willis McGahee 3 Cedric Benson RΒ CIN \$750000 vs BAL RΒ BAL \$750000 vs PIT 5 Jonathan Stewart RB CAR \$750000 @ GNB Cedric Benson RΒ CIN \$750000 vs WAS 19 14 **Donald Driver** WR **GNB** \$750000 vs CAR **Donald Driver** WR **GNB** \$750000 @ JAC 6 13 Antonio Bryant WR TAM \$750000 vs NOR Keary Colbert WR DET \$750000 @ IND 0 Keary Colbert WR DET \$750000 vs TEN 0 Calvin Johnson WR DET \$750000 @ IND 19 0 Josh Morgan WR SFO \$750000 @ BUF Josh Morgan WR SFO \$750000 @ MIA 0 Daniel Graham ΤE DEN \$400000 @ NYJ 5 Daniel Graham ΤE DEN \$400000 @ CAR 2 Tony Scheffler ΤE DEN \$400000 @ NYJ 9 Tony Scheffler ΤE DEN \$400000 @ CAR 0 Matt Stover Matt Stover BAL \$500000 @ CIN 10 BAL \$500000 vs PIT 9 **New Orleans Saints** D/ST NOR \$500000 @ TAM 45 Kansas City Chiefs D/ST KAN \$500000 vs SDG 56 \$200000 @ DAL Tom Coughlin HC \$200000 @ WAS 12 Tom Coughlin HC -6 NYG NYG \$17850000 \$17850000 Week 14 Playoff Week 2 Tony Romo QΒ DAL \$1000000 @ PIT Tony Romo QB DAL \$1000000 vs BAL 22 Chris Johnson RB TEN \$750000 vs CLE 30 Chris Johnson RB TEN \$750000 vs PIT 15 Ryan Grant RΒ **GNB** \$750000 vs HOU 24 Ryan Grant RΒ **GNB** \$750000 @ CHI 19 Cedric Benson RBCIN \$750000 @ IND 8 Cedric Benson RΒ CIN \$750000 @ CLE 26 Calvin Johnson WR DET \$750000 vs MIN 14 Kevin Walter WR HOU \$750000 @ OAK 2 Kevin Walter WR HOU \$750000 @ GNB 25 Antonio Bryant WR TAM \$750000 vs SDG 20 Reggie Wayne WR IND \$750000 vs CIN 4 Reggie Wayne WR IND \$750000 @ JAC 21 Jason Witten ΤE DAL \$500000 @ PIT 6 Jason Witten ΤE DAL \$500000 vs BAL 14 Neil Rackers ARI \$450000 vs STL 11 Neil Rackers ARI \$450000 @ NWE Kansas City Chiefs D/S1 KAN \$500000 @ DEN 48 Kansas City Chiefs D/S KAN \$500000 vs MIA 33 Tom Coughlin HC NYG \$200000 vs PHI -6 Tony Sparano HC MIA \$650000 @ KAN 12 Brady Quinn QB CLE \$1000000 @ TEN 0 Brady Quinn QB CLE \$1000000 vs CIN 0 Aaron Rodgers QΒ **GNB** \$1000000 vs HOU 29 Aaron Rodgers QΒ **GNB** \$1000000 @ CHI \$1000000 vs CLE Kerry Collins \$1000000 vs PIT Kerry Collins QB TEN 17 QB TEN 22 Jonathan Stewart RΒ CAR \$750000 vs TAM 39 Jonathan Stewart RΒ CAR \$750000 @ NYG 5

2

0

42

6

3

6

33

12

Willis McGahee

Calvin Johnson

Keary Colbert

Donald Driver

Tony Scheffler

Daniel Graham

Tom Coughlin

New Orleans Saints

Matt Stover

Warrick Dunn

Josh Morgan

RB

RΒ

WR

WR

WR

WR

ΤE

ΤE

D/ST

HC

BAL

TAM

SFO

DET

DET

GNB

DEN

DEN

BAL

NOR

NYG

\$750000 @ DAL

\$750000 vs SDG

\$750000 @ STL

\$750000 vs NOR

\$750000 vs NOR

\$750000 @ CHI

\$400000 vs BUF

\$400000 vs BUF

\$500000 @ DAL

\$500000 @ DET

\$200000 vs CAR

\$17850000

35

4

11

6

17

38

12



Playoff	Week	3
---------	------	---

QB	DAL	\$1000000	@ PHI	*	5
RB	CIN	\$750000	vs KAN	*	32
RB	GNB	\$750000	vs DET	*	17
RB	TEN	\$750000	@ IND	*	0
WR	IND	\$750000	vs TEN	*	1
WR	TAM	\$750000	vs OAK	*	7
WR	HOU	\$750000	vs CHI	*	2
TE	DAL	\$500000	@ PHI	*	5
K	ARI	\$450000	vs SEA	*	10
D/ST	KAN	\$500000	@ CIN	*	31
HC	MIA	\$650000	@ NYJ	*	12
QB	TEN	\$1000000	@ IND		0
QB	GNB	\$1000000	vs DET		53
QB	CLE	\$1000000	@ PIT		0
RB	TAM	\$750000	vs OAK		5
RB	BAL	\$750000	vs JAC		10
RB	CAR	\$750000	@ NOR		18
WR	GNB	\$750000	vs DET		22
WR	DET	\$750000	@ GNB		1
WR	DET	\$750000	@ GNB		27
WR	SFO	\$750000	vs WAS		5
TE	DEN	\$400000	@ SDG		1
TE	DEN	\$400000	@ SDG		13
K	BAL	\$500000	vs JAC		9
D/ST					35
HC	NYG	\$200000	@ MIN		-6
		\$17850000			
	RB RB RB WR WR WR IE C J/ST HQB QB RB WR WR WR WR WR IE E C J/ST	RB CIN RB GNB RB TEN WR IND WR TAM WR HOU ITE ARI DOST KAN HC MIA QB GNB QB CLE RB TAM RB BAL RB CAR WR GNB WR DET WR DET WR SFO ITE DEN ITE D	RB CIN \$750000 RB GNB \$750000 RB GNB \$750000 RB TEN \$750000 WR IND \$750000 WR TAM \$750000 WR HOU \$750000 WR HOU \$500000 MR 4450000 D/ST KAN \$500000 HC MIA \$650000 QB GNB \$1000000 QB GNB \$1000000 RB TAM \$750000 RB TAM \$750000 RB CAR \$750000 WR GNB \$750000 WR DET \$750000 WR SFO \$750000 WR SFO \$400000 TE DEN \$400000 K BAL \$500000	RB CIN \$750000 vs KAN RB GNB \$750000 vs DET RB TEN \$750000 @ IND WR IND \$750000 vs DET WR IND \$750000 vs CHI WR TAM \$750000 vs CHI WR HOU \$750000 vs CHI TE DAL \$500000 @ PHI K ARI \$500000 @ ORI JCST KAN \$500000 @ NYJ QB TEN \$1000000 @ IND QB GNB \$1000000 @ IND QB GNB \$1000000 @ IND QB CLE \$1000000 @ IND QB CLE \$1000000 WS DET QB CAR \$750000 WS OAK RB BAL \$750000 WS DET WR GNB \$750000 WS DET WR DET \$750000 <	DAL \$1000000



Week 1					Week 3					
Philip Rivers	QB SDG	\$1000000 vs CAR	*	34	Jay Cutler	QB	DEN	\$1000000 vs NOR	*	28
Brian Westbrook	RB PHI	\$750000 vs STL	*	24	Brian Westbrook	RB	PHI	\$750000 vs PIT	*	2
Steven Jackson	RB STL	\$750000 @ PHI	*	9	Steven Jackson	RB	STL	\$750000 @ SEA	*	16
Chris Perry	RB CIN	\$750000 @ BAL	*	3	Tim Hightower	RB	ARI	\$750000 @ WAS	*	6
Andre Johnson	WR HOU		*	16	Andre Johnson	WR	HOU	\$750000 @ TEN	*	2
Mike Furrey	WR DET	\$750000 @ ATL	*	1	Steve Smith	WR	CAR	\$750000 @ MIN	*	7
DeSean Jackson	WR PHI	\$750000 vs STL	*	15	DeSean Jackson	WR	PHI	\$750000 vs PIT	*	4
Kellen Winslow	TE CLE	\$500000 vs DAL	*	10	Kellen Winslow	TE	CLE	\$500000 @ BAL	*	1
Nate Kaeding	K SDG	,		6	Matt Bryant	K D/OT	TAM	\$450000 @ CHI		10
Chicago Bears Brad Childress	D/ST CHI HC MIN	\$500000 @ IND \$700000 @ GNB	*	49 -6	Chicago Bears Lovie Smith	D/ST HC	CHI CHI	\$500000 vs TAM \$200000 vs TAM	*	76 -6
Jay Cutler	QB DEN			-6 44	Carson Palmer	QB	CIN	\$1000000 VS TAW \$1000000 @ NYG		30
Trent Edwards	QB BUF	\$1000000 @ OAR \$1000000 vs SEA		22	Trent Edwards	QB	BUF	\$1000000 @ NTG \$1000000 vs OAK		19
Chad Henne	QB MIA	\$1000000 vs NYJ		0	Chad Henne	QB	MIA	\$1000000 V3 OAK \$1000000 @ NWE		0
Darren Sproles	RB SDG			Ö	Chris Perry	RB	CIN	\$750000 @ NYG		18
Jerious Norwood	RB ATL	\$750000 vs DET		17	Jerious Norwood	RB	ATL	\$750000 vs KAN		12
Michael Bush	RB OAK	\$750000 vs DEN		0	Michael Bush	RB	OAK	\$750000 @ BUF		7
Bobby Engram	WR SEA	\$750000 @ BUF	I/R	0	Bobby Engram	WR	SEA	\$750000 vs STL	I/R	0
Jerry Porter	WR JAC	\$750000 @ TEN		0	Jerry Porter	WR	JAC	\$750000 @ IND		0
Steve Smith	WR CAR			0	Koren Robinson	WR	SEA	\$750000 vs STL		0
Aundrae Allison	WR MIN	\$750000 @ GNB		0	Aundrae Allison	WR	MIN	\$750000 vs CAR		0
Limas Sweed	WR PIT	\$750000 vs HOU		0	Limas Sweed	WR	PIT	\$750000 @ PHI		0
Vernon Davis	TE SFO	\$500000 vs ARI		5 0	Vernon Davis	TE TE	SFO	\$500000 vs DET		1
Fred Davis Matt Bryant	TE WAS			9	Dante Rosario Nate Kaeding	ι <u>⊨</u> Κ	CAR SDG	\$400000 @ MIN \$500000 vs NYJ		1 15
Philadelphia Eagles	D/ST PHI	\$50000 @ NOR \$500000 vs STL		42	Philadelphia Eagles	D/ST	PHI	\$500000 VS NT3 \$500000 VS PIT		70
Lovie Smith	HC CHI	\$200000 @ IND		12	Brad Childress	HC	MIN	\$700000 vs CAR		12
LOVIO CITILIT	110 0111	\$18750000			Didd Offidioo	110		\$18750000		
Week 2					Week 4					
	OB DEN	\$1000000 vs SDG	*	60		QB	DEN	\$1000000 @ KAN	*	34
Jay Cutler	QB DEN RB ARI	\$1000000 vs SDG \$750000 vs MIA	*	60 16	Week 4 Jay Cutler Tim Hightower	QB RB	DEN ARI	\$1000000 @ KAN \$750000 @ NYJ	*	34 12
			* *		Jay Cutler				* *	
Jay Cutler Tim Hightower	RB ARI	\$750000 vs MIA	* * *	16	Jay Cutler Tim Hightower	RB	ARI	\$750000 @ NYJ	* * *	12
Jay Cutler Tim Hightower Steven Jackson	RB ARI RB STL RB PHI WR PHI	\$750000 vs MIA \$750000 vs NYG	* * * *	16 10 38 16	Jay Cutler Tim Hightower Michael Bush	RB RB RB WR	ARI OAK CIN PHI	\$750000 @ NYJ \$750000 vs SDG	* * * * *	12 14 2 13
Jay Cutler Tim Hightower Steven Jackson Brian Westbrook DeSean Jackson Mike Furrey	RB ARI RB STL RB PHI WR PHI WR DET	\$750000 vs MIA \$750000 vs NYG \$750000 @ DAL \$750000 @ DAL \$750000 vs GNB	* * * * * *	16 10 38 16 2	Jay Cutler Tim Hightower Michael Bush Chris Perry DeSean Jackson Steve Smith	RB RB RB WR WR	ARI OAK CIN PHI CAR	\$750000 @ NYJ \$750000 vs SDG \$750000 vs CLE \$750000 @ CHI \$750000 vs ATL	* * * * *	12 14 2 13 15
Jay Cutler Tim Hightower Steven Jackson Brian Westbrook DeSean Jackson Mike Furrey Dante Rosario	RB ARI RB STL RB PHI WR PHI WR DET TE CAR	\$750000 vs MIA \$750000 vs NYG \$750000 @ DAL \$750000 @ DAL \$750000 vs GNB \$400000 vs CHI	* * * * * * * * * * * * * * * * * * * *	16 10 38 16 2	Jay Cutler Tim Hightower Michael Bush Chris Perry DeSean Jackson Steve Smith Andre Johnson	RB RB RB WR WR	ARI OAK CIN PHI CAR HOU	\$750000 @ NYJ \$750000 vs SDG \$750000 vs CLE \$750000 @ CHI \$750000 vs ATL \$750000 @ JAC	* * * * * * * * * * * * * * * * * * * *	12 14 2 13 15
Jay Cutler Tim Hightower Steven Jackson Brian Westbrook DeSean Jackson Mike Furrey Dante Rosario Kellen Winslow	RB ARI RB STL RB PHI WR PHI WR DET TE CAR TE CLE	\$750000 vs MIA \$750000 vs NYG \$750000 @ DAL \$750000 @ DAL \$750000 vs GNB \$400000 vs CHI \$500000 vs PIT	* * * * * * * * * * * * * * * * * * * *	16 10 38 16 2 0 5	Jay Cutler Tim Hightower Michael Bush Chris Perry DeSean Jackson Steve Smith Andre Johnson Kellen Winslow	RB RB RB WR WR TE	ARI OAK CIN PHI CAR HOU CLE	\$750000 @ NYJ \$750000 vs SDG \$750000 vs CLE \$750000 @ CHI \$750000 @ ATL \$750000 @ JAC \$500000 @ CIN	* * * * * * * * *	12 14 2 13 15 3
Jay Cutler Tim Hightower Steven Jackson Brian Westbrook DeSean Jackson Mike Furrey Dante Rosario Kellen Winslow Matt Bryant	RB ARI RB STL RB PHI WR PHI WR DET TE CAR TE CLE K TAM	\$750000 vs MIA \$750000 vs NYG \$750000 @ DAL \$750000 @ DAL \$750000 vs GNB \$400000 vs CHI \$500000 vs ATL	* * * * * * * * * *	16 10 38 16 2 0 5	Jay Cutler Tim Hightower Michael Bush Chris Perry DeSean Jackson Steve Smith Andre Johnson Kellen Winslow Nate Kaeding	RB RB RB WR WR TE K	ARI OAK CIN PHI CAR HOU CLE SDG	\$750000 @ NYJ \$750000 vs SDG \$750000 vs CLE \$750000 @ CHI \$750000 @ JAC \$500000 @ CIN \$500000 @ OAK	* * * * * * * * * * * * * * * * * * * *	12 14 2 13 15 3 5
Jay Cutler Tim Hightower Steven Jackson Brian Westbrook DeSean Jackson Mike Furrey Dante Rosario Kellen Winslow Matt Bryant Chicago Bears	RB ARI RB STL RB PHI WR PHI WR DET TE CAR TE CLE K TAM D/ST CHI	\$750000 vs MIA \$750000 vs NYG \$750000 @ DAL \$750000 @ DAL \$750000 vs GNB \$400000 vs CHI \$500000 vs PIT \$450000 vs ATL \$500000 @ CAR	* * * * * * * * * * * * * * * * * * * *	16 10 38 16 2 0 5 6	Jay Cutler Tim Hightower Michael Bush Chris Perry DeSean Jackson Steve Smith Andre Johnson Kellen Winslow Nate Kaeding Chicago Bears	RB RB RB WR WR TE K D/ST	ARI OAK CIN PHI CAR HOU CLE SDG CHI	\$750000 @ NYJ \$750000 vs SDG \$750000 vs CLE \$750000 @ CHI \$750000 @ JAC \$500000 @ CIN \$500000 @ OAK \$500000 vs PHI	* * * * * * * * * * * * * * * * * * * *	12 14 2 13 15 3 5 6
Jay Cutler Tim Hightower Steven Jackson Brian Westbrook DeSean Jackson Mike Furrey Dante Rosario Kellen Winslow Matt Bryant Chicago Bears Lovie Smith	RB ARI RB STL RB PHI WR DET TE CAR TE CLE K TAM D/ST CHI HC CHI	\$750000 vs MIA \$750000 vs NYG \$750000 @ DAL \$750000 @ DAL \$750000 vs GNB \$400000 vs CHI \$500000 vs PIT \$450000 @ CAR \$200000 @ CAR	* * * * * * * * * * * * * * * * * * * *	16 10 38 16 2 0 5 6 51	Jay Cutler Tim Hightower Michael Bush Chris Perry DeSean Jackson Steve Smith Andre Johnson Kellen Winslow Nate Kaeding Chicago Bears Lovie Smith	RB RB RB WR WR TE K D/ST HC	ARI OAK CIN PHI CAR HOU CLE SDG CHI CHI	\$750000 @ NYJ \$750000 vs SDG \$750000 vs CLE \$750000 @ CHI \$750000 @ JAC \$500000 @ OAK \$500000 vs PHI \$200000 vs PHI	* * * * * * * * * * * * * * * * * * * *	12 14 2 13 15 3 5 6 53 12
Jay Cutler Tim Hightower Steven Jackson Brian Westbrook DeSean Jackson Mike Furrey Dante Rosario Kellen Winslow Matt Bryant Chicago Bears Lovie Smith Chad Henne	RB ARI RB STL RB PHI WR PHI WR DET TE CAR TE CLE K TAM D/ST CHI HC CHI QB MIA	\$750000 vs MIA \$750000 vs NYG \$750000 @ DAL \$750000 vs GNB \$400000 vs CHI \$500000 vs ATL \$500000 @ CAR \$200000 @ ARI	* * * * * * * * * * * * * * * * * * * *	16 10 38 16 2 0 5 6 51 -6 5	Jay Cutler Tim Hightower Michael Bush Chris Perry DeSean Jackson Steve Smith Andre Johnson Kellen Winslow Nate Kaeding Chicago Bears Lovie Smith Chad Henne	RB RB RB WR WR TE K D/ST HC QB	ARI OAK CIN PHI CAR HOU CLE SDG CHI CHI MIA	\$750000 @ NYJ \$750000 vs SDG \$750000 vs CLE \$750000 @ CHI \$750000 @ JAC \$500000 @ OAK \$500000 vs PHI \$200000 vs PHI \$1000000 	* * * * * * * * * * * * * * * * * * * *	12 14 2 13 15 3 5 6 53 12 0
Jay Cutler Tim Hightower Steven Jackson Brian Westbrook DeSean Jackson Mike Furrey Dante Rosario Kellen Winslow Matt Bryant Chicago Bears Lovie Smith Chad Henne Trent Edwards	RB ARI RB STL RB PHI WR PHI WR DET TE CAR TE CLE K TAM D/ST CHI HC CHI QB MIA QB BUF	\$750000 vs MIA \$750000 vs NYG \$750000 @ DAL \$750000 vs GNB \$400000 vs CHI \$500000 vs PIT \$450000 vs ATL \$500000 @ CAR \$200000 @ CAR \$1000000 @ JAC	* * * * * * * * * * * * * * * * * * * *	16 10 38 16 2 0 5 6 51 -6 5 30	Jay Cutler Tim Hightower Michael Bush Chris Perry DeSean Jackson Steve Smith Andre Johnson Kellen Winslow Nate Kaeding Chicago Bears Lovie Smith Chad Henne Trent Edwards	RB RB RB WR WR TE K D/ST HC QB QB	ARI OAK CIN PHI CAR HOU CLE SDG CHI CHI MIA BUF	\$750000 @ NYJ \$750000 vs SDG \$750000 vs CLE \$750000 vs ATL \$750000 @ CHI \$750000 @ CIN \$500000 @ OAK \$500000 vs PHI \$200000 vs PHI \$1000000 dbye> \$1000000 @ STL	* * * * * * * * * * * * * * * * * * * *	12 14 2 13 15 3 5 6 53 12 0 21
Jay Cutler Tim Hightower Steven Jackson Brian Westbrook DeSean Jackson Mike Furrey Dante Rosario Kellen Winslow Matt Bryant Chicago Bears Lovie Smith Chad Henne	RB ARI RB STL RB PHI WR PHI WR DET TE CAR TE CLE K TAM D/ST CHI HC CHI QB MIA	\$750000 vs MIA \$750000 vs NYG \$750000 @ DAL \$750000 @ DAL \$750000 vs GNB \$400000 vs CHI \$500000 vs PIT \$450000 vs ATL \$500000 @ CAR \$200000 @ ARI \$1000000 @ JAC \$1000000 @ DEN	* * * * * * * * * * * * * * * * * * * *	16 10 38 16 2 0 5 6 51 -6 5	Jay Cutler Tim Hightower Michael Bush Chris Perry DeSean Jackson Steve Smith Andre Johnson Kellen Winslow Nate Kaeding Chicago Bears Lovie Smith Chad Henne	RB RB RB WR WR TE K D/ST HC QB	ARI OAK CIN PHI CAR HOU CLE SDG CHI CHI MIA	\$750000 @ NYJ \$750000 vs SDG \$750000 vs CLE \$750000 @ CHI \$750000 @ JAC \$500000 @ OAK \$500000 vs PHI \$200000 vs PHI \$1000000 	* * * * * * * * * * * * * * * * * * * *	12 14 2 13 15 3 5 6 53 12 0
Jay Cutler Tim Hightower Steven Jackson Brian Westbrook DeSean Jackson Mike Furrey Dante Rosario Kellen Winslow Matt Bryant Chicago Bears Lovie Smith Chad Henne Trent Edwards Philip Rivers	RB ARI RB STL RB PHI WR DET TE CAR TE CLE K TAM D/ST CHI HC CHI QB MIA QB BUF QB SDG	\$750000 vs MIA \$750000 vs NYG \$750000 @ DAL \$750000 @ DAL \$750000 vs GNB \$400000 vs CHI \$500000 vs PIT \$450000 vs ATL \$500000 @ CAR \$200000 @ ARI \$1000000 @ JAC \$1000000 @ DEN	* * * * * * * * * * * * * * * * * * * *	16 10 38 16 2 0 5 6 51 -6 5 30 54	Jay Cutler Tim Hightower Michael Bush Chris Perry DeSean Jackson Steve Smith Andre Johnson Kellen Winslow Nate Kaeding Chicago Bears Lovie Smith Chad Henne Trent Edwards Carson Palmer	RB RB WR WR TE K D/ST HC QB QB	ARI OAK CIN PHI CAR HOU CLE SDG CHI CHI MIA BUF CIN	\$750000 @ NYJ \$750000 vs SDG \$750000 vs CLE \$750000 @ CHI \$750000 @ JAC \$500000 @ CIN \$500000 @ OAK \$500000 vs PHI \$200000 vs PHI \$1000000 @ STL \$1000000 @ STL	* * * * * * * * *	12 14 2 13 15 3 5 6 53 12 0 21
Jay Cutler Tim Hightower Steven Jackson Brian Westbrook DeSean Jackson Mike Furrey Dante Rosario Kellen Winslow Matt Bryant Chicago Bears Lovie Smith Chad Henne Trent Edwards Philip Rivers Michael Bush	RB ARI RB STL RB PHI WR PHI WR DET TE CAR TE CLE K TAM D/ST CHI HC CHI QB MIA QB BUF QB SDG RB OAK RB ATL RB CIN	\$750000 vs MIA \$750000 vs NYG \$750000 @ DAL \$750000 vs GNB \$400000 vs CHI \$500000 vs ATL \$500000 @ CAR \$200000 @ ARI \$1000000 @ JAC \$1000000 @ JAC \$1000000 @ KAN \$750000 @ TAM \$750000 vs TEN	* * * * * * * * * * * * * * * * * * * *	16 10 38 16 2 0 5 6 51 -6 5 30 54 15 2	Jay Cutler Tim Hightower Michael Bush Chris Perry DeSean Jackson Steve Smith Andre Johnson Kellen Winslow Nate Kaeding Chicago Bears Lovie Smith Chad Henne Trent Edwards Carson Palmer Jerious Norwood Steven Jackson Brian Westbrook	RB RB WR WR TE K D/ST QB QB RB RB RB	ARI OAK CIN PHI CAR HOU CLE SDG CHI MIA BUF CIN ATL PHI	\$750000 @ NYJ \$750000 vs SDG \$750000 vs CLE \$750000 vs CLE \$750000 @ CHI \$750000 @ JAC \$500000 @ OAK \$500000 vs PHI \$200000 vs PHI \$1000000 vs PHI \$1000000 ws CLE \$7500000 @ CAR \$750000 vs BUF \$750000 @ CHI	* * * * * * * * *	12 14 2 13 15 3 5 6 53 12 0 21 0 5 33 0
Jay Cutler Tim Hightower Steven Jackson Brian Westbrook DeSean Jackson Mike Furrey Dante Rosario Kellen Winslow Matt Bryant Chicago Bears Lovie Smith Chad Henne Trent Edwards Philip Rivers Michael Bush Jerious Norwood Chris Perry Limas Sweed	RB ARI RB STL RB PHI WR DET TE CAR TE CLE K TAM D/ST CHI HC CHI QB MIA QB BUF QB SDG RB OAK RB ATL RB CIN WR PIT	\$750000 vs MIA \$750000 vs NYG \$750000 @ DAL \$750000 @ DAL \$750000 vs GNB \$400000 vs CHI \$500000 vs PIT \$450000 @ CAR \$200000 @ CAR \$1000000 @ ARI \$1000000 @ JAC \$1000000 @ DEN \$750000 @ TAM \$750000 vs TEN \$750000 @ CLE	* * * * * * * * * * * * * * * * * * * *	16 10 38 16 2 0 5 6 51 -6 5 30 54 15 2	Jay Cutler Tim Hightower Michael Bush Chris Perry DeSean Jackson Steve Smith Andre Johnson Kellen Winslow Nate Kaeding Chicago Bears Lovie Smith Chad Henne Trent Edwards Carson Palmer Jerious Norwood Steven Jackson Brian Westbrook Limas Sweed	RB RB WR WR TE K D/C QB B RB	ARI OAK CIN PHI CAR HOU CLE SDG CHI MIA BUF CIN ATL PHI PIT	\$750000 @ NYJ \$750000 vs SDG \$750000 vs CLE \$750000 @ CHI \$750000 @ JAC \$500000 @ CIN \$500000 Ws PHI \$200000 vs PHI \$200000 ws PHI \$1000000 @ STL \$1000000 @ STL \$1500000 @ CAR \$750000 @ CHI \$750000 WS BUF \$750000 vs BAL	* * * * * * * * * * * * * * * * * * * *	12 14 2 13 15 3 5 6 53 12 0 21 0 5 33 0
Jay Cutler Tim Hightower Steven Jackson Brian Westbrook DeSean Jackson Mike Furrey Dante Rosario Kellen Winslow Matt Bryant Chicago Bears Lovie Smith Chad Henne Trent Edwards Philip Rivers Michael Bush Jerious Norwood Chris Perry Limas Sweed Aundrae Allison	RB ARI RB STL RB PHI WR DET TE CAR TE CLE K CHI HC CHI QB MIA QB BUF QB SDG RB OAK RB ATL RB CIN WR PIT WR MIN	\$750000 vs MIA \$750000 vs NYG \$750000 @ DAL \$750000 ws GNB \$400000 vs CHI \$500000 vs PIT \$450000 @ CAR \$200000 @ CAR \$1000000 @ JAC \$1000000 @ JAC \$1000000 @ JAC \$1000000 @ TAM \$750000 @ TAM \$750000 ws TEN \$750000 ws IND	* * * * * * * * * * * * * * * * * * * *	16 10 38 16 2 0 5 6 51 -6 5 30 54 15 2 16 0 3	Jay Cutler Tim Hightower Michael Bush Chris Perry DeSean Jackson Steve Smith Andre Johnson Kellen Winslow Nate Kaeding Chicago Bears Lovie Smith Chad Henne Trent Edwards Carson Palmer Jerious Norwood Steven Jackson Brian Westbrook Limas Sweed Aundrae Allison	RB RB WR WR ST H G Q B B B B R RB R RB R RB R RB R RB R	ARI OAK CIN PHI CAR HOU CLE SDG CHI CHI MIA BUF CIN ATL PHI PHI MIN	\$750000 @ NYJ \$750000 vs SDG \$750000 vs CLE \$750000 @ CHI \$750000 @ JAC \$500000 @ CIN \$500000 @ OAK \$500000 vs PHI \$200000 vs PHI \$1000000 vs PHI \$1000000 vs CLE \$750000 ws CLE \$750000 ws BUF \$750000 vs BUF \$750000 vs BAL \$750000 ws BLF	* * * * * * * * * * * * * * * * * * * *	12 14 2 13 15 3 5 6 53 12 0 21 0 5 33 0 22
Jay Cutler Tim Hightower Steven Jackson Brian Westbrook DeSean Jackson Mike Furrey Dante Rosario Kellen Winslow Matt Bryant Chicago Bears Lovie Smith Chad Henne Trent Edwards Philip Rivers Michael Bush Jerious Norwood Chris Perry Limas Sweed Aundrae Allison Steve Smith	RB ARI RB STL RB PHI WR DET TE CAR TE CLE K TAM D/ST CHI QB MIA QB BUF QB SDG RB OAK RB ATL RB CIN WR PIT WR MIN WR CAR	\$750000 vs MIA \$750000 vs NYG \$750000 @ DAL \$750000 vs GNB \$400000 vs CHI \$500000 vs ATL \$500000 @ CAR \$200000 @ CAR \$1000000 @ JAC \$1000000 @ DEN \$750000 @ TAM \$750000 vs TEN \$750000 vs IND \$750000 vs CHI	* * * * * * * * *	16 10 38 16 2 0 5 6 51 -6 5 30 54 15 2 16 0 3	Jay Cutler Tim Hightower Michael Bush Chris Perry DeSean Jackson Steve Smith Andre Johnson Kellen Winslow Nate Kaeding Chicago Bears Lovie Smith Chad Henne Trent Edwards Carson Palmer Jerious Norwood Steven Jackson Brian Westbrook Limas Sweed Aundrae Allison Jerry Porter	RB RB RB WR WR TE K D/ST QB RB WR WR	ARI OAK CIN PHI CAR HOU CLE SDG CHI MIA BUF CIN ATL PHI MIN JAC	\$750000 @ NYJ \$750000 vs SDG \$750000 vs CLE \$750000 @ CHI \$750000 @ JAC \$500000 @ OAK \$500000 vs PHI \$200000 vs PHI \$1000000 vs PHI \$1000000 vs CLE \$750000 W S CLE \$750000 W S BUF \$750000 @ CHI \$750000 @ CHI \$750000 W S BUF \$750000 @ TEN \$750000 W S HOU	* * * * * *	12 14 2 13 15 3 5 6 53 12 0 21 0 5 33 0 0 2
Jay Cutler Tim Hightower Steven Jackson Brian Westbrook DeSean Jackson Mike Furrey Dante Rosario Kellen Winslow Matt Bryant Chicago Bears Lovie Smith Chad Henne Trent Edwards Philip Rivers Michael Bush Jerious Norwood Chris Perry Limas Sweed Aundrae Allison Steve Smith Andre Johnson	RB ARI RB STL RB PHI WR DET TE CAR TE CLE K TAM D/ST CHI HC CHI QB MIA QB BUF QB SDG RB OAK RB ATL RB CIN WR PIT WR MIN WR CAR WR HOU	\$750000 vs MIA \$750000 vs NYG \$750000 @ DAL \$750000 ws GNB \$400000 vs CHI \$500000 ws PIT \$450000 @ CAR \$200000 @ CAR \$1000000 @ JAC \$1000000 @ DEN \$750000 ws TEN \$750000 ws TEN \$750000 ws IND \$750000 vs CHI \$750000 vs CHI \$750000 vs CHI \$750000 vs CHI		16 10 38 16 2 0 5 6 51 -6 5 30 54 15 2 16 0 3	Jay Cutler Tim Hightower Michael Bush Chris Perry DeSean Jackson Steve Smith Andre Johnson Kellen Winslow Nate Kaeding Chicago Bears Lovie Smith Chad Henne Trent Edwards Carson Palmer Jerious Norwood Steven Jackson Brian Westbrook Limas Sweed Aundrae Allison Jerry Porter Bobby Engram	RB B B WR WR TE K D/C B B B B RR WR WR WR RB WR RB WR RB WR RW WR	ARI OAK CIN PHI CAR HOU CLE SCHI MIA BUF CIT ATL PHI MIN JAC SEA	\$750000 @ NYJ \$750000 vs SDG \$750000 vs CLE \$750000 @ CHI \$750000 @ JAC \$500000 @ OAK \$500000 vs PHI \$200000 vs PHI \$1000000 @ STL \$1000000 @ STL \$1000000 @ STL \$1000000 @ CHI \$750000 @ CHI \$750000 @ CHI \$750000 vs BAL \$750000 vs HOU \$750000 vs HOU \$750000 vs HOU	* * * * * * * * * * * *	12 14 2 13 15 3 5 6 53 12 0 21 0 5 33 0 0 0
Jay Cutler Tim Hightower Steven Jackson Brian Westbrook DeSean Jackson Mike Furrey Dante Rosario Kellen Winslow Matt Bryant Chicago Bears Lovie Smith Chad Henne Trent Edwards Philip Rivers Michael Bush Jerious Norwood Chris Perry Limas Sweed Aundrae Allison Steve Smith Andre Johnson Jerry Porter	RB ARI RB STL RB PHI WR PHI WR DET TE CAR TE CLE K TAM D/ST CHI HC CHI QB MIA QB BUF QB SDG RB OAK RB ATL RB CIN WR PIT WR MIN WR CAR WR HOU WR JAC	\$750000 vs MIA \$750000 vs NYG \$750000 @ DAL \$750000 vs GNB \$400000 vs CHI \$500000 vs ATL \$500000 @ CAR \$1000000 @ JAC \$1000000 @ JAC \$1000000 @ KAN \$750000 WS TEN \$750000 vs TEN \$750000 vs CHI \$750000 vs CHI \$750000 vs CHI \$750000 vs CHI \$750000 vs CHI \$750000 vs BUF	* * * * * * * * * * * * * * * * * * * *	16 10 38 16 2 0 5 6 51 -6 5 30 54 15 2 16 0 3 0	Jay Cutler Tim Hightower Michael Bush Chris Perry DeSean Jackson Steve Smith Andre Johnson Kellen Winslow Nate Kaeding Chicago Bears Lovie Smith Chad Henne Trent Edwards Carson Palmer Jerious Norwood Steven Jackson Brian Westbrook Limas Sweed Aundrae Allison Jerry Porter Bobby Engram Dante Rosario	RB B B WR WR TE K D/C B B B B R WR WR WR TE WWR R R WR R WR R WR TE	ARI OAK CIN PHI CAR HOU CLE SDG CHI ABUF CATLL PIT MIAC SEA CAR	\$750000 @ NYJ \$750000 vs SDG \$750000 vs CLE \$750000 @ CHI \$750000 @ JAC \$500000 @ OAK \$500000 vs PHI \$200000 vs PHI \$1000000 vs CLE \$750000 @ CAR \$750000 WS CLE \$750000 WS CAR \$750000 WS CAR \$750000 WS BAL \$750000 WS HOU \$750000 vs HOU \$750000 vs HOU \$750000 vs ATL	* * * * * *	12 14 2 13 15 3 5 6 53 12 0 21 0 5 33 0 0 2 0 0
Jay Cutler Tim Hightower Steven Jackson Brian Westbrook DeSean Jackson Mike Furrey Dante Rosario Kellen Winslow Matt Bryant Chicago Bears Lovie Smith Chad Henne Trent Edwards Philip Rivers Michael Bush Jerious Norwood Chris Perry Limas Sweed Aundrae Allison Steve Smith Andre Johnson Jerry Porter Bobby Engram	RB ARI RB STL RB PHI WR DET TE CAR TE CLE K TAM D/ST CHI HC CHI QB MIA QB BUF QB SDG RB OAK RB ATL RB CIN WR PIT WR MIN WR CAR WR HOU WR JAC WR SEA	\$750000 vs MIA \$750000 vs NYG \$750000 @ DAL \$750000 @ DAL \$750000 vs GNB \$400000 vs CHI \$500000 vs ATL \$500000 @ CAR \$1000000 @ JAC \$1000000 WS JEN \$750000 vs TEN \$750000 vs CHI \$750000 vs CHI \$750000 vs CHI \$750000 vs SFO	* * * * * * * * * * * *	16 10 38 16 2 0 5 6 51 -6 5 30 54 15 2 16 0 3	Jay Cutler Tim Hightower Michael Bush Chris Perry DeSean Jackson Steve Smith Andre Johnson Kellen Winslow Nate Kaeding Chicago Bears Lovie Smith Chad Henne Trent Edwards Carson Palmer Jerious Norwood Steven Jackson Brian Westbrook Limas Sweed Aundrae Allison Jerry Porter Bobby Engram Dante Rosario Vernon Davis	RB B B R WR WR L K /ST Q Q B B B B R WR WR WR E K /ST C G R B B B R R WR WR T T E	ARI OAK CIN CAR HOU CLE SCHI MIA BUIN ATTL PHI MIA SCAR SFO	\$750000 @ NYJ \$750000 vs SDG \$750000 vs CLE \$750000 @ CHI \$750000 @ JAC \$500000 @ CIN \$500000 ws PHI \$200000 vs PHI \$1000000 @ STL \$1000000 ws CLE \$750000 ws BUF \$750000 vs BUF \$750000 vs BUF \$750000 vs BUF \$750000 vs HOU \$750000 vs HOU	* * * * * *	12 14 2 13 15 3 5 6 53 12 0 21 0 5 33 0 0 2 0 1 1 1 1 1 1 1 1 1 1 1 1 1 1 1 1
Jay Cutler Tim Hightower Steven Jackson Brian Westbrook DeSean Jackson Mike Furrey Dante Rosario Kellen Winslow Matt Bryant Chicago Bears Lovie Smith Chad Henne Trent Edwards Philip Rivers Michael Bush Jerious Norwood Chris Perry Limas Sweed Aundrae Allison Steve Smith Andre Johnson Jerry Porter Bobby Engram Vernon Davis	RB ARI RB STL RB PHI WR DET TE CAR TE CLE K TAM D/ST CHI HC CHI QB MIA QB BUF QB SOAK RB ATL RB CIN WR PIT WR MIN WR CAR WR HOU WR SEA TE SFO	\$750000 vs MIA \$750000 vs NYG \$750000 @ DAL \$750000 vs GNB \$400000 vs CHI \$500000 vs ATL \$500000 @ CAR \$200000 @ CAR \$1000000 @ JAC \$1000000 @ JAC \$1000000 @ JAC \$1000000 @ JAC \$1000000 @ JAC \$1000000 @ JAC \$1000000 @ JEN \$750000 vs TEN \$750000 vs IND \$750000 vs CHI \$750000 vs BUF \$750000 vs SFO \$500000 @ SEA	* * * * * * * * * * * * * * * * * * * *	16 10 38 16 2 0 5 6 51 -6 5 30 54 15 2 16 0 0 0 0 0 0 0 0 0 0 0 0 0 0 0 0 0 0	Jay Cutler Tim Hightower Michael Bush Chris Perry DeSean Jackson Steve Smith Andre Johnson Kellen Winslow Nate Kaeding Chicago Bears Lovie Smith Chad Henne Trent Edwards Carson Palmer Jerious Norwood Steven Jackson Brian Westbrook Limas Sweed Aundrae Allison Jerry Porter Bobby Engram Dante Rosario Vernon Davis Matt Bryant	RB BB RWR WR TE K DHC BB BB RBR WR WR TE K DHC BB BB RBR WR WR TE TK	ARI OAK CIN PHARE HOUSE SCHI MISS CATL PHI PHIN JAEAR CAFO TAM	\$750000 @ NYJ \$750000 vs SDG \$750000 vs CLE \$750000 @ CHI \$750000 @ JAC \$500000 @ OAK \$500000 ws PHI \$200000 vs PHI \$1000000 vs PHI \$1000000 vs CLE \$750000 ws BUF \$750000 vs BUF \$750000 ws BUF \$750000 ws HOU \$750000 vs HOU \$750000 vs HOU \$750000 vs HOU \$750000 ws HOU \$750000 vs HOU \$750000 vs HOU \$750000 vs HOU \$750000 vs HOU \$750000 vs HOU \$750000 ws ATL \$500000 ws ATL \$500000 ws ATL	* * * * * *	12 14 2 13 15 3 5 6 53 12 0 21 0 5 33 0 0 2 0 0 1 1 1 1 1 1 1 1 1 1 1 1 1 1 1
Jay Cutler Tim Hightower Steven Jackson Brian Westbrook DeSean Jackson Mike Furrey Dante Rosario Kellen Winslow Matt Bryant Chicago Bears Lovie Smith Chad Henne Trent Edwards Philip Rivers Michael Bush Jerious Norwood Chris Perry Limas Sweed Aundrae Allison Steve Smith Andre Johnson Jerry Porter Bobby Engram Vernon Davis Nate Kaeding	RB ARI RB STL RB PHI WR DET TE CAR TE CLE K TAM D/ST CHI HC CHI QB MIA QB SDG RB OAK RB ATL RB CIN WR PIT WR MIN WR CAR WR HOU WR JAC WR SEA TE SFO K SDG	\$750000 vs MIA \$750000 vs NYG \$750000 @ DAL \$750000 ws GNB \$400000 vs CHI \$500000 ws PIT \$450000 @ CAR \$200000 @ CAR \$1000000 @ JAC \$1000000 @ JAC \$1000000 @ DEN \$750000 ws TEN \$750000 ws TEN \$750000 ws CHI \$750000 vs CHI \$750000 vs SFO \$750000 vs SFO \$750000 @ SEA \$500000 @ SEA \$500000 @ DEN	* * * * * * * * * * * * * * * * * * * *	16 10 38 16 2 0 5 6 51 -6 5 30 54 15 2 16 0 0 0 5 4 15 2 16 0 15 16 16 16 16 16 16 16 16 16 16 16 16 16	Jay Cutler Tim Hightower Michael Bush Chris Perry DeSean Jackson Steve Smith Andre Johnson Kellen Winslow Nate Kaeding Chicago Bears Lovie Smith Chad Henne Trent Edwards Carson Palmer Jerious Norwood Steven Jackson Brian Westbrook Limas Sweed Aundrae Allison Jerry Porter Bobby Engram Dante Rosario Vernon Davis Matt Bryant Philadelphia Eagles	RB B B RWR WR TE K D/C B B B B RWR WR TE K D/C B B B B RWR WR TE K D/ST	ARI OAK CINI CAR HOUCLE SCHI MIJE CATL PHI MIAC SEAR SFAM PHI	\$750000 @ NYJ \$750000 vs SDG \$750000 vs CLE \$750000 @ CHI \$750000 @ JAC \$500000 @ OAK \$500000 ws PHI \$200000 vs PHI \$1000000 @ STL \$1000000 @ STL \$1000000 @ CHI \$750000 @ CHI \$750000 @ CHI \$750000 ws BAL \$750000 @ TEN \$750000 ws HOU \$750000 vs HOU \$750000 vs ATL \$600000 vs ATL \$600000 vs ATL \$600000 vs ATL \$600000 vs GNB \$7500000 ws CLE	* * * * * *	12 14 2 13 15 3 5 6 53 12 0 21 0 5 33 0 0 2 0 0 1 1 1 3 3 7 7 7 8 9 9 9 9 9 9 9 9 9 9 9 9 9 9 9 9
Jay Cutler Tim Hightower Steven Jackson Brian Westbrook DeSean Jackson Mike Furrey Dante Rosario Kellen Winslow Matt Bryant Chicago Bears Lovie Smith Chad Henne Trent Edwards Philip Rivers Michael Bush Jerious Norwood Chris Perry Limas Sweed Aundrae Allison Steve Smith Andre Johnson Jerry Porter Bobby Engram Vernon Davis	RB ARI RB STL RB PHI WR DET TE CAR TE CLE K TAM D/ST CHI HC CHI QB MIA QB BUF QB SOAK RB ATL RB CIN WR PIT WR MIN WR CAR WR HOU WR SEA TE SFO	\$750000 vs MIA \$750000 vs NYG \$750000 @ DAL \$750000 vs GNB \$400000 vs CHI \$500000 vs ATL \$500000 @ CAR \$200000 @ CAR \$1000000 @ JAC \$1000000 @ JAC \$1000000 @ JAC \$1000000 @ JAC \$1000000 @ JAC \$1000000 @ JAC \$1000000 @ JEN \$750000 vs TEN \$750000 vs IND \$750000 vs CHI \$750000 vs BUF \$750000 vs SFO \$500000 @ SEA	* * * * * * * * * * * * * * * * * * * *	16 10 38 16 2 0 5 6 51 -6 5 30 54 15 2 16 0 0 0 0 0 0 0 0 0 0 0 0 0 0 0 0 0 0	Jay Cutler Tim Hightower Michael Bush Chris Perry DeSean Jackson Steve Smith Andre Johnson Kellen Winslow Nate Kaeding Chicago Bears Lovie Smith Chad Henne Trent Edwards Carson Palmer Jerious Norwood Steven Jackson Brian Westbrook Limas Sweed Aundrae Allison Jerry Porter Bobby Engram Dante Rosario Vernon Davis Matt Bryant	RB BB RWR WR TE K DHC BB BB RBR WR WR TE K DHC BB BB RBR WR WR TE TK	ARI OAK CIN PHI CAR HOU CLE SCHI MIN ASTL PHI NAC SCAR SFO TAMI MIN	\$750000 @ NYJ \$750000 vs SDG \$750000 vs CLE \$750000 @ CHI \$750000 @ JAC \$500000 @ OAK \$500000 ws PHI \$200000 vs PHI \$1000000 vs PHI \$1000000 vs CLE \$750000 ws BUF \$750000 vs BUF \$750000 ws BUF \$750000 ws HOU \$750000 vs HOU \$750000 vs HOU \$750000 vs HOU \$750000 ws HOU \$750000 vs HOU \$750000 vs HOU \$750000 vs HOU \$750000 vs HOU \$750000 vs HOU \$750000 ws ATL \$500000 ws ATL \$500000 ws ATL	* * * * * *	12 14 2 13 15 3 5 6 53 12 0 21 0 5 33 0 0 2 0 0 1 1 1 1 1 1 1 1 1 1 1 1 1 1 1
Jay Cutler Tim Hightower Steven Jackson Brian Westbrook DeSean Jackson Mike Furrey Dante Rosario Kellen Winslow Matt Bryant Chicago Bears Lovie Smith Chad Henne Trent Edwards Philip Rivers Michael Bush Jerious Norwood Chris Perry Limas Sweed Aundrae Allison Steve Smith Andre Johnson Jerry Porter Bobby Engram Vernon Davis Nate Kaeding Philadelphia Eagles	RB ARI RB STL RB PHI WR DET TE CAR TE CLE K TAM D/ST CHI HC CHI QB MIA QB BUF QB SDG RB OAK RB ATL RB CIN WR PIT WR MIN WR CAR WR HOU WR JAC WR SEA TE SFO K SDG D/ST PHI	\$750000 vs MIA \$750000 vs NYG \$750000 vs NYG \$750000 @ DAL \$750000 vs GNB \$400000 vs CHI \$500000 vs PIT \$450000 @ CAR \$200000 @ CAR \$200000 @ ARI \$1000000 @ JAC \$1000000 @ JAC \$1000000 W ARI \$750000 vs TEN \$750000 vs CHI \$750000 vs CHI \$7	* * * * * * * * * * * * * * * * * * * *	16 10 38 16 2 0 5 6 51 -6 5 30 54 15 2 16 0 0 0 0 12 24	Jay Cutler Tim Hightower Michael Bush Chris Perry DeSean Jackson Steve Smith Andre Johnson Kellen Winslow Nate Kaeding Chicago Bears Lovie Smith Chad Henne Trent Edwards Carson Palmer Jerious Norwood Steven Jackson Brian Westbrook Limas Sweed Aundrae Allison Jerry Porter Bobby Engram Dante Rosario Vernon Davis Matt Bryant Philadelphia Eagles	RB B B RWR WR TE K D/C B B B B RWR WR TE K D/C B B B B RWR WR TE K D/ST	ARI OAK CIN PHI CAR HOU CLE SCHI MIN ASTL PHI NAC SCAR SFO TAMI MIN	\$750000 @ NYJ \$750000 vs SDG \$750000 vs CLE \$750000 @ CHI \$750000 @ JAC \$500000 @ OAK \$500000 ws PHI \$200000 vs PHI \$200000 @ STL \$1000000 @ STL \$1000000 @ STL \$1000000 ws CLE \$750000 @ CAR \$750000 @ CHI \$750000 ws BAL \$750000 vs BAL \$750000 vs HOU \$750000 vs HOU \$750000 vs ATL \$500000 ws GNB \$5500000 ws GNR \$4500000 ws GNR \$5500000 @ CHI \$750000 @ CHI \$750000 @ CHI	* * * * * *	12 14 2 13 15 3 5 6 53 12 0 21 0 5 33 0 0 2 0 0 1 1 1 3 3 7 7 7

16-Mar-2009 12:48 PM Eastern

Week 5			Week 7		
Lovie Smith HC Carson Palmer Trent Edwards QB Chad Henne QB Steven Jackson RB Chris Perry RB Jerious Norwood RB Michael Bush RB Jerry Porter WF Aundrae Allison WF Limas Sweed WF Kellen Winslow TE Dante Rosario TE Nate Kaeding K	B PHI \$750000 vs WAS B ARI \$750000 vs BUF F SF50000 vs IND R HOU \$750000 vs IND R CAR \$750000 vs IND R CAR \$750000 vs WAS E GNB \$500000 vs ATL TAM \$450000 @ DET B CINI \$1000000 @ DET B CIN \$1000000 @ ARI B BUF \$1000000 @ ARI B MIA \$1000000 @ DET B MIA \$1000000 @ DAL B MIA \$1000000 © DAL B STL \$750000 &DL B ATL \$750000 &DL B ATL \$750000 &DL B ATL \$750000 &DL B AT \$750000 &DL B CLE	* 25 * 16 * 20 * 6 * 24 * 9 * 18 * 8 * 7 * 566 * 12 23 12 0 0 3 11 0 0 1 0 0 4 53 0	Steven Jackson Chris Perry Bobby Engram Plaxico Burress Andre Johnson Limas Sweed Donald Lee Matt Bryant Chicago Bears Eric Mangini Carson Palmer Trent Edwards Drew Stanton Brian Westbrook Jerious Norwood Michael Bush Tim Hightower Anthony Gonzalez Aundrae Allison DeSean Jackson Kellen Winslow Dante Rosario Nate Kaeding Philadelphia Eagles R R R R R R R R R R R R R R R R R R	NR	* 15 * 55 * 0 * 8 * 19 * 1 * 8 * 7 * 95 * -6 0 0 0 0 0 0 0 0 0 1 1 2 0 1 1 1 1 1 1 1 1 1 1 1 1 1
Week 6			Week 8		
Eric Mangini HC Chad Henne QB Trent Edwards QB Carson Palmer QB Michael Bush RB Jerious Norwood RB Chris Perry RB Brian Westbrook RB Limas Sweed WF Aundrae Allison WF Jerry Porter WF Dante Rosario Kellen Winslow TE Nate Kaeding K	38 ARI \$750000 vs DAL 38 STL \$750000 @ WAS 38 STL \$750000 @ WAS 4750000 @ SFO \$750000 @ TAM 5750000 vs MIA \$750000 vs GNB 56 GNB \$500000 @ SEA 57 CHI \$500000 @ SEA 57 CHI \$500000 @ HOU 6 MIA \$1000000 @ HOU 8 BUF \$1000000 @ NYJ 8 CIN \$1000000 @ NYJ 8 CIN \$750000 WS CHI 8 CIN \$750000 WYJ 8 CIN \$750000 WYJ 8 CIN \$750000 WYJ 8 CIN \$750000 WYJ 8 CIN \$750000 WPD 8 CIN \$750000 WPD 8 MIN \$750000 WPD </td <td>* 21 * 5 * 11 * 9 * 16 * 25 * 0 * 0 * 11 * 35 * 12 0 0 0 0 0 0 0 0 0 0 0 0 0 0 0 0 10 51 -6</td> <td>Tim Hightower Brian Westbrook DeSean Jackson Anthony Gonzalez Andre Johnson Plaxico Burress Robert Royal Matt Bryant Matt Bryant Philadelphia Eagles Eric Mangini Drew Stanton Jay Cutler Carson Palmer Michael Bush Jerious Norwood Chris Perry Steven Jackson Limas Sweed Aundrae Allison Bobby Engram Donald Lee Kellen Winslow Nate Kaeding Chicago Bears</td> <td> NR</td> <td>* 12 * 41 * 7 * 2 * 19 * 1 * 11 * 55 * 12 0 0 0 1 5 0 0 0 0 0 0 0 0 0 0 0 0 0 0 0</td>	* 21 * 5 * 11 * 9 * 16 * 25 * 0 * 0 * 11 * 35 * 12 0 0 0 0 0 0 0 0 0 0 0 0 0 0 0 0 10 51 -6	Tim Hightower Brian Westbrook DeSean Jackson Anthony Gonzalez Andre Johnson Plaxico Burress Robert Royal Matt Bryant Matt Bryant Philadelphia Eagles Eric Mangini Drew Stanton Jay Cutler Carson Palmer Michael Bush Jerious Norwood Chris Perry Steven Jackson Limas Sweed Aundrae Allison Bobby Engram Donald Lee Kellen Winslow Nate Kaeding Chicago Bears	NR	* 12 * 41 * 7 * 2 * 19 * 1 * 11 * 55 * 12 0 0 0 1 5 0 0 0 0 0 0 0 0 0 0 0 0 0 0 0



Week 9					Week 11				
Lovie Smith HC Carson Palmer QE Trent Edwards QE Drew Stanton QE Chris Perry RE Jerious Norwood RE Michael Bush RE Bobby Engram WI Anthony Gonzalez WI Aundrae Allison WI Limas Sweed WI Robert Royal TE Donald Lee TE Nate Kaeding K	B PHI B STL B ARI G NYG R NYG R PHI E CLE TAM ST CHI B DET B CIN B DET B CIN B DET B CIN B B DET B CIN B DET B CIN B B DET B CIN B DET B CIN B B DET B CIN B	\$1000000 vs MIA \$750000 @ SEA \$750000 vs ARI \$750000 vs DAL \$750000 @ STA \$750000 @ SEA \$500000 vs BAL \$450000 vs DET \$200000 vs DET \$200000 vs DET \$1000000 vs NYJ \$1000000 vs NYJ \$1000000 vs NYJ \$1000000 vs ATL \$750000 vs ATL \$750000 vs HU \$750000 vs HU \$750000 vs HU \$750000 vs HU \$750000 vs HU \$750000 vs HU \$750000 vs NYE \$750000 vs NYE \$75000 vs NYE \$7500 vs NYE \$7500 vs NYE \$7500 vs NYE \$	* * * * * * * * * * * * * * * * * * *	32 13 2 25 3 12 2 6 11 61 12 0 17 0 1 16 1 2 17 0 0 7 2 0 4 17 0 0 17 0 18 19 19 19 19 19 19 19 19 19 19	Jay Cutler Brian Westbrook Tim Hightower Plaxico Burress Andre Johnson Anthony Gonzalez DeSean Jackson Kellen Winslow Matt Bryant Philadelphia Eagles Lovie Smith Carson Palmer Trent Edwards Drew Stanton Steven Jackson Chris Perry Jerome Harrison Michael Bush Bobby Engram Aundrae Allison Limas Sweed Robert Royal Donald Lee Nate Kaeding Chicago Bears Eric Mangini	QB DEN RB PHI RB ARI WR NYG WR HOU WR IND WR PHI TE CLE K TAM D/ST PHI HC CHI QB CIN QB BUF QB DET RB STL RB CIN RB CLE RB OAK WR MIN WR PIT TE BUF TE GNB K SDG D/ST CHI HC NYJ	\$1000000 @ ATL \$750000 @ CIN \$750000 @ SEA \$750000 @ SEA \$750000 @ SEA \$750000 @ IND \$750000 @ CIN \$500000 @ BUF \$450000 @ GNB \$1000000 @ CIN \$200000 @ GNB \$1000000 W S PHI \$1000000 W S CLE \$1000000 @ CAR \$750000 @ BUF \$750000 @ BUF \$750000 @ BUF \$750000 @ BUF \$750000 W SPHI \$750000 W SPHI \$750000 W SPHI \$750000 W SFO \$750000 W SFO \$750000 W SODG \$400000 VS CLE \$500000 W SCLE \$5000000 W SCLE \$5000000 W SCLE \$500000 W SCLE	* * * * * * * * * * I/R	22 9 5 4 5 3 6 4 13 74 -6 0 20 0 0 27 0 0 27 0 0 27 0 29 1 26 1 26 1 26 1 27 1 27 1 27 1 27 1 27
Week 10					Week 12				
Eric Mangini HC Drew Stanton QE Trent Edwards QE Carson Palmer QE Michael Bush RE Jerome Harrison RE Chris Perry RE Steven Jackson RE Limas Sweed WI Aundrae Allison WI Bobby Engram WI Donald Lee TE Robert Royal TE Matt Bryant K	ARIB PHI PHI INOU RR INOU CLE SDG CNAK BB CIN ST CI	\$1000000 @ CLE \$750000 vs SFO \$750000 vs NYG \$750000 @ PIT \$750000 vs BAL \$750000 vs DEN \$500000 vs KAN \$500000 vs TEN \$700000 vs STL \$1000000 vs STL \$1000000 vs JAC \$1000000 vs GNB \$750000 vs DEN \$750000 vs DEN \$750000 vs GNB \$750000 vs GNB \$750000 @ MIN \$500000 @ MIN \$4500000 vs NYG \$2000000 vs TEN \$18000000	* * * * * * * * * * * * * * * *	84 6 7 14 2 6 7 25 8 44 12 14 8 0 8 5 0 0 0 0 0 0 43 -6	Jay Cutler Tim Hightower Brian Westbrook DeSean Jackson Anthony Gonzalez Andre Johnson Plaxico Burress Kellen Winslow Matt Bryant Chicago Bears Lovie Smith Drew Stanton Trent Edwards Carson Palmer Michael Bush Jerome Harrison Chris Perry Steven Jackson Limas Sweed Aundrae Allison Bobby Engram Donald Lee Robert Royal Nate Kaeding Philadelphia Eagles Eric Mangini	QB DEN RB ARI RB PHI WR PHI WR IND WR HOU WR NYG TE CLE K TAM D/ST CHI HC CHI QB DET QB BUF QB CIN RB OAK RB CLE RB CIN RB STL WR PIT WR MIN WR SEA TE GNB TE BUF K SDG D/ST PHI HC NYJ	\$1000000 vs OAK \$750000 vs NYG \$750000 @ BAL \$750000 @ BAL \$750000 @ CLE \$750000 @ ARI \$500000 vs HOU \$450000 @ STL \$200000 @ STL \$200000 @ STL \$1000000 @ STL \$1000000 @ FIT \$750000 @ DEN \$750000 @ DEN \$750000 vs HOU \$750000 vs CIN \$750000 vs CIN \$750000 vs CIN \$750000 ws WAS \$500000 ws WAS \$500000 ws IND \$500000 @ KAN \$1000000 ws CIN \$750000 WS CIN \$750000 WS WAS \$500000 WS WAS \$500000 WS IND \$500000 @ BAL \$700000 @ BAL \$700000 @ TEN	* * * * * * * * * * * * * * *	10 24 5 5 15 16 0 1 10 88 12 0 47 0 12 4 0 0 -1 0 2 11 6 2



Week 13					Playoff Week 1					
Trent Edwards	QB BUF	\$1000000 vs SFO	*	7	Jay Cutler	QB	DEN	\$1000000 @ CAR	*	17
Brian Westbrook	RB PHI	\$750000 vs ARI	*	50	Brian Westbrook	RB	PHI	\$750000 vs CLE	*	9
Steven Jackson Tim Hightower	RB STL RB ARI	\$750000 vs MIA \$750000 @ PHI	*	14 4	Steven Jackson Tim Hightower	RB RB	STL ARI	\$750000 vs SEA \$750000 vs MIN	*	22 5
Andre Johnson	WR HOU	\$750000 @ PHI \$750000 vs JAC	*	13	Andre Johnson	WR	HOU	\$750000 VS WIIN \$750000 VS TEN	*	36
Anthony Gonzalez	WR IND	\$750000 @ CLE	*	1	Anthony Gonzalez	WR	IND	\$750000 vs DET	*	0
DeSean Jackson	WR PHI	\$750000 vs ARI	*	10	DeSean Jackson	WR	PHI	\$750000 vs CLE	*	4
Kellen Winslow	TE CLE	\$500000 vs IND	*	1	Donald Lee	TE	GNB	\$500000 @ JAC	*	0
Matt Bryant Chicago Bears	K TAM D/ST CHI	\$450000 vs NOR \$500000 @ MIN	*	13 39	Matt Bryant Chicago Bears	K D/ST	TAM CHI	\$450000 @ ATL \$500000 vs NOR	*	4 71
Eric Mangini	HC NYJ	\$700000 vs DEN	*	-6	Eric Mangini	HC	NYJ	\$700000 vs BUF	*	12
Carson Palmer	QB CIN	\$1000000 vs BAL	I/R	0	Carson Palmer	QB	CIN	\$1000000 vs WAS	I/R	0
Jay Cutler	QB DEN	\$1000000 @ NYJ		46	Trent Edwards	QB	BUF	\$1000000 @ NYJ		0
Drew Stanton Chris Perry	QB DET RB CIN	\$1000000 vs TEN \$750000 vs BAL		0 1	Drew Stanton Chris Perry	QB RB	DET CIN	\$1000000 @ IND \$750000 vs WAS		0 0
Jerome Harrison	RB CLE	\$750000 VS BAL \$750000 VS IND		0	Jerome Harrison	RB	CLE	\$750000 VS WAS \$750000 @ PHI		0
Michael Bush	RB OAK	\$750000 vs KAN		0	Michael Bush	RB	OAK	\$750000 vs NWE		Ö
Bobby Engram	WR SEA	\$750000 @ DAL		4	Bobby Engram	WR	SEA	\$750000 @ STL		4
Plaxico Burress	WR NYG WR SDG	\$750000 @ WAS \$750000 vs ATL	I/R	0 5	Plaxico Burress	WR WR	NYG IND	\$750000 @ DAL \$750000 vs DET	I/R	0 2
Malcom Floyd Domenik Hixon	WR SDG WR NYG	\$750000 VS ATE \$750000 @ WAS		5 7	Marvin Harrison Domenik Hixon	WR	NYG	\$750000 VS DE1 \$750000 @ DAL		6
Limas Sweed	WR PIT	\$750000 @ W/\C		0	Limas Sweed	WR	PIT	\$750000 @ BAL		0
Robert Royal	TE BUF	\$400000 vs SFO		0	Robert Royal	TE	BUF	\$400000 @ NYJ		0
Donald Lee	TE GNB	\$500000 vs CAR		9	Kellen Winslow	TE	CLE	\$500000 @ PHI		0
Nate Kaeding Philadelphia Eagles	K SDG D/ST PHI	\$500000 vs ATL \$500000 vs ARI		1 50	Nate Kaeding Philadelphia Eagles	K D/ST	SDG PHI	\$500000 @ KAN \$500000 vs CLE		4 46
Lovie Smith	HC CHI	\$200000 @ MIN		-6	Lovie Smith	HC	CHI	\$200000 vs NOR		12
		\$18750000						\$18750000		
Week 14					Playoff Week 2					
Week 14 Jay Cutler	QB DEN	\$1000000 vs KAN	*	43	Playoff Week 2 Jay Cutler	QB	DEN	\$1000000 vs BUF	*	50
Jay Cutler Tim Hightower	RB ARI	\$750000 vs STL	*	15	Jay Cutler Tim Hightower	RB	ARI	\$750000 @ NWE	*	4
Jay Cutler Tim Hightower Steven Jackson	RB ARI RB STL	\$750000 vs STL \$750000 @ ARI	* * * *	15 9	Jay Cutler Tim Hightower Steven Jackson	RB RB	ARI STL	\$750000 @ NWE \$750000 vs SFO	* * *	4 22
Jay Cutler Tim Hightower Steven Jackson Brian Westbrook	RB ARI RB STL RB PHI	\$750000 vs STL \$750000 @ ARI \$750000 @ NYG	* * * *	15 9 43	Jay Cutler Tim Hightower Steven Jackson Brian Westbrook	RB RB RB	ARI STL PHI	\$750000 @ NWE \$750000 vs SFO \$750000 @ WAS	* * * * * * *	4 22 13
Jay Cutler Tim Hightower Steven Jackson	RB ARI RB STL	\$750000 vs STL \$750000 @ ARI	* * * * *	15 9	Jay Cutler Tim Hightower Steven Jackson	RB RB	ARI STL	\$750000 @ NWE \$750000 vs SFO	* * * * * *	4 22
Jay Cutler Tim Hightower Steven Jackson Brian Westbrook DeSean Jackson Anthony Gonzalez Andre Johnson	RB ARI RB STL RB PHI WR PHI WR IND WR HOU	\$750000 vs STL \$750000 @ ARI \$750000 @ NYG \$750000 @ NYG \$750000 vs CIN \$750000 @ GNB	* * * * * * *	15 9 43 0 8 13	Jay Cutler Tim Hightower Steven Jackson Brian Westbrook DeSean Jackson Anthony Gonzalez Andre Johnson	RB RB RB WR WR	ARI STL PHI PHI IND HOU	\$750000 @ NWE \$750000 vs SFO \$750000 @ WAS \$750000 @ WAS \$750000 @ JAC \$750000 @ OAK	* * * * * * * * * * * * * * * * * * * *	4 22 13 1 3
Jay Cutler Tim Hightower Steven Jackson Brian Westbrook DeSean Jackson Anthony Gonzalez Andre Johnson Donald Lee	RB ARI RB STL RB PHI WR PHI WR IND WR HOU TE GNB	\$750000 vs STL \$750000 @ ARI \$750000 @ NYG \$750000 ws CIN \$750000 ws CIN \$750000 ws HOU	* * * * * * *	15 9 43 0 8 13	Jay Cutler Tim Hightower Steven Jackson Brian Westbrook DeSean Jackson Anthony Gonzalez Andre Johnson Donald Lee	RB RB RB WR WR TE	ARI STL PHI PHI IND HOU GNB	\$750000 @ NWE \$750000 vs SFO \$750000 @ WAS \$750000 @ WAS \$750000 @ JAC \$750000 @ OAK \$500000 @ CHI	* * * * * * * *	4 22 13 1 3 1 0
Jay Cutler Tim Hightower Steven Jackson Brian Westbrook DeSean Jackson Anthony Gonzalez Andre Johnson Donald Lee Matt Bryant	RB ARI RB STL RB PHI WR PHI WR IND WR HOU TE GNB K TAM	\$750000 vs STL \$750000 @ ARI \$750000 @ NYG \$750000 @ NYG \$750000 @ CAR \$500000 vs HOU \$450000 @ CAR	* * * * * * * * *	15 9 43 0 8 13 10	Jay Cutler Tim Hightower Steven Jackson Brian Westbrook DeSean Jackson Anthony Gonzalez Andre Johnson Donald Lee Matt Bryant	RB RB RB WR WR TE K	ARI STL PHI PHI IND HOU GNB TAM	\$750000 @ NWE \$750000 vs SFO \$750000 @ WAS \$750000 @ WAS \$750000 @ JAC \$750000 @ OAK \$500000 @ CHI \$450000 vs SDG	* * * * * * * * * * *	4 22 13 1 3 1 0 8
Jay Cutler Tim Hightower Steven Jackson Brian Westbrook DeSean Jackson Anthony Gonzalez Andre Johnson Donald Lee	RB ARI RB STL RB PHI WR PHI WR IND WR HOU TE GNB	\$750000 vs STL \$750000 @ ARI \$750000 @ NYG \$750000 ws CIN \$750000 ws CIN \$750000 ws HOU		15 9 43 0 8 13	Jay Cutler Tim Hightower Steven Jackson Brian Westbrook DeSean Jackson Anthony Gonzalez Andre Johnson Donald Lee	RB RB RB WR WR TE	ARI STL PHI PHI IND HOU GNB TAM	\$750000 @ NWE \$750000 vs SFO \$750000 @ WAS \$750000 @ WAS \$750000 @ JAC \$750000 @ OAK \$500000 @ CHI	* * * * * * * * * * * * * * * * * * * *	4 22 13 1 3 1 0
Jay Cutler Tim Hightower Steven Jackson Brian Westbrook DeSean Jackson Anthony Gonzalez Andre Johnson Donald Lee Matt Bryant Chicago Bears Eric Mangini Drew Stanton	RB ARI RB STL RB PHI WR PHI WR IND WR HOU TE GNB K TAM D/ST CHI HC NYJ QB DET	\$750000 vs STL \$750000 @ ARI \$750000 @ NYG \$750000 ws CIN \$750000 ws CIN \$750000 ws HOU \$450000 ws HOU \$450000 ws JAC \$700000 @ SFO \$1000000 vs MIN		15 9 43 0 8 13 10 1 60 -6	Jay Cutler Tim Hightower Steven Jackson Brian Westbrook DeSean Jackson Anthony Gonzalez Andre Johnson Donald Lee Matt Bryant Chicago Bears Eric Mangini Trent Edwards	RB RB RB WR WR TE K D/ST HC QB	ARI STL PHI PHI IND HOU GNB TAM CHI NYJ BUF	\$750000 @ NWE \$750000 vs SFO \$750000 @ WAS \$750000 @ JAC \$750000 @ OAK \$500000 @ CHI \$450000 vs SDG \$500000 vs GNB \$700000 @ SEA \$1000000 @ DEN	* * * * * * * * * * * * * * * * * * * *	4 22 13 1 3 1 0 8 43 -6 22
Jay Cutler Tim Hightower Steven Jackson Brian Westbrook DeSean Jackson Anthony Gonzalez Andre Johnson Donald Lee Matt Bryant Chicago Bears Eric Mangini Drew Stanton Trent Edwards	RB ARI RB STL RB PHI WR PHI WR IND WR HOU TE GNB K TAM D/ST CHI HC NYJ QB DET QB BUF	\$750000 vs STL \$750000 @ ARI \$750000 @ NYG \$750000 ws CIN \$750000 ws GNB \$500000 vs HOU \$450000 @ CAR \$500000 vs JAC \$700000 @ SFO \$1000000 vs MIN \$1000000 vs MIA	*	15 9 43 0 8 13 10 1 60 -6 0	Jay Cutler Tim Hightower Steven Jackson Brian Westbrook DeSean Jackson Anthony Gonzalez Andre Johnson Donald Lee Matt Bryant Chicago Bears Eric Mangini Trent Edwards Vince Young	RB RB WR WR WR TE K D/ST HC QB QB	ARI STL PHI PHI IND HOU GNB TAM CHI NYJ BUF TEN	\$750000 @ NWE \$750000 vs SFO \$750000 @ WAS \$750000 @ JAC \$750000 @ OAK \$500000 @ CHI \$450000 vs SDG \$500000 vs GNB \$700000 @ SEA \$1000000 @ DEN \$1000000 vs PIT	*	4 22 13 1 3 1 0 8 43 -6 22 0
Jay Cutler Tim Hightower Steven Jackson Brian Westbrook DeSean Jackson Anthony Gonzalez Andre Johnson Donald Lee Matt Bryant Chicago Bears Eric Mangini Drew Stanton Trent Edwards Carson Palmer	RB ARI RB STL RB PHI WR IND WR HOU TE GNB K TAM D/ST CHI HC NYJ QB DET QB BUF QB CIN	\$750000 vs STL \$750000 @ ARI \$750000 @ NYG \$750000 @ NYG \$750000 vs CIN \$750000 @ GNB \$500000 vs HOU \$450000 @ SFO \$700000 @ SFO \$1000000 vs MIN \$1000000 vs MIA \$1000000 @ IND		15 9 43 0 8 13 10 1 60 -6 0	Jay Cutler Tim Hightower Steven Jackson Brian Westbrook DeSean Jackson Anthony Gonzalez Andre Johnson Donald Lee Matt Bryant Chicago Bears Eric Mangini Trent Edwards Vince Young Carson Palmer	RB RB RB WR WR TE K D/ST HC QB QB	ARI STL PHI IND HOU GNB TAM CHI NYJ BUF TEN CIN	\$750000 @ NWE \$750000 vs SFO \$750000 @ WAS \$750000 @ WAS \$750000 @ JAC \$750000 @ CHI \$450000 vs SDG \$500000 vs GNB \$700000 @ SEA \$1000000 @ DEN \$1000000 vs PIT \$1000000 @ CLE	* * * * * * * * * *	4 22 13 1 3 1 0 8 43 -6 22 0
Jay Cutler Tim Hightower Steven Jackson Brian Westbrook DeSean Jackson Anthony Gonzalez Andre Johnson Donald Lee Matt Bryant Chicago Bears Eric Mangini Drew Stanton Trent Edwards Carson Palmer Michael Bush	RB ARI RB STL RB PHI WR IND WR HOU TE GNB K TAM D/ST CHI HC NYJ QB DET QB BUF QB CIN RB OAK	\$750000 vs STL \$750000 @ ARI \$750000 @ NYG \$750000 @ NYG \$750000 vs CIN \$750000 @ GNB \$500000 vs HOU \$450000 @ CAR \$500000 vs JAC \$700000 @ SFO \$1000000 vs MIN \$1000000 @ IND \$750000 @ SDG	*	15 9 43 0 8 13 10 1 60 -6 0	Jay Cutler Tim Hightower Steven Jackson Brian Westbrook DeSean Jackson Anthony Gonzalez Andre Johnson Donald Lee Matt Bryant Chicago Bears Eric Mangini Trent Edwards Vince Young Carson Palmer Michael Bush	RB RB RB WR WR TE K D/ST HC QB QB RB	ARI STL PHI PHI IND HOU GNB TAM CHI NYJ BUF TEN	\$750000 @ NWE \$750000 vs SFO \$750000 @ WAS \$750000 @ WAS \$750000 @ OAK \$500000 vs SDG \$500000 vs GNB \$700000 @ SEA \$1000000 @ DEN \$1000000 @ DEN \$1000000 @ CLE \$750000 vs HOU	*	4 22 13 1 3 1 0 8 43 -6 22 0 0
Jay Cutler Tim Hightower Steven Jackson Brian Westbrook DeSean Jackson Anthony Gonzalez Andre Johnson Donald Lee Matt Bryant Chicago Bears Eric Mangini Drew Stanton Trent Edwards Carson Palmer	RB ARI RB STL RB PHI WR PHI WR IND WR HOU TE GNB K TAM D/ST CHI HC NYJ QB DET QB BUF QB CIN RB OAK RB CLE RB CIN	\$750000 vs STL \$750000 @ ARI \$750000 @ NYG \$750000 ws CIN \$750000 ws CIN \$750000 ws HOU \$450000 ws HOU \$450000 ws JAC \$700000 ws MIN \$1000000 vs MIN \$1000000 ws MIA \$1000000 @ SDG \$750000 @ SDG \$750000 @ SDG \$750000 @ IND	*	15 9 43 0 8 13 10 1 60 -6 0 0	Jay Cutler Tim Hightower Steven Jackson Brian Westbrook DeSean Jackson Anthony Gonzalez Andre Johnson Donald Lee Matt Bryant Chicago Bears Eric Mangini Trent Edwards Vince Young Carson Palmer Michael Bush Fred Jackson Chris Perry	RB RB RB WR WR TE K D/ST HC QB QB RB RB RB	ARI STL PHI PHI IND HOU GNB TAM CHI NYJ BUF TEN OAK BUF CIN	\$750000 @ NWE \$750000 vs SFO \$750000 @ WAS \$750000 @ WAS \$750000 @ OAK \$500000 @ CHI \$450000 vs SDG \$500000 @ SEA \$1000000 @ DEN \$1000000 ws PIT \$1000000 @ CLE \$7500000 @ DEN \$750000 @ DEN \$750000 @ CLE	*	4 22 13 1 3 1 0 8 43 -6 22 0 0 0
Jay Cutler Tim Hightower Steven Jackson Brian Westbrook DeSean Jackson Anthony Gonzalez Andre Johnson Donald Lee Matt Bryant Chicago Bears Eric Mangini Drew Stanton Trent Edwards Carson Palmer Michael Bush Jerome Harrison Chris Perry Limas Sweed	RB ARI RB STL RB PHI WR PHI WR IND WR HOU TE GNB K TAM D/ST CHI HC NYJ QB DET QB BUF QB CIN RB OAK RB CLE RB CIN WR PIT	\$750000 vs STL \$750000 @ ARI \$750000 @ NYG \$750000 @ NYG \$750000 vs CIN \$750000 @ GNB \$500000 vs HOU \$450000 @ SFO \$1000000 vs MIN \$1000000 vs MIA \$1000000 @ IND \$750000 @ SDG \$750000 @ TEN \$750000 @ IND	*	15 9 43 0 8 13 10 1 60 -6 0 0 0	Jay Cutler Tim Hightower Steven Jackson Brian Westbrook DeSean Jackson Anthony Gonzalez Andre Johnson Donald Lee Matt Bryant Chicago Bears Eric Mangini Trent Edwards Vince Young Carson Palmer Michael Bush Fred Jackson Chris Perry Limas Sweed	RB RB RB WR WR TE K D/ST HC QB RB RB RB RR RR WR	ARI STL PHI PHI IND GNB TAM CHI NYJ BUF TEN CIAK BUF CIN PIT	\$750000 @ NWE \$750000 vs SFO \$750000 @ WAS \$750000 @ WAS \$750000 @ OAK \$500000 @ CHI \$450000 vs SDG \$500000 ws GNB \$700000 @ DEN \$1000000 vs PIT \$1000000 vs HOU \$750000 ws HOU \$750000 @ DEN \$750000 @ DEN \$750000 @ DEN	*	4 22 13 1 3 1 0 8 43 -6 22 0 0 0 19 0
Jay Cutler Tim Hightower Steven Jackson Brian Westbrook DeSean Jackson Anthony Gonzalez Andre Johnson Donald Lee Matt Bryant Chicago Bears Eric Mangini Drew Stanton Trent Edwards Carson Palmer Michael Bush Jerome Harrison Chris Perry Limas Sweed Domenik Hixon	RB ARI RB STL RB PHI WR IND WR HOU TE GNB K TAM D/ST CHI HC NYJ QB DET QB BUF QB CIN RB OAK RB CLE RB CIN WR PIT WR NYG	\$750000 vs STL \$750000 @ ARI \$750000 @ NYG \$750000 @ NYG \$750000 vs CIN \$750000 @ GNB \$500000 vs HOU \$450000 @ CAR \$500000 vs MIN \$1000000 vs MIN \$1000000 @ SFO \$1000000 @ SPO \$750000 @ SDG \$750000 @ TEN \$750000 ws DAL \$750000 vs DAL \$750000 vs PHI	*	15 9 43 0 8 13 10 1 60 -6 0 0 0 0 0 3	Jay Cutler Tim Hightower Steven Jackson Brian Westbrook DeSean Jackson Anthony Gonzalez Andre Johnson Donald Lee Matt Bryant Chicago Bears Eric Mangini Trent Edwards Vince Young Carson Palmer Michael Bush Fred Jackson Chris Perry Limas Sweed Domenik Hixon	RB RB RWR WRR TE K D/CB QB BB RRB RWR RRB RWR	ARI STL PHI IND HOU GNB TAM CHI NYJ BUF TEN CIN OAK BUF CIT NYG	\$750000 @ NWE \$750000 vs SFO \$750000 @ WAS \$750000 @ JAC \$750000 @ OAK \$500000 ws SDG \$500000 vs GNB \$700000 @ SEA \$1000000 ws PIT \$1000000 ws PIT \$1000000 ws HOU \$750000 @ CLE \$750000 @ CLE \$750000 @ CLE \$750000 @ CLE \$750000 ws CAR	*	4 22 13 1 3 1 0 8 43 -6 22 0 0 0 19 0 9
Jay Cutler Tim Hightower Steven Jackson Brian Westbrook DeSean Jackson Anthony Gonzalez Andre Johnson Donald Lee Matt Bryant Chicago Bears Eric Mangini Drew Stanton Trent Edwards Carson Palmer Michael Bush Jerome Harrison Chris Perry Limas Sweed Domenik Hixon Marvin Harrison	RB ARI RB STL RB PHI WR IND WR HOU TE GNB K TAM D/ST CHI HC NYJ QB DET QB BUF QB CIN RB OAK RB CLE RB CIN WR PIT WR NYG WR IND	\$750000 vs STL \$750000 @ ARI \$750000 @ NYG \$750000 @ NYG \$750000 vs CIN \$750000 @ GNB \$500000 vs HOU \$450000 @ CAR \$500000 vs JAC \$700000 @ SFO \$1000000 vs MIN \$1000000 vs MIA \$1000000 @ SDG \$750000 @ SDG \$750000 @ IND \$750000 ws DAL \$750000 vs PHI \$750000 vs CIN	* I/R	15 9 43 0 8 13 10 1 60 -6 0 0 0 0 1 0 3 13	Jay Cutler Tim Hightower Steven Jackson Brian Westbrook DeSean Jackson Anthony Gonzalez Andre Johnson Donald Lee Matt Bryant Chicago Bears Eric Mangini Trent Edwards Vince Young Carson Palmer Michael Bush Fred Jackson Chris Perry Limas Sweed Domenik Hixon Mark Clayton	RB RB RB WR WR TE K D/ST HC QB RB RB RB WR WR WR	ARI STL PHI IND HOU GNB TAM CHI NYJ BUF CIN OAK BUF CIN PIT NYG BAL	\$750000 @ NWE \$750000 vs SFO \$750000 @ WAS \$750000 @ WAS \$750000 @ OAK \$500000 @ CHI \$450000 vs SDG \$500000 @ SEA \$1000000 @ DEN \$1000000 @ DEN \$1000000 vs PIT \$1000000 vs HOU \$750000 @ DEN \$750000 @ CLE \$750000 @ CLE \$750000 @ TEN \$750000 vs CAR \$750000 @ DAL	* I/R	4 22 13 1 3 1 0 8 43 -6 22 0 0 0 19 0 9 3
Jay Cutler Tim Hightower Steven Jackson Brian Westbrook DeSean Jackson Anthony Gonzalez Andre Johnson Donald Lee Matt Bryant Chicago Bears Eric Mangini Drew Stanton Trent Edwards Carson Palmer Michael Bush Jerome Harrison Chris Perry Limas Sweed Domenik Hixon	RB ARI RB STL RB PHI WR IND WR HOU TE GNB K TAM D/ST CHI HC NYJ QB DET QB BUF QB CIN RB OAK RB CLE RB CIN WR PIT WR NYG	\$750000 vs STL \$750000 @ ARI \$750000 @ NYG \$750000 @ NYG \$750000 vs CIN \$750000 @ GNB \$500000 vs HOU \$450000 @ CAR \$500000 vs MIN \$1000000 vs MIN \$1000000 @ SFO \$1000000 @ SPO \$750000 @ SDG \$750000 @ TEN \$750000 ws DAL \$750000 vs DAL \$750000 vs PHI	*	15 9 43 0 8 13 10 1 60 -6 0 0 0 0 0 3	Jay Cutler Tim Hightower Steven Jackson Brian Westbrook DeSean Jackson Anthony Gonzalez Andre Johnson Donald Lee Matt Bryant Chicago Bears Eric Mangini Trent Edwards Vince Young Carson Palmer Michael Bush Fred Jackson Chris Perry Limas Sweed Domenik Hixon	RB RB RWR WRR TE K D/CB QB BB RRB RWR RRB RWR	ARI STL PHI IND HOU GNB TAM CHI NYJ BUF TEN CIN OAK BUF CIT NYG	\$750000 @ NWE \$750000 vs SFO \$750000 @ WAS \$750000 @ JAC \$750000 @ OAK \$500000 ws SDG \$500000 vs GNB \$700000 @ SEA \$1000000 ws PIT \$1000000 ws PIT \$1000000 ws HOU \$750000 @ CLE \$750000 @ CLE \$750000 @ CLE \$750000 @ CLE \$750000 ws CAR	*	4 22 13 1 3 1 0 8 43 -6 22 0 0 0 19 0 9
Jay Cutler Tim Hightower Steven Jackson Brian Westbrook DeSean Jackson Anthony Gonzalez Andre Johnson Donald Lee Matt Bryant Chicago Bears Eric Mangini Drew Stanton Trent Edwards Carson Palmer Michael Bush Jerome Harrison Chris Perry Limas Sweed Domenik Hixon Marvin Harrison Plaxico Burress Bobby Engram Kellen Winslow	RB ARI RB STL RB PHI WR IND WR HOU TE GNB K TAM D/ST CHI HC NYJ QB DET QB BUF QB CIN RB OAK RB CLE RB CIN WR PIT WR NYG WR NYG WR NYG WR SEA TE CLE	\$750000 vs STL \$750000 @ ARI \$750000 @ NYG \$750000 @ NYG \$750000 vs CIN \$750000 @ GNB \$500000 vs HOU \$450000 @ SFO \$1000000 vs MIN \$1000000 vs MIN \$1000000 @ SFO \$1000000 @ SFO \$1000000 @ SFO \$1000000 @ SFO \$1000000 @ SFO \$1000000 @ SPO \$750000 @ SPG \$750000 @ SPG \$750000 WS PHI \$750000 vs PHI \$750000 vs PHI \$750000 vs PHI \$750000 vs PHI \$750000 vs NWE \$500000 @ TEN	* I/R	15 9 43 0 8 13 10 1 60 -6 0 0 0 0 0 1 0 3 13 13 14 15 16 16 16 16 16 16 16 16 16 16	Jay Cutler Tim Hightower Steven Jackson Brian Westbrook DeSean Jackson Anthony Gonzalez Andre Johnson Donald Lee Matt Bryant Chicago Bears Eric Mangini Trent Edwards Vince Young Carson Palmer Michael Bush Fred Jackson Chris Perry Limas Sweed Domenik Hixon Mark Clayton Marvin Harrison Plaxico Burress Bobby Engram	RB RB RWR WR L K D'C L C C C C C C C C C C C C C C C C C C	ARI STL PHI PHI HOU GNB TCH NYJ BUF TCIN OAK BUF NYG BAL INYG BAL INYG SEA	\$750000 @ NWE \$750000 vs SFO \$750000 @ WAS \$750000 @ WAS \$750000 @ JAC \$750000 @ CHI \$450000 vs SDG \$500000 vs GNB \$700000 @ DEN \$1000000 vs PIT \$1000000 @ DEN \$750000 @ DEN \$750000 @ CLE \$750000 @ DEN \$750000 @ JAC \$750000 vs CAR \$750000 vs CAR \$750000 vs CAR \$750000 vs CAR	* I/R I/R	4 22 13 1 3 1 0 8 43 -6 22 0 0 0 19 0 9 3 0 0 6
Jay Cutler Tim Hightower Steven Jackson Brian Westbrook DeSean Jackson Anthony Gonzalez Andre Johnson Donald Lee Matt Bryant Chicago Bears Eric Mangini Drew Stanton Trent Edwards Carson Palmer Michael Bush Jerome Harrison Chris Perry Limas Sweed Domenik Hixon Marvin Harrison Plaxico Burress Bobby Engram Kellen Winslow Robert Royal	RB ARI RB STL RB PHI WR IND WR HOU TE GNB K CHI HC NYJ QB DET QB BUF QB CIN RB OAK RB CLE RB CIN WR NYG WR IND WR NYG WR SEA TE CLE TE BUF	\$750000 vs STL \$750000 @ ARI \$750000 @ NYG \$750000 @ NYG \$750000 vs CIN \$750000 @ GNB \$500000 vs HOU \$450000 @ CAR \$500000 vs MIA \$1000000 vs MIA \$1000000 @ SFO \$1000000 @ IND \$750000 @ SDG \$750000 @ IND \$750000 vs DAL \$750000 vs DAL \$750000 vs PHI \$750000 vs PHI \$750000 vs NWE \$500000 @ TEN \$750000 vs NWE \$500000 vs NWE \$500000 @ TEN	* I/R	15 9 43 0 8 13 10 1 60 -6 0 0 0 0 1 0 3 13 13 0 0 0 0 0 0 0 0 0 0 0 0 0	Jay Cutler Tim Hightower Steven Jackson Brian Westbrook DeSean Jackson Anthony Gonzalez Andre Johnson Donald Lee Matt Bryant Chicago Bears Eric Mangini Trent Edwards Vince Young Carson Palmer Michael Bush Fred Jackson Chris Perry Limas Sweed Domenik Hixon Mark Clayton Marvin Harrison Plaxico Burress Bobby Engram Kellen Winslow	RB RB RB WR WR TE K D/C QB RB RB WR WR WR WR WR TE	ARI STL PHI PIND UGNB TAHI NUT BUF TEIN COAK PIY G BEND G SEA SCLE	\$750000 @ NWE \$750000 vs SFO \$750000 @ WAS \$750000 @ WAS \$750000 @ OAK \$500000 vs SDG \$500000 vs SDG \$500000 @ SEA \$1000000 @ DEN \$1000000 @ DEN \$1000000 @ CLE \$750000 @ DEN \$750000 @ CLE \$750000 @ CLE \$750000 WS CAR \$750000 WS CAR \$750000 WS CAR \$750000 WS CAR \$750000 vs CAR \$750000 vs CAR \$750000 vs CAR \$750000 vs CAR	* I/R I/R	4 22 13 1 0 8 43 -6 22 0 0 0 19 0 0 9 3 0 0 0
Jay Cutler Tim Hightower Steven Jackson Brian Westbrook DeSean Jackson Anthony Gonzalez Andre Johnson Donald Lee Matt Bryant Chicago Bears Eric Mangini Drew Stanton Trent Edwards Carson Palmer Michael Bush Jerome Harrison Chris Perry Limas Sweed Domenik Hixon Marvin Harrison Plaxico Burress Bobby Engram Kellen Winslow Robert Royal Nate Kaeding	RB ARI RB STL RB PHI WR IND WR HOU TE GNB K TAM D/ST CHI HC NYJ QB DET QB SUN RB OAK RB CLE RB CIN WR PIT WR NYG WR IND WR NYG WR SEA TE CLE TE BUF K SDG	\$750000 vs STL \$750000 @ ARI \$750000 @ NYG \$750000 ws CIN \$750000 ws CIN \$750000 ws CIN \$500000 vs HOU \$450000 @ CAR \$500000 vs JAC \$700000 @ SFO \$1000000 vs MIN \$1000000 ws MIN \$1000000 @ IND \$750000 @ IND \$750000 ws DAL \$750000 vs PHI \$750000 vs PHI \$750000 vs PHI \$750000 vs PHI \$750000 vs NWE \$500000 ws NWE \$500000 ws MIA \$500000 vs MIA	* I/R	15 9 43 0 8 13 10 1 60 -6 0 0 0 0 1 0 3 13 13 0 0 1 0 0 0 0 1 0 0 0 0 0 0 0 0 0 0 0 0 0	Jay Cutler Tim Hightower Steven Jackson Brian Westbrook DeSean Jackson Anthony Gonzalez Andre Johnson Donald Lee Matt Bryant Chicago Bears Eric Mangini Trent Edwards Vince Young Carson Palmer Michael Bush Fred Jackson Chris Perry Limas Sweed Domenik Hixon Mark Clayton Marvin Harrison Plaxico Burress Bobby Engram Kellen Winslow Robert Royal	RB RB RWR WR L K DIC H QB B B B RWR WR	ARI STL PHI PHOUGEN TAHI NOU GRAN CNYJ BUEN COAU PIY SELE NYA SCLE BUF	\$750000 @ NWE \$750000 vs SFO \$750000 @ WAS \$750000 @ WAS \$750000 @ OAK \$500000 @ CHI \$450000 vs SDG \$500000 vs SGNB \$700000 @ SEA \$1000000 ws PIT \$1000000 vs PIT \$1000000 vs HOU \$750000 @ CLE \$750000 @ TEN \$750000 ws CAR \$750000 ws CAR \$750000 ws CAR \$750000 vs CAR	* I/R I/R	4 22 13 1 0 8 43 -6 22 0 0 0 19 0 0 9 3 0 0 0 0
Jay Cutler Tim Hightower Steven Jackson Brian Westbrook DeSean Jackson Anthony Gonzalez Andre Johnson Donald Lee Matt Bryant Chicago Bears Eric Mangini Drew Stanton Trent Edwards Carson Palmer Michael Bush Jerome Harrison Chris Perry Limas Sweed Domenik Hixon Marvin Harrison Plaxico Burress Bobby Engram Kellen Winslow Robert Royal	RB ARI RB STL RB PHI WR IND WR HOU TE GNB K CHI HC NYJ QB DET QB BUF QB CIN RB OAK RB CLE RB CIN WR NYG WR IND WR NYG WR SEA TE CLE TE BUF	\$750000 vs STL \$750000 @ ARI \$750000 @ NYG \$750000 @ NYG \$750000 vs CIN \$750000 @ GNB \$500000 vs HOU \$450000 @ CAR \$500000 vs MIA \$1000000 vs MIA \$1000000 @ SFO \$1000000 @ IND \$750000 @ SDG \$750000 @ IND \$750000 vs DAL \$750000 vs DAL \$750000 vs PHI \$750000 vs PHI \$750000 vs NWE \$500000 @ TEN \$750000 vs NWE \$500000 vs NWE \$500000 @ TEN	* I/R	15 9 43 0 8 13 10 1 60 -6 0 0 0 0 1 0 3 13 13 0 0 0 0 0 0 0 0 0 0 0 0 0	Jay Cutler Tim Hightower Steven Jackson Brian Westbrook DeSean Jackson Anthony Gonzalez Andre Johnson Donald Lee Matt Bryant Chicago Bears Eric Mangini Trent Edwards Vince Young Carson Palmer Michael Bush Fred Jackson Chris Perry Limas Sweed Domenik Hixon Mark Clayton Marvin Harrison Plaxico Burress Bobby Engram Kellen Winslow	RB RB RR WR TE K D/C QB RB RB RW WR WR WR RB WWR WR RB WWR WR	ARI STL PHI PHI IND HOU GNB TAM CNYJ BUF TEN CINK BUN NYG BINYG SEA CLUF SDG	\$750000 @ NWE \$750000 vs SFO \$750000 @ WAS \$750000 @ WAS \$750000 @ OAK \$500000 vs SDG \$500000 vs SDG \$500000 @ SEA \$1000000 @ DEN \$1000000 @ DEN \$1000000 @ CLE \$750000 @ DEN \$750000 @ CLE \$750000 @ CLE \$750000 WS CAR \$750000 WS CAR \$750000 WS CAR \$750000 WS CAR \$750000 vs CAR \$750000 vs CAR \$750000 vs CAR \$750000 vs CAR	* I/R I/R	4 22 13 1 0 8 43 -6 22 0 0 0 19 0 0 9 3 0 0 0
Jay Cutler Tim Hightower Steven Jackson Brian Westbrook DeSean Jackson Anthony Gonzalez Andre Johnson Donald Lee Matt Bryant Chicago Bears Eric Mangini Drew Stanton Trent Edwards Carson Palmer Michael Bush Jerome Harrison Chris Perry Limas Sweed Domenik Hixon Marvin Harrison Plaxico Burress Bobby Engram Kellen Winslow Robert Royal Nate Kaeding Philadelphia Eagles	RB ARI RB STL RB PHI WR PHI WR IND WR HOU TE GNB K TAM D/ST CHI HC NYJ QB DET QB BUF QB CIN RB OAK RB CLE RB CIN WR PIT WR NYG WR NYG WR NYG WR SEA TE CLE TE BUF K SDG D/ST PHI	\$750000 vs STL \$750000 @ ARI \$750000 @ NYG \$750000 @ NYG \$750000 vs CIN \$750000 ws CIN \$500000 vs HOU \$450000 @ SFO \$1000000 vs MIN \$1000000 vs MIN \$1000000 ws MIA \$1000000 @ IND \$750000 @ IND \$750000 ws DAL \$750000 vs PHI \$750000 vs PHI \$750000 vs PHI \$750000 vs NWE \$500000 ws MIA \$500000 ws NWE \$500000 ws MIA \$500000 vs MIA \$500000 ws MIA \$500000 ws MIA \$500000 ws MIA \$500000 ws MIA \$500000 ws MIA	* I/R	15 9 43 0 8 13 10 1 60 -6 0 0 0 0 0 3 13 0 2 0 0 1 1 1 1 1 1 1 1 1 1 1 1 1	Jay Cutler Tim Hightower Steven Jackson Brian Westbrook DeSean Jackson Anthony Gonzalez Andre Johnson Donald Lee Matt Bryant Chicago Bears Eric Mangini Trent Edwards Vince Young Carson Palmer Michael Bush Fred Jackson Chris Perry Limas Sweed Domenik Hixon Mark Clayton Marvin Harrison Plaxico Burress Bobby Engram Kellen Winslow Robert Royal Nate Kaeding	RB RB RWR WR L K D C QB BB BB RWR WR WR L C QB BB BB WR WR WR WR L L C C C C C C C C C C C C C C C C C	ARI STLI PHI DUB GNAM CHI STEIN AK BUS PIT GALI NYSEA BINYSEA SCLIF SDG	\$750000 @ NWE \$750000 ws SFO \$750000 @ WAS \$750000 @ WAS \$750000 @ OAK \$500000 @ CHI \$450000 ws SDG \$500000 ws GNB \$700000 @ SEA \$1000000 ws PIT \$1000000 ws PIT \$1000000 ws PIT \$1000000 ws CLE \$750000 @ CLE \$750000 @ CLE \$750000 @ TEN \$750000 ws CAR \$750000 ws CAR	* I/R I/R	4 22 13 1 3 1 0 8 43 -6 22 0 0 0 19 0 0 9 3 0 0 6 0 0 0 0 0 0 0 0 0 0 0 0 0 0 0 0



Oakland M-203 Killaz

Playoff Week 3

Jay Cutler	QB	DEN	\$1000000	@ SDG	*	35
Brian Westbrook	RB	PHI	\$750000	vs DAL	*	5
Steven Jackson	RB	STL	\$750000	@ ATL	*	52
Tim Hightower	RB	ARI	\$750000	vs SEA	*	0
Andre Johnson	WR	HOU	\$750000	vs CHI	*	31
Mark Clayton	WR	BAL	\$750000	vs JAC	*	17
DeSean Jackson	WR	PHI	\$750000	vs DAL	*	4
Donald Lee	TE	GNB	\$500000	vs DET	*	2
Nate Kaeding	K	SDG	\$500000	vs DEN	*	10
Chicago Bears	D/ST	CHI	\$500000	@ HOU	*	30
Lovie Smith	HC	CHI	\$200000	@ HOU	*	-6
Carson Palmer	QB	CIN	\$1000000	vs KAN	I/R	0
Vince Young	QB	TEN	\$1000000	@ IND		9
Trent Edwards	QB	BUF	\$1000000	vs NWE		7
Fred Jackson	RB	BUF	\$750000	vs NWE		23
Michael Bush	RB	OAK	\$750000	@ TAM		51
Plaxico Burress	WR	NYG	\$750000	@ MIN	I/R	0
Marvin Harrison	WR	IND	\$750000	vs TEN	I/R	3
Domenik Hixon	WR	NYG	\$750000	@ MIN		12
Anthony Gonzalez	WR	IND	\$750000	vs TEN		1
Limas Sweed	WR	PIT	\$750000	vs CLE		0
Robert Royal	TE	BUF	\$400000	vs NWE		3
Kellen Winslow	TE	CLE	\$500000	@ PIT		0
Matt Bryant	K	TAM	\$450000	vs OAK		6
Philadelphia Eagles	D/ST	PHI	\$500000			115
Eric Mangini	HC	NYJ	\$700000	vs MIA		-6
			\$18000000			



Week 1					Week 3					
Drew Brees LaDainian Tomlinson Brandon Jacobs Selvin Young Chad Ocho Cinco Ronald Curry Lee Evans Greg Olsen Shayne Graham San Diego Chargers Sean Payton Kellen Clemens Colt Brennan Thomas Jones DeShaun Foster Jason Wright Muhsin Muhammad Brandon Stokley Justin Gage Visanthe Shiancoe Kris Brown Pittsburgh Steelers Ken Whisenhunt RB BRA BRA BRA BRA BRA BRA BRA BRA BRA	OAK BUF CHI CIN T SDG NOR NYJ WAS BAL NYJ SFO CLE CAR TEN STL BAIN HOU	\$1000000 vs TAM \$750000 vs CAR \$750000 vs WAS \$750000 @ BAL \$750000 vs DEN \$750000 ws DEN \$500000 @ BAL \$500000 ws CAR \$200000 vs CAR \$200000 vs TAM \$1000000 @ MIA \$1000000 ws CIN \$750000 vs ARI \$750000 vs ARI \$750000 ws ARI \$750000 ws DAL \$750000 ws CIN \$500000 ws CIN \$500000 ws CIN \$500000 ws HOU \$700000 ws FO	* * * * * * * *	53 14 20 10 2 7 15 3 5 47 12 0 0 0 25 2 2 0 5 2 2 0 0 5 2 2 7	Drew Brees Thomas Jones Brandon Jacobs Darren Sproles Muhsin Muhammad Chad Ocho Cinco Lee Evans Greg Olsen Joe Nedney San Diego Chargers Ken Whisenhunt Kevin Kolb Colt Brennan Tyler Thigpen LaDainian Tomlinson DeShaun Foster Selvin Young Brandon Stokley Ronald Curry Justin Gage Donnie Avery Todd Heap Visanthe Shiancoe Neil Rackers Pittsburgh Steelers Sean Payton	QB RB RB WR WR TE KD/C QB RB RB WR WR TE KD/C HC	NOR NYJG SCAR SDG SFO SDG ARI PHO SFO SEO SEO SEO SEO SEO SEO SEO SEO SEO SE	\$1000000 @ DEN \$750000 @ SDG \$750000 vs CIN \$750000 @ MIN \$750000 @ MIN \$750000 vs OAK \$500000 vs TAM \$450000 vs TAM \$450000 vs PIT \$1000000 vs PIT \$1000000 vs PIT \$1000000 vs NYJ \$750000 vs NYJ \$750000 vs NYJ \$750000 vs NOR \$750000 vs NOR \$750000 vs NOR \$750000 ws HOU \$750000 ws HOU \$750000 vs CAR \$500000 vs CAR \$500000 @ WAS \$500000 @ WAS	* * * * * * * * *	72 3 15 7 2 2 3 1 4 83 -6 -1 0 6 33 0 8 2 0 0 2 3 9 5 5 6 -6 -6 -6 -6 -6 -6 -6 -6 -6 -6 -6 -6 -
Week 2					Week 4					
Drew Brees QB Brandon Jacobs RB LaDainian Tomlinson Thomas Jones RB Lee Evans WR Ronald Curry WR Chad Ocho Cinco WR Greg Olsen TE Shayne Graham K Pittsburgh Steelers D/S Sean Payton HC Colt Brennan QB Kevin Kolb QB Kellen Clemens QB Jason Wright RB Selvin Young RB DeShaun Foster RB Donnie Avery WR Justin Gage WR Brandon Stokley WR Muhsin Muhammad WR Visanthe Shiancoe TE Todd Heap TE Kris Brown K San Diego Chargers Ken Whisenhunt	OAK CIN CHI CIN T PIT NOR WAS PHI NYJ CLE DEN SFO STL TEN CAR MIN BAL HOU	\$1000000 @ WAS \$750000 @ STL \$750000 @ DEN \$750000 vs NWE \$750000 @ KAN \$750000 ws TEN \$500000 ws TEN \$500000 @ CAR \$500000 ws TEN \$500000 ws TEN \$500000 ws TEN \$500000 ws NOR \$1000000 ws NOR \$1000000 ws NOR \$1000000 vs NWE \$750000 vs PIT \$750000 vs SDG \$750000 ws SDG \$750000 ws CHI \$500000 vs CHI \$500000 vs IND \$500000 vs IND \$500000 vs IND \$500000 ws IND	* * * * * * * * *	16 12 5 10 7 0 3 -6 -2 41 -6 0 0 0 8 0 0 11 4 5 2 0 65 12	Drew Brees Selvin Young LaDainian Tomlinson Thomas Jones Lee Evans Chad Ocho Cinco Muhsin Muhammad Visanthe Shiancoe Joe Nedney San Diego Chargers Ken Whisenhunt Tyler Thigpen Colt Brennan Kevin Kolb Darren Sproles Brandon Jacobs DeShaun Foster Donnie Avery Justin Gage Ronald Curry Brandon Stokley Greg Olsen Todd Heap Neil Rackers Pittsburgh Steelers Sean Payton	QB RB RB RWR WR TE K D/ST HC QB QB RB RB WR WR TE TE K D/ST TH C D C T T C T T C T T T T T T T T T T T	NOR DEN SDG NYJ BUF CAR MIN SFOG ARI KAN WAS PHI SDG STL TOAK DEN CHIL BARI PIT NOR	\$1000000 vs SFO \$750000 @ KAN \$750000 @ OAK \$750000 vs ARI \$750000 ws CLE \$750000 ws ATL \$500000 @ TEN \$450000 @ OAK \$700000 @ NYJ \$1000000 ws DEN \$1000000 @ DAL \$1000000 @ OAK \$750000 @ OAK \$750000 ws DEN \$750000 ws BUF \$750000 vs BUF \$750000 ws SDG \$750000 ws HIN \$750000 ws PHI \$500000 ws PHI \$500000 ws BAL \$200000 vs SFO \$18050000	* * * * * * * * *	49 6 31 9 16 8 25 4 14 57 -6 0 0 4 0 0 11 9 1 8 9



				Week 7				
Drew Brees LaDainian Tomlinson Brandon Jacobs Selvin Young Muhsin Muhammad Chad Ocho Cinco Lee Evans Greg Olsen Joe Nedney San Diego Chargers Sean Payton Kevin Kolb Colt Brennan Tyler Thigpen Thomas Jones DeShaun Foster	QB NOR RB SDG RB NYG RB DEN WR CAR WR CIN WR BUF TE CHI K SFO D/ST SDG HC NOR QB PHI QB WAS QB KAN RB NYJ RB SFO	\$750000 @ MIA \$750000 vs SEA \$750000 vs TAM \$750000 vs KAN \$750000 @ DAL \$750000 @ DET \$450000 @ MIA \$200000 vs MIN \$1000000 vs WAS	* 29 * 7 * 41 * 5 * 13 * 4 * 23 * 8 * 3 * 45 * -6 0 0 0 4	VVEEK / Drew Brees Thomas Jones LaDainian Tomlinson Brandon Jacobs Muhsin Muhammad Chad Ocho Cinco Lee Evans Visanthe Shiancoe Joe Nedney San Diego Chargers Sean Payton Brad Johnson Kevin Kolb Colt Brennan DeShaun Foster Darren Sproles	QB NOR RB NYJ RB SDG RB NYG WR CAR WR CIN WR BUF TE MIN K SFO D/ST SDG HC NOR QB DAL QB PHI QB WAS RB SFO RB SDG	\$1000000 @ CAR \$750000 @ OAK \$750000 @ BUF \$750000 vs SFO \$750000 vs NOR \$750000 vs PIT \$750000 @ CHI \$450000 @ NYG \$500000 @ BUF \$200000 @ CAR \$1000000 @ STL \$1000000 vs CLE \$7500000 @ NYG \$7500000 @ NYG	* * * * * * * * *	12 24 8 25 4 11 14 12 6 31 -6 12 0 0
Darren Sproles Brandon Stokley Ronald Curry Justin Gage Donnie Avery Todd Heap Visanthe Shiancoe Stephen Gostkowski Pittsburgh Steelers Ken Whisenhunt	RB SDG WR DEN WR OAK WR TEN WR STL TE BAL TE MIN K NWE D/ST PIT HC ARI	\$750000 @ MIA \$750000 vs TAM \$750000 \$750000 @ BAL \$750000 \$500000 vs TEN 	5 11 0 0 0 4 7 16 31	Selvin Young Brandon Stokley Ronald Curry Justin Gage Donnie Avery Todd Heap Greg Olsen Stephen Gostkowski Pittsburgh Steelers Ken Whisenhunt	RB DEN WR DEN WR OAK WR TEN WR STL TE BAL TE CHI K NWE D/ST PIT HC ARI	\$750000 @ BUF \$750000 @ NWE \$750000 ws NYJ \$750000 ws NYJ \$750000 ws DAL \$500000 @ MIA \$500000 ws DEN \$450000 ws DEN \$500000 @ CIN \$700000 \$18050000		0 0 0 0 12 2 13 12 58
Week 6 Drew Brees	QB NOR	\$1000000 vs OAK	* 62	Week 8 Drew Brees	QB NOR	\$1000000 vs SDG	*	52
Brandon Jacobs LaDainian Tomlinson Thomas Jones Chad Ocho Cinco Brandon Stokley Muhsin Muhammad	RB NYG RB SDG RB NYJ WR CIN WR DEN	\$750000 @ CLE	* 14 * 15 * 32 * 5	Brandon Jacobs LaDainian Tomlinson Thomas Jones Donnie Avery	RB NYG RB SDG RB NYJ WR STL	\$750000 @ PIT \$750000 @ NOR \$750000 vs KAN \$750000 @ NWE	* * *	7 30 17 27



Dan Oflowsky	Week 9							Week 11				
Week 10 Week 12 Week 12 Week 12 Week 12 Week 12 Drew Brees	Dan Orlovsky Thomas Jones Brandon Jacobs Chad Ocho Cinco Lee Evans Donnie Avery Visanthe Shiancoe Greg Olsen Stephen Gostkowski Pittsburgh Steelers Ken Whisenhunt Drew Brees Kevin Kolb Colt Brennan LaDainian Tomlinson DeShaun Foster Darren Sproles Selvin Young Muhsin Muhammad Brandon Stokley Ronald Curry Justin Gage Todd Heap Joe Nedney San Diego Chargers	RB N N N C C N N N N N N N N N N N N N N	NYJ NYG CBUF STL MIN CHI ENDE PIT ARI NOR SPHI SBDG DEAR DEAR DEAR DEAR DEAR DEAR DEAR DEAR	\$750000 \$750000 \$750000 \$750000 \$500000 \$500000 \$450000 \$1000000 \$1000000 \$1000000 \$750000 \$750000 \$750000 \$750000 \$750000 \$750000 \$750000 \$750000 \$550000 \$550000 \$550000	@ BUF vs DAL vs JAC vs NYJ vs ARI vs HOU vs DET @ WAS @ STL 	* * * * * * * * *	17 25 15 4 2 8 1 10 91 12 0 0 0 0 0 0 0 0	Drew Brees Thomas Jones LaDainian Tomlinson Brandon Jacobs Muhsin Muhammad Chad Ocho Cinco Lee Evans Todd Heap Stephen Gostkowski San Diego Chargers Ken Whisenhunt Kevin Kolb Colt Brennan Dan Orlovsky DeShaun Foster Darren Sproles Selvin Young Brandon Stokley Ronald Curry Justin Gage Donnie Avery Visanthe Shiancoe Greg Olsen Joe Nedney Pittsburgh Steelers	RB RB RB WR WR TE K D/ST HC QB QB RB RB WR WR TE TE K D/ST	NYJ SDG NYG CAR BUF BAL SDG ARI PHI WAS DEN DEN DEN OAKN STIL MIN CHO PIT	\$750000 @ NWE \$750000 @ PIT \$750000 vs BAL \$750000 vs DET \$750000 vs CLE \$500000 @ NYG \$450000 @ SEA \$1000000 @ CIN \$1000000 @ CIN \$1000000 ws DAL \$1000000 ws DAL \$1000000 ws STL \$750000 @ ATL \$750000 @ ATL \$750000 @ ATL \$750000 @ ATL \$750000 @ ATL \$750000 @ ATL \$750000 @ TAM \$750000 @ TAM \$500000 ws STL \$500000 ws STL \$500000 ws STL \$500000 ws STL \$500000 ws STL	32 22 29 1 3 0 1 14 54 12 0 0 0 4 0 0 2 7 31 9 4 4 5 5 39 9
Drew Brees	Sean Payton	HC N			<bye></bye>		0	Sean Payton	HC			12
Brandon Jacobs RB NYG \$750000	Wook 10											
	WEEK 10							Week 12				



Week 13							Playoff Week 1					
Drew Brees	QB	NOR	\$1000000	@ TAM	*	23	Drew Brees	QB	NOR	\$1000000 @ CHI	*	21
Thomas Jones	RB	NYJ	\$750000		*	41	Thomas Jones	RB	NYJ	\$750000 vs BUF	*	21
LaDainian Tomlinson	RB	SDG	\$750000		*	18	LaDainian Tomlinson	RB	SDG	\$750000 @ KAN	*	15
Brandon Jacobs	RB	NYG	\$750000		*	21	Brandon Jacobs	RB	NYG	\$750000 @ DAL	*	0
Muhsin Muhammad	WR WR	CAR TEN	\$750000 \$750000		*	2 4	Muhsin Muhammad Chad Ocho Cinco	WR WR	CAR CIN	\$750000 vs DEN \$750000 vs WAS	*	7 3
Justin Gage Lee Evans	WR	BUF	\$750000		*	8	Lee Evans	WR	BUF	\$750000 VS WAS \$750000 @ NYJ	*	2
Greg Olsen	TE	CHI	\$500000		*	0	Todd Heap	TE	BAL	\$500000 vs PIT	*	2
Stephen Gostkowski	K	NWE	\$450000		*	1	Stephen Gostkowski	K	NWE	\$450000 @ OAK	*	7
San Diego Chargers	D/ST	SDG	\$500000	vs ATL	*	65	San Diego Chargers	D/ST	SDG	\$500000 @ KAN	*	26
Ken Whisenhunt	HC	ARI	\$700000		*	-6	Ken Whisenhunt	HC	ARI	\$700000 vs MIN	*	-6
Kevin Kolb	QB	PHI	\$1000000			0	Kevin Kolb	QB	PHI	\$1000000 vs CLE		-3
Colt Brennan	QB	WAS	\$1000000			0	Colt Brennan	QB	WAS	\$1000000 @ CIN		0
Dan Orlovsky	QB	DET SFO	\$1000000			0	Dan Orlovsky	QB	DET	\$1000000 @ IND		25
DeShaun Foster Darren Sproles	RB RB	SDG	\$750000 \$750000			0 0	DeShaun Foster Darren Sproles	RB RB	SFO SDG	\$750000 @ MIA \$750000 @ KAN		12 1
Selvin Young	RB	DEN	\$750000			0	Selvin Young	RB	DEN	\$750000 @ KAN \$750000 @ CAR		-1
Brandon Stokley	WR	DEN	\$750000			10	Brandon Stokley	WR	DEN	\$750000 @ CAR		2
Chad Ocho Cinco	WR	CIN	\$750000			4	Ronald Curry	WR	OAK	\$750000 vs NWE		7
Ronald Curry	WR	OAK	\$750000	vs KAN		0	Justin Gage	WR	TEN	\$750000 @ HOU		7
Donnie Avery	WR	STL	\$750000	vs MIA		0	Donnie Avery	WR	STL	\$750000 vs SEA		7
Todd Heap	TE	BAL	\$500000			9	Visanthe Shiancoe	TE	MIN	\$500000 @ ARI		0
Visanthe Shiancoe	TE	MIN	\$500000			2	Greg Olsen	TE	CHI	\$500000 vs NOR		4
Joe Nedney	K D/OT	SFO	\$450000			6	Joe Nedney	K D (OT	SFO	\$450000 @ MIA		10
Pittsburgh Steelers Sean Payton	D/ST HC	PIT NOR	\$500000 \$200000			84 -6	Pittsburgh Steelers Sean Payton	D/ST HC	PIT NOR	\$500000 @ BAL \$200000 @ CHI		52 -6
Sean Payton	пС	NOR	\$200000	@ TAIVI		-0	Sean Payton	пС		\$18050000 @ CHI		-0
Week 14							Playoff Week 2					
Week 14 Drew Brees	QB	NOR	\$1000000	vs ATL	*	27	Playoff Week 2 Drew Brees	QB	NOR	\$1000000 @ DET	*	47
	QB RB	NOR NYG	\$1000000 \$750000		*	27 7	•	QB RB	NOR NYG	\$1000000 @ DET \$750000 vs CAR	*	47 42
Drew Brees Brandon Jacobs LaDainian Tomlinson	RB RB	NYG SDG	\$750000 \$750000	vs PHI vs OAK	* *	7 24	Drew Brees Brandon Jacobs LaDainian Tomlinson	RB RB	NYG SDG	\$750000 vs CAR \$750000 @ TAM	* * *	42 15
Drew Brees Brandon Jacobs LaDainian Tomlinson Thomas Jones	RB RB RB	NYG SDG NYJ	\$750000 \$750000 \$750000	vs PHI vs OAK @ SFO	* * *	7 24 14	Drew Brees Brandon Jacobs LaDainian Tomlinson Thomas Jones	RB RB RB	NYG SDG NYJ	\$750000 vs CAR \$750000 @ TAM \$750000 @ SEA	* * * * * * * * * * * * * * * * * * * *	42 15 11
Drew Brees Brandon Jacobs LaDainian Tomlinson Thomas Jones Lee Evans	RB RB RB WR	NYG SDG NYJ BUF	\$750000 \$750000 \$750000 \$750000	vs PHI vs OAK @ SFO vs MIA	* * * *	7 24 14 2	Drew Brees Brandon Jacobs LaDainian Tomlinson Thomas Jones Lee Evans	RB RB RB WR	NYG SDG NYJ BUF	\$750000 vs CAR \$750000 @ TAM \$750000 @ SEA \$750000 @ DEN	* * * * * *	42 15 11 1
Drew Brees Brandon Jacobs LaDainian Tomlinson Thomas Jones Lee Evans Chad Ocho Cinco	RB RB RB WR	NYG SDG NYJ BUF CIN	\$750000 \$750000 \$750000 \$750000 \$750000	vs PHI vs OAK @ SFO vs MIA @ IND	* * * * * * *	7 24 14 2 7	Drew Brees Brandon Jacobs LaDainian Tomlinson Thomas Jones Lee Evans Chad Ocho Cinco	RB RB RB WR WR	NYG SDG NYJ BUF CIN	\$750000 vs CAR \$750000 @ TAM \$750000 @ SEA \$750000 @ DEN \$750000 @ CLE	* * * * * * *	42 15 11 1 0
Drew Brees Brandon Jacobs LaDainian Tomlinson Thomas Jones Lee Evans Chad Ocho Cinco Muhsin Muhammad	RB RB RB WR WR	NYG SDG NYJ BUF CIN CAR	\$750000 \$750000 \$750000 \$750000 \$750000 \$750000	vs PHI vs OAK @ SFO vs MIA @ IND vs TAM	* * * * * * *	7 24 14 2 7 4	Drew Brees Brandon Jacobs LaDainian Tomlinson Thomas Jones Lee Evans Chad Ocho Cinco Muhsin Muhammad	RB RB RB WR WR	NYG SDG NYJ BUF CIN CAR	\$750000 vs CAR \$750000 @ TAM \$750000 @ SEA \$750000 @ DEN \$750000 @ CLE \$750000 @ NYG	* * * * * * * *	42 15 11 1 0 8
Drew Brees Brandon Jacobs LaDainian Tomlinson Thomas Jones Lee Evans Chad Ocho Cinco Muhsin Muhammad Todd Heap	RB RB RB WR WR TE	NYG SDG NYJ BUF CIN CAR BAL	\$750000 \$750000 \$750000 \$750000 \$750000 \$750000 \$500000	vs PHI vs OAK @ SFO vs MIA @ IND vs TAM vs WAS	* * * * * * *	7 24 14 2 7 4 5	Drew Brees Brandon Jacobs LaDainian Tomlinson Thomas Jones Lee Evans Chad Ocho Cinco Muhsin Muhammad Todd Heap	RB RB RB WR WR TE	NYG SDG NYJ BUF CIN CAR BAL	\$750000 vs CAR \$750000 @ TAM \$750000 @ SEA \$750000 @ DEN \$750000 @ CLE \$750000 @ NYG \$500000 @ DAL	* * * * * * * * *	42 15 11 1 0 8 2
Drew Brees Brandon Jacobs LaDainian Tomlinson Thomas Jones Lee Evans Chad Ocho Cinco Muhsin Muhammad Todd Heap Stephen Gostkowski	RB RB RB WR WR	NYG SDG NYJ BUF CIN CAR	\$750000 \$750000 \$750000 \$750000 \$750000 \$750000	vs PHI vs OAK @ SFO vs MIA @ IND vs TAM vs WAS @ SEA	* * * * * * * *	7 24 14 2 7 4	Drew Brees Brandon Jacobs LaDainian Tomlinson Thomas Jones Lee Evans Chad Ocho Cinco Muhsin Muhammad Todd Heap Stephen Gostkowski	RB RB RB WR WR	NYG SDG NYJ BUF CIN CAR	\$750000 vs CAR \$750000 @ TAM \$750000 @ SEA \$750000 @ DEN \$750000 @ CLE \$750000 @ NYG	* * * * * * * * * * *	42 15 11 1 0 8
Drew Brees Brandon Jacobs LaDainian Tomlinson Thomas Jones Lee Evans Chad Ocho Cinco Muhsin Muhammad Todd Heap	RB RB RB WR WR TE K	NYG SDG NYJ BUF CIN CAR BAL NWE	\$750000 \$750000 \$750000 \$750000 \$750000 \$750000 \$500000 \$450000	vs PHI vs OAK @ SFO vs MIA @ IND vs TAM vs WAS @ SEA vs OAK	* * * * * * * * * *	7 24 14 2 7 4 5	Drew Brees Brandon Jacobs LaDainian Tomlinson Thomas Jones Lee Evans Chad Ocho Cinco Muhsin Muhammad Todd Heap	RB RB RB WR WR TE K	NYG SDG NYJ BUF CIN CAR BAL NWE	\$750000 vs CAR \$750000 @ TAM \$750000 @ SEA \$750000 @ DEN \$750000 @ CLE \$750000 @ NYG \$500000 @ DAL \$450000 vs ARI	* * * * * * * * * * * * * * * * * * * *	42 15 11 1 0 8 2 19
Drew Brees Brandon Jacobs LaDainian Tomlinson Thomas Jones Lee Evans Chad Ocho Cinco Muhsin Muhammad Todd Heap Stephen Gostkowski San Diego Chargers	RB RB RB WR WR TE K D/ST HC QB	NYG SDG NYJ BUF CIN CAR BAL NWE SDG ARI DET	\$750000 \$750000 \$750000 \$750000 \$750000 \$750000 \$500000 \$450000 \$700000 \$1000000	vs PHI vs OAK @ SFO vs MIA @ IND vs TAM vs WAS @ SEA vs OAK vs STL vs MIN	* * * * * * * * *	7 24 14 2 7 4 5 13 63 12 0	Drew Brees Brandon Jacobs LaDainian Tomlinson Thomas Jones Lee Evans Chad Ocho Cinco Muhsin Muhammad Todd Heap Stephen Gostkowski San Diego Chargers	RB RB WR WR TE K D/ST HC QB	NYG SDG NYJ BUF CIN CAR BAL NWE SDG ARI DET	\$750000 vs CAR \$750000 @ TAM \$750000 @ SEA \$750000 @ DEN \$750000 @ DAL \$500000 @ DAL \$450000 vs ARI \$500000 @ TAM \$700000 @ NWE \$1000000 vs NOR	* * * * * * * * * *	42 15 11 1 0 8 2 19 63 -6 2
Drew Brees Brandon Jacobs LaDainian Tomlinson Thomas Jones Lee Evans Chad Ocho Cinco Muhsin Muhammad Todd Heap Stephen Gostkowski San Diego Chargers Ken Whisenhunt Dan Orlovsky Colt Brennan	RB RB RB WR WR TE K D/ST HC QB QB	NYG SDG NYJ BUF CIN CAR BAL NWE SDG ARI DET WAS	\$750000 \$750000 \$750000 \$750000 \$750000 \$750000 \$500000 \$450000 \$700000 \$1000000	VS PHI VS OAK @ SFO VS MIA @ IND VS TAM VS WAS @ SEA VS OAK VS STL VS MIN @ BAL	* * * * * * * *	7 24 14 2 7 4 5 13 63 12 0	Drew Brees Brandon Jacobs LaDainian Tomlinson Thomas Jones Lee Evans Chad Ocho Cinco Muhsin Muhammad Todd Heap Stephen Gostkowski San Diego Chargers Ken Whisenhunt Dan Orlovsky Colt Brennan	RB RB WR WR TE K D/ST HC QB QB	NYG SDG NYJ BUF CIN CAR BAL NWE SDG ARI DET WAS	\$750000 vs CAR \$750000 @ TAM \$750000 @ SEA \$750000 @ DEN \$750000 @ DEN \$750000 @ NYG \$500000 @ DAL \$450000 vs ARI \$500000 @ TAM \$700000 @ NWE \$1000000 vs NOR \$1000000 vs PHI	* * * * * * * * * *	42 15 11 1 0 8 2 19 63 -6 2 0
Drew Brees Brandon Jacobs LaDainian Tomlinson Thomas Jones Lee Evans Chad Ocho Cinco Muhsin Muhammad Todd Heap Stephen Gostkowski San Diego Chargers Ken Whisenhunt Dan Orlovsky Colt Brennan Kevin Kolb	RB RB WR WR WR TE K D/ST HC QB QB	NYG SDG NYJ BUF CIN CAR BAL NWE SDG ARI DET WAS PHI	\$750000 \$750000 \$750000 \$750000 \$750000 \$750000 \$500000 \$450000 \$700000 \$1000000 \$1000000	VS PHI VS OAK @ SFO VS MIA @ IND VS TAM VS WAS @ SEA VS OAK VS STL VS MIN @ BAL @ NYG	* * * * * * * *	7 24 14 2 7 4 5 13 63 12 0	Drew Brees Brandon Jacobs LaDainian Tomlinson Thomas Jones Lee Evans Chad Ocho Cinco Muhsin Muhammad Todd Heap Stephen Gostkowski San Diego Chargers Ken Whisenhunt Dan Orlovsky Colt Brennan Kevin Kolb	RB RB WR WR TE K D/ST HC QB QB	NYG SDG NYJ BUF CIN CAR BAL NWE SDG ARI DET WAS PHI	\$750000 vs CAR \$750000 @ TAM \$750000 @ SEA \$750000 @ DEN \$750000 @ CLE \$750000 @ DAL \$450000 @ DAL \$450000 @ TAM \$700000 @ NWE \$1000000 vs NOR \$1000000 vs PHI \$1000000 @ WAS	* * * * * * * * *	42 15 11 1 0 8 2 19 63 -6 2 0
Drew Brees Brandon Jacobs LaDainian Tomlinson Thomas Jones Lee Evans Chad Ocho Cinco Muhsin Muhammad Todd Heap Stephen Gostkowski San Diego Chargers Ken Whisenhunt Dan Orlovsky Colt Brennan Kevin Kolb Selvin Young	RB RB RB WR WR TE K D/ST HC QB QB RB	NYG SDG NYJ BUF CIN CAR BAL NWE SDG ARI DET WAS PHI DEN	\$750000 \$750000 \$750000 \$750000 \$750000 \$750000 \$4500000 \$700000 \$1000000 \$1000000 \$7500000	VS PHI VS OAK @ SFO VS MIA WS IND VS TAM VS WAS @ SEA VS OAK VS STL VS MIN @ BAL @ NYG VS KAN	* * * * * * * *	7 24 14 2 7 4 5 13 63 12 0 0	Drew Brees Brandon Jacobs LaDainian Tomlinson Thomas Jones Lee Evans Chad Ocho Cinco Muhsin Muhammad Todd Heap Stephen Gostkowski San Diego Chargers Ken Whisenhunt Dan Orlovsky Colt Brennan Kevin Kolb Selvin Young	RB RB WR WR WR TE K D/ST HC QB QB RB	NYG SDG NYJ BUF CIN CAR BAL NWE SDG ARI DET WAS PHI DEN	\$750000 vs CAR \$750000 @ TAM \$750000 @ SEA \$750000 @ DEN \$750000 @ CLE \$750000 @ DAL \$450000 vs ARI \$500000 @ TAM \$700000 vs NOR \$1000000 vs PHI \$1000000 vs BUF	* * * * * * * * * *	42 15 11 1 0 8 2 19 63 -6 2 0 0
Drew Brees Brandon Jacobs LaDainian Tomlinson Thomas Jones Lee Evans Chad Ocho Cinco Muhsin Muhammad Todd Heap Stephen Gostkowski San Diego Chargers Ken Whisenhunt Dan Orlovsky Colt Brennan Kevin Kolb Selvin Young Darren Sproles	RB RB RB WR WR TE K D/ST HC QB QB RB RB	NYG SDG NYJ BUF CIN CAR BAL NWE SDG ARI DET WAS PHI DEN SDG	\$750000 \$750000 \$750000 \$750000 \$750000 \$750000 \$500000 \$450000 \$700000 \$1000000 \$1000000 \$1750000 \$750000	VS PHI VS OAK @ SFO VS MIA @ IND VS TAM VS WAS @ SEA VS OAK VS STL VS MIN @ BAL @ NYG VS OAK VS OAK	* * * * * * * *	7 24 14 2 7 4 5 13 63 12 0 0	Drew Brees Brandon Jacobs LaDainian Tomlinson Thomas Jones Lee Evans Chad Ocho Cinco Muhsin Muhammad Todd Heap Stephen Gostkowski San Diego Chargers Ken Whisenhunt Dan Orlovsky Colt Brennan Kevin Kolb Selvin Young Darren Sproles	RB RB RB WR WR TE K D/ST HC QB QB RB RB	NYG SDG NYJ BUF CIN CAR BAL NWE SDG ARI DET WAS PHI DEN SDG	\$750000 vs CAR \$750000 @ TAM \$750000 @ SEA \$750000 @ CLE \$750000 @ DAL \$500000 @ DAL \$450000 @ TAM \$700000 @ NWE \$1000000 vs NOR \$1000000 vs PHI \$1000000 vs BUF \$750000 @ TAM	* * * * * * * * *	42 15 11 1 0 8 2 19 63 -6 2 0 0 2
Drew Brees Brandon Jacobs LaDainian Tomlinson Thomas Jones Lee Evans Chad Ocho Cinco Muhsin Muhammad Todd Heap Stephen Gostkowski San Diego Chargers Ken Whisenhunt Dan Orlovsky Colt Brennan Kevin Kolb Selvin Young Darren Sproles DeShaun Foster	RB RB RB WR WR TE K D/ST HC QB QB RB RB RB	NYG SDG NYJ BUF CIN CAR BAL NWE SDG ARI DET WAS PHI DEN SDG SFO	\$750000 \$750000 \$750000 \$750000 \$750000 \$750000 \$500000 \$500000 \$700000 \$1000000 \$1000000 \$750000 \$750000 \$750000	VS PHI VS OAK @ SFO WS MIA WIND VS TAM VS WAS @ SEA VS OAK VS OAK VS NYG VS CAN VS NYJ	* * * * * * * *	7 24 14 2 7 4 5 13 63 12 0 0 0	Drew Brees Brandon Jacobs LaDainian Tomlinson Thomas Jones Lee Evans Chad Ocho Cinco Muhsin Muhammad Todd Heap Stephen Gostkowski San Diego Chargers Ken Whisenhunt Dan Orlovsky Colt Brennan Kevin Kolb Selvin Young Darren Sproles DeShaun Foster	RB RB RB WR WR TE K D/ST HC QB QB RB RB RB RB	NYG SDG NYJ BUF CIN CAR BAL NWE SDG ARI DET WAS PHI DEN SDG SFO	\$750000 vs CAR \$750000 @ TAM \$750000 @ SEA \$750000 @ DEN \$750000 @ DAL \$500000 @ DAL \$450000 vs ARI \$500000 @ TAM \$700000 vs NOR \$1000000 vs PHI \$1000000 vs BUF \$750000 @ WAS \$750000 @ STL	* * * * * * * * *	42 15 11 1 0 8 2 19 63 -6 2 0 0 2
Drew Brees Brandon Jacobs LaDainian Tomlinson Thomas Jones Lee Evans Chad Ocho Cinco Muhsin Muhammad Todd Heap Stephen Gostkowski San Diego Chargers Ken Whisenhunt Dan Orlovsky Colt Brennan Kevin Kolb Selvin Young Darren Sproles DeShaun Foster Donnie Avery	RB RB RB WR WR TE K D/ST HC QB QB RB RB RB RB WR	NYG SDG NYJ BUF CIN CAR BAL NWE SDG ARI DET WAS PHI DEN SDG SFO STL	\$750000 \$750000 \$750000 \$750000 \$750000 \$750000 \$500000 \$450000 \$1000000 \$1000000 \$750000 \$750000 \$750000	VS PHI VS OAK @ SFO SFO SFO SIND VS TAM VS WAS @ SEA VS OAK VS STL VS MINL @ NYG VS KAN VS OAK VS OAK VS OAK VS G BAL OAK VS OAK VS OAK VS AN VS OAK	* * * * * * *	7 24 14 2 7 4 5 13 63 12 0 0 0 0	Drew Brees Brandon Jacobs LaDainian Tomlinson Thomas Jones Lee Evans Chad Ocho Cinco Muhsin Muhammad Todd Heap Stephen Gostkowski San Diego Chargers Ken Whisenhunt Dan Orlovsky Colt Brennan Kevin Kolb Selvin Young Darren Sproles DeShaun Foster Donnie Avery	RB RB WR WR TE K D/ST HC QB QB RB RB RB WR	NYG SDG NYJ BUF CIN BAL NWE SDG ARI DET WAS PHI DEN SDG SFO STL	\$750000 vs CAR \$750000 @ TAM \$750000 @ SEA \$750000 @ DEN \$750000 @ DEN \$750000 @ DAL \$450000 ws ARI \$500000 @ TAM \$700000 ws NOR \$1000000 vs PHI \$1000000 ws BUF \$750000 @ TAM \$750000 @ TAM \$750000 @ TAM \$750000 @ STL \$750000 ws SFO	* * * * * * * * *	42 15 11 1 0 8 2 19 63 -6 2 0 0 2 10 6 5
Drew Brees Brandon Jacobs LaDainian Tomlinson Thomas Jones Lee Evans Chad Ocho Cinco Muhsin Muhammad Todd Heap Stephen Gostkowski San Diego Chargers Ken Whisenhunt Dan Orlovsky Colt Brennan Kevin Kolb Selvin Young Darren Sproles DeShaun Foster Donnie Avery Justin Gage	RB RB RB WR WR TE K D/ST HC QB QB RB RB RB	NYG SDG NYJ BUF CIN CAR BAL NWE SDG ARI DET WAS PHI DEN SDG SFO	\$750000 \$750000 \$750000 \$750000 \$750000 \$750000 \$500000 \$500000 \$700000 \$1000000 \$1000000 \$750000 \$750000 \$750000	VS PHI VS OAK @ SFO WS MIA @ IND VS TAM VS WAS @ SEA VS OAK VS STL VS MIN @ BAN VS OAK VS NYJ WS CLE	* * * * * * * *	7 24 14 2 7 4 5 13 63 12 0 0 0	Drew Brees Brandon Jacobs LaDainian Tomlinson Thomas Jones Lee Evans Chad Ocho Cinco Muhsin Muhammad Todd Heap Stephen Gostkowski San Diego Chargers Ken Whisenhunt Dan Orlovsky Colt Brennan Kevin Kolb Selvin Young Darren Sproles DeShaun Foster Donnie Avery Justin Gage	RB RB RB WR WR TE K D/ST HC QB QB RB RB RB RB	NYG SDG NYJ BUF CIN CAR BAL NWE SDG ARI DET WAS PHI DEN SDG SFO	\$750000 vs CAR \$750000 @ TAM \$750000 @ SEA \$750000 @ DEN \$750000 @ DAL \$500000 @ DAL \$450000 vs ARI \$500000 @ TAM \$700000 vs NOR \$1000000 vs PHI \$1000000 vs BUF \$750000 @ WAS \$750000 @ STL	* * * * * * * * *	42 15 11 1 0 8 2 19 63 -6 2 0 0 2
Drew Brees Brandon Jacobs LaDainian Tomlinson Thomas Jones Lee Evans Chad Ocho Cinco Muhsin Muhammad Todd Heap Stephen Gostkowski San Diego Chargers Ken Whisenhunt Dan Orlovsky Colt Brennan Kevin Kolb Selvin Young Darren Sproles DeShaun Foster Donnie Avery	RB RB RB WR WR TE K D/ST HC QB RB RB RB RB RB RB RB RB RB RB RB RB RB	NYG SDG NYJ BUF CIN CAR BAL NWE SDG ARI DET WAS PHI DENG SFO STL TEN	\$750000 \$750000 \$750000 \$750000 \$750000 \$750000 \$450000 \$1000000 \$1000000 \$1000000 \$750000 \$750000 \$750000 \$750000 \$750000	VS PHI VS OAK @ SFO @ IND VS MIA @ IND VS TAM VS WAS @ SEAK VS STL VS MIN @ BAL @ NYG @ NYG @ NYJ @ ARI WS CLE @ SDG	* * * * * * * *	7 24 14 2 7 4 5 13 63 12 0 0 0 0	Drew Brees Brandon Jacobs LaDainian Tomlinson Thomas Jones Lee Evans Chad Ocho Cinco Muhsin Muhammad Todd Heap Stephen Gostkowski San Diego Chargers Ken Whisenhunt Dan Orlovsky Colt Brennan Kevin Kolb Selvin Young Darren Sproles DeShaun Foster Donnie Avery	RB RB RB WR WR TE K D/ST HC QB QB RB RB RB RB RB WR WR	NYG SDG NYJ BUF CIN CAR BAL NWE SDG ARI DET WAS PHI DEN SDG SFO STL TEN	\$750000 vs CAR \$750000 @ TAM \$750000 @ SEA \$750000 @ DEN \$750000 @ CLE \$750000 @ DAL \$450000 vs ARI \$500000 @ TAM \$700000 vs NOR \$1000000 vs PHI \$1000000 vs BUF \$750000 @ STL \$750000 vs SFO \$750000 vs PHI	* * * * * * * * *	42 15 11 1 0 8 2 19 63 -6 2 0 0 2 10 6 5 21
Drew Brees Brandon Jacobs LaDainian Tomlinson Thomas Jones Lee Evans Chad Ocho Cinco Muhsin Muhammad Todd Heap Stephen Gostkowski San Diego Chargers Ken Whisenhunt Dan Orlovsky Colt Brennan Kevin Kolb Selvin Young Darren Sproles DeShaun Foster Donnie Avery Justin Gage Ronald Curry Brandon Stokley Greg Olsen	RB RB RB WR WR TE K D/ST HQB QB RB RB RB WR WR WR WR TE	NYG SDG NYJ BUR CAR BAL NWE SDG ARI DET WAS PHI DEDG STL TEAK OAEN CHI	\$750000 \$750000 \$750000 \$750000 \$750000 \$550000 \$500000 \$450000 \$1000000 \$1000000 \$750000 \$750000 \$750000 \$750000 \$750000 \$750000 \$750000 \$750000 \$750000	VS PHI VS OAK @ SFO VS MIA @ IND VS TAM VS WAS @ SEA VS OAK VS STL VS MIN @ NYG VS KAN VS OAK VS OYJ WS CLE @ SDG VS KAN VS JAC	* * * * * * * * *	7 24 14 2 7 4 5 13 63 12 0 0 0 16 6 1 7 1	Drew Brees Brandon Jacobs LaDainian Tomlinson Thomas Jones Lee Evans Chad Ocho Cinco Muhsin Muhammad Todd Heap Stephen Gostkowski San Diego Chargers Ken Whisenhunt Dan Orlovsky Colt Brennan Kevin Kolb Selvin Young Darren Sproles DeShaun Foster Donnie Avery Justin Gage Ronald Curry Brandon Stokley Greg Olsen	RB RB RB WR WR TE L D/ST HC QB QB RB RB RB WR WR WR WR TE	NYG SDG NYJ BUF CIN CAR BAL NWE SDG ARI DET WAS PHI DEG SFO STL TEN OAEN CHI	\$750000 vs CAR \$750000 @ TAM \$750000 @ SEA \$750000 @ DEN \$750000 @ DEN \$500000 @ DAL \$450000 ws ARI \$500000 @ TAM \$700000 ws NOR \$1000000 vs PHI \$1000000 ws BUF \$750000 ws BUF \$750000 ws SFO \$750000 vs PIT \$750000 vs PIT \$750000 vs HOU \$750000 vs HOU \$750000 vs BUF \$750000 vs BUF	* * * * * * * * *	42 15 11 1 0 8 2 19 63 -6 2 0 0 2 10 6 5 21 0 3 10
Drew Brees Brandon Jacobs LaDainian Tomlinson Thomas Jones Lee Evans Chad Ocho Cinco Muhsin Muhammad Todd Heap Stephen Gostkowski San Diego Chargers Ken Whisenhunt Dan Orlovsky Colt Brennan Kevin Kolb Selvin Young Darren Sproles DeShaun Foster Donnie Avery Justin Gage Ronald Curry Brandon Stokley Greg Olsen Visanthe Shiancoe	RB RB RB WR WR TE K D/ST QB QB RB RB WR WR WR WR TE TE	NYG SDG NYJ BUN CAR BAL NWE SDG ART WAS PHI DENG STL TEAK DENI OCH MIN	\$750000 \$750000 \$750000 \$750000 \$750000 \$750000 \$500000 \$1000000 \$1000000 \$750000 \$750000 \$750000 \$750000 \$750000 \$750000 \$750000 \$750000 \$750000 \$750000 \$750000 \$750000	VS PHI VS OAK @ SFO @ SFO WS MIA @ IND VS TAM VS WAS @ SEA VS OAK VS STL VS MIN @ NYG VS KAN VS OAK VS NYI VS CLE @ SDG VS KAN VS CLE @ SDG VS KAN VS DGG VS KAN VS OAK VS NYI VS CLE @ DET	* * * * * * * *	7 24 14 2 7 4 5 13 63 12 0 0 0 16 6 1 7 1 11	Drew Brees Brandon Jacobs LaDainian Tomlinson Thomas Jones Lee Evans Chad Ocho Cinco Muhsin Muhammad Todd Heap Stephen Gostkowski San Diego Chargers Ken Whisenhunt Dan Orlovsky Colt Brennan Kevin Kolb Selvin Young Darren Sproles DeShaun Foster Donnie Avery Justin Gage Ronald Curry Brandon Stokley Greg Olsen Visanthe Shiancoe	RB RB WR WR TE K D/ST QB QB RB RB WR WR WR WR TE TE	NYG SDG NYJ BUF CAR BAL NWE SDG ARI DET WAI DEN STL TEN OAK DEN MIN	\$750000 vs CAR \$750000 @ TAM \$750000 @ SEA \$750000 @ DEN \$750000 @ CLE \$750000 @ DAL \$450000 vs ARI \$500000 ws NOR \$1000000 vs NOR \$1000000 vs PHI \$1000000 ws PHI \$1500000 @ STL \$750000 ws SFO \$750000 vs PHI \$750000 vs SFO \$750000 vs HOU \$750000 vs GNB \$5000000 vs ATL	* * * * * * * *	42 15 11 1 0 8 2 19 63 -6 2 0 0 2 10 6 5 21 0 3 10 3 3
Drew Brees Brandon Jacobs LaDainian Tomlinson Thomas Jones Lee Evans Chad Ocho Cinco Muhsin Muhammad Todd Heap Stephen Gostkowski San Diego Chargers Ken Whisenhunt Dan Orlovsky Colt Brennan Kevin Kolb Selvin Young Darren Sproles DeShaun Foster Donnie Avery Justin Gage Ronald Curry Brandon Stokley Greg Olsen Visanthe Shiancoe Joe Nedney	RB RB RB WR WR TE K /ST HC QB RB RB WR WR TE K	NYG SDG NYJ BUN CAR BAL NDG ARI DET WAI DEN SDG SFO LHIN SFO CHIN SFO	\$750000 \$750000 \$750000 \$750000 \$750000 \$500000 \$450000 \$1000000 \$1000000 \$750000 \$750000 \$750000 \$750000 \$750000 \$750000 \$750000 \$750000 \$750000 \$750000 \$750000 \$750000 \$750000 \$750000	VS PHI VS OAK @ SFO @ IND VS MIA WS WAS @ SEA VS STL VS MIN @ BYG WS KAN VS OAK VS NYJ @ ACLE @ SDG VS KAN VS JAC WS JAC WS NYJ VS JAC VS NYJ	* * * * * * * *	7 24 14 2 7 4 5 13 63 12 0 0 0 16 6 1 7 1 11 11 12 6	Drew Brees Brandon Jacobs LaDainian Tomlinson Thomas Jones Lee Evans Chad Ocho Cinco Muhsin Muhammad Todd Heap Stephen Gostkowski San Diego Chargers Ken Whisenhunt Dan Orlovsky Colt Brennan Kevin Kolb Selvin Young Darren Sproles DeShaun Foster Donnie Avery Justin Gage Ronald Curry Brandon Stokley Greg Olsen Visanthe Shiancoe Joe Nedney	RB RB WR WR TE K /ST HC QB BB RB WR WR TE K	NYG SDG NYJ BUIN CAR BALL NDG ARI DET SDG STO STO CHIN SFO	\$750000 VS CAR \$750000 @ TAM \$750000 @ SEA \$750000 @ CLE \$750000 @ DAN \$5500000 @ DAN \$500000 WS ARI \$500000 WS NOR \$1000000 VS NOR \$1000000 VS PHI \$1000000 WS BUF \$750000 WS SFO \$750000 VS SFO \$750000 VS SFO \$750000 VS BUF \$750000 VS CAN \$750000 VS CAN \$75000 VS CAN \$75000 VS CAN \$75000 VS CAN \$75000 VS CAN \$75000 VS C	* * * * * * * *	42 15 11 1 0 8 2 19 63 -6 2 0 0 2 10 6 5 21 0 3 10 7
Drew Brees Brandon Jacobs LaDainian Tomlinson Thomas Jones Lee Evans Chad Ocho Cinco Muhsin Muhammad Todd Heap Stephen Gostkowski San Diego Chargers Ken Whisenhunt Dan Orlovsky Colt Brennan Kevin Kolb Selvin Young Darren Sproles DeShaun Foster Donnie Avery Justin Gage Ronald Curry Brandon Stokley Greg Olsen Visanthe Shiancoe Joe Nedney Pittsburgh Steelers	RB RB RB WR WR TE K DT C QB QB RB RB WR WR TE TE K D/ST	NYG SDG NYJ BUIN CARL BUIN CARL SDG ARI DET SDG SFO STLN CHIN SFO DET	\$750000 \$750000 \$750000 \$750000 \$750000 \$500000 \$450000 \$1000000 \$1000000 \$750000 \$750000 \$750000 \$750000 \$750000 \$750000 \$750000 \$750000 \$750000 \$750000 \$750000 \$750000 \$750000	VS PHI VS OAK @ SFO WS MIA WS MIA VS WAS @ SEA VS STL VS MIN WS BAL WS NYJ W AC WS CLE WS CAL WS CLE WS CAL WS CLE WS CAL WS CLE	* * * * * * * *	7 24 14 2 7 4 5 13 63 12 0 0 0 16 6 1 7 1 11 12 6 75	Drew Brees Brandon Jacobs LaDainian Tomlinson Thomas Jones Lee Evans Chad Ocho Cinco Muhsin Muhammad Todd Heap Stephen Gostkowski San Diego Chargers Ken Whisenhunt Dan Orlovsky Colt Brennan Kevin Kolb Selvin Young Darren Sproles DeShaun Foster Donnie Avery Justin Gage Ronald Curry Brandon Stokley Greg Olsen Visanthe Shiancoe Joe Nedney Pittsburgh Steelers	RB RB RWR WR TE K D/ST HC QB QB RB RB WR WR TE TE K D/ST	NYG SDG NYJ BUN CAR BAL SDG ARI DET WAS PHIN SDG SFO STL CHIN MIN OPIT	\$750000 VS CAR \$750000 @ TAM \$750000 @ SEA \$750000 @ SEA \$750000 @ DEN \$750000 @ DAL \$500000 @ DAL \$450000 @ TAM \$700000 WS NOR \$1000000 VS PHI \$1000000 VS PHI \$1000000 WS STO \$750000 WS STO \$750000 VS SFO \$750000 VS STO \$750000 VS STO \$7500000 VS STO \$750000 VS STO \$75000 VS STO \$75000 VS STO \$75000 VS STO \$75000 VS ST	* * * * * * * * *	42 15 11 1 0 8 2 19 63 -6 2 0 0 2 10 6 5 21 0 3 10 30 7 20
Drew Brees Brandon Jacobs LaDainian Tomlinson Thomas Jones Lee Evans Chad Ocho Cinco Muhsin Muhammad Todd Heap Stephen Gostkowski San Diego Chargers Ken Whisenhunt Dan Orlovsky Colt Brennan Kevin Kolb Selvin Young Darren Sproles DeShaun Foster Donnie Avery Justin Gage Ronald Curry Brandon Stokley Greg Olsen Visanthe Shiancoe Joe Nedney	RB RB RB WR WR TE K /ST HC QB RB RB WR WR TE K	NYG SDG NYJ BUN CAR BAL NDG ARI DET WAI DEN SDG SFO LHIN SFO CHIN SFO	\$750000 \$750000 \$750000 \$750000 \$750000 \$500000 \$450000 \$1000000 \$1000000 \$750000 \$750000 \$750000 \$750000 \$750000 \$750000 \$750000 \$750000 \$750000 \$750000 \$750000 \$750000 \$750000 \$750000	VS PHI VS OAK @ SFO WS MIA WS MIA VS WAS @ SEA VS STL VS MIN WS BAL WS NYJ W AC WS CLE WS CAL WS CLE WS CAL WS CLE WS CAL WS CLE	* * * * * * * *	7 24 14 2 7 4 5 13 63 12 0 0 0 16 6 1 7 1 11 11 12 6	Drew Brees Brandon Jacobs LaDainian Tomlinson Thomas Jones Lee Evans Chad Ocho Cinco Muhsin Muhammad Todd Heap Stephen Gostkowski San Diego Chargers Ken Whisenhunt Dan Orlovsky Colt Brennan Kevin Kolb Selvin Young Darren Sproles DeShaun Foster Donnie Avery Justin Gage Ronald Curry Brandon Stokley Greg Olsen Visanthe Shiancoe Joe Nedney	RB RB WR WR TE K /ST HC QB BB RB WR WR TE K	NYG SDG NYJ BUN CAR BAL NWE SARI DET S SFO STL MINO SFT NOR	\$750000 VS CAR \$750000 @ TAM \$750000 @ SEA \$750000 @ CLE \$750000 @ DAN \$5500000 @ DAN \$500000 WS ARI \$500000 WS NOR \$1000000 VS NOR \$1000000 VS PHI \$1000000 WS BUF \$750000 WS SFO \$750000 VS SFO \$750000 VS SFO \$750000 VS BUF \$750000 VS CAN \$750000 VS CAN \$75000 VS CAN \$75000 VS CAN \$75000 VS CAN \$75000 VS CAN \$75000 VS C	* * * * * * * *	42 15 11 1 0 8 2 19 63 -6 2 0 0 2 10 6 5 21 0 3 10 7



V&V Pantherz

Playoff Week 3

RealTime Fantasy

Drew Brees Thomas Jones LaDainian Tomlinson	QB RB RB	NOR NYJ SDG	\$1000000 \$750000 \$750000	vs CAR vs MIA vs DEN	*	58 4 37
Darren Sproles	RB	SDG	\$750000	vs DEN	*	35
Muhsin Muhammad	WR	CAR	\$750000	@ NOR	*	13
Brandon Stokley	WR	DEN	\$750000	@ SDG	*	4
Lee Evans	WR	BUF	\$750000	vs NWE	*	6
Visanthe Shiancoe	TE	MIN	\$500000	vs NYG	*	1
Joe Nedney	K	SFO	\$450000	vs WAS	*	9
San Diego Chargers	D/ST	SDG	\$500000	vs DEN	*	33
Ken Whisenhunt	HC	ARI	\$700000	vs SEA	*	12
Kevin Kolb	QB	PHI	\$1000000	vs DAL		0
Colt Brennan	QB	WAS	\$1000000	@ SFO		0
Dan Orlovsky	QB	DET	\$1000000	@ GNB		21
DeShaun Foster	RB	SFO	\$750000			17
Brandon Jacobs	RB	NYG	\$750000	@ MIN		0
Selvin Young	RB	DEN	\$750000	@ SDG		0
Chad Ocho Cinco	WR	CIN	\$750000	vs KAN		0
Ronald Curry	WR	OAK	\$750000	@ TAM		0
Justin Gage	WR	TEN	\$750000	@ IND		0
Donnie Avery	WR	STL	\$750000	@ ATL		10
Todd Heap	TE	BAL	\$500000			2
Greg Olsen	TE	CHI	\$500000	@ HOU		9
Stephen Gostkowski	K	NWE	\$450000	@ BUF		4
Pittsburgh Steelers	D/ST	PIT	\$500000	vs CLE		67
Sean Payton	HC	NOR	\$200000	vs CAR		-6
			\$18050000			

16-Mar-2009 12:48 PM Eastern

Week 1			Week 3		
Donovan McNabb Willie Parker RB Frank Gore RB Reggie Bush Larry Fitzgerald WR Michael Jenkins Bernard Berrian Chris Cooley John Kasay K Dallas Cowboys Mike Holmgren Jeff Garcia John Beck Joe Flacco GB Kevin Jones RB Michael Turner RB Ryan Torain RB Jason Avant Robert Meachem Steve Smith WR Jordy Nelson Alex Smith Matt Spaeth TE John Carney K RB RB RB Willie Parker RB	ATL \$750000 VS DE MIN \$750000 @ GI WAS \$500000 @ NY CAR \$450000 @ CI SEA \$200000 @ NY MIA \$1000000 VS NY BAL \$1000000 VS NY BAL \$1000000 VS CI CHI \$750000 @ IN ATL \$750000 @ OP PHI \$750000 VS TANYG \$750000 VS WAR NYG \$7500	J * 45	Donovan McNabb Michael Turner RB Willie Parker RB Reggie Bush Larry Fitzgerald Michael Jenkins Bernard Berrian Chris Cooley John Kasay Kan Francisco 49ers Mike Holmgren Joff Garcia John Beck Joe Flacco Kevin Jones RB Frank Gore RB Ryan Torain RB Jason Avant Robert Meachem Steve Smith MR Alex Smith Anthony Fasano Johs John Carney Dallas Cowboys John Fox HC RB Willie RB WR RD RB RB RF RB	ATL \$750000 vs KAN * MIN \$750000 vs CAR * WAS \$500000 vs CAR * WAS \$500000 vs ARI * CAR \$450000 @ MIN * SEA \$200000 vs DET * SEA \$200000 vs STL * TAM \$1000000 @ CHI MIA \$1000000 @ NWE BAL \$1000000 vs CLE CHI \$750000 vs DET DEN \$750000 vs DET DEN \$750000 vs DET DEN \$750000 vs DR PHI \$750000 vs PIT NOR \$750000 vs DR NYG \$750000 vs CIN NYG \$750000 vs DAL TAM \$400000 @ CHI MIA \$400000 @ CHI MIA \$400000 @ CHI MIA \$400000 @ NWE NYG \$500000 vs CIN	18 49 4 26 21 1 7 7 5 49 12 0 0 0 5 1 1 36 0 2 2 8 6 4 9 1 1 1 1 1 1 1 1 1 1 1 1 1 1 1 1 1 1
Week 2			Week 4		
Donovan McNabb QB Reggie Bush RB Willie Parker RB Michael Turner RB Bernard Berrian WR Michael Jenkins WR Larry Fitzgerald WR Chris Cooley TE John Kasay K Dallas Cowboys D/S Mike Holmgren HC Joe Flacco QB John Beck QB Jeff Garcia QB Ryan Torain RB Frank Gore RB Kevin Jones RB Jordy Nelson WR Steve Smith WR Robert Meachem WR Matt Spaeth TE Alex Smith TE Alex Smith TE John Carney K San Francisco 49ers John Fox	ATL \$750000 @ TA ARI \$750000 vs MI WAS \$500000 vs NC CAR \$450000 vs PH SEA \$200000 vs PH SEA \$200000 vs SF BAL \$1000000 vs AT DEN \$750000 vs AT DEN \$750000 @ SE CHI \$750000 @ CA GNB \$750000 @ CA GNB \$750000 @ CA GNB \$750000 @ CA GNB \$750000 @ DA PIT \$400000 @ CA TAM \$400000 vs AT NYG \$500000 @ ST	S * 22 E * 20 M * 6 M * 0 M * 20 R * 7 * 10 * 61 O * -6 O 0 O 0 O 0 O 0 O 0 O 0 O 0 O	Donovan McNabb QB Reggie Bush RB Frank Gore RB Michael Turner RB Bernard Berrian WR Michael Jenkins WR Larry Fitzgerald WR Chris Cooley TE John Kasay K Dallas Cowboys D/S John Fox HC Joe Flacco QB John Beck QB Jeff Garcia QB Ryan Torain RB Willie Parker RB Kevin Jones RB Jordy Nelson WR Steve Smith WR Robert Meachem WR Anthony Fasano TE Alex Smith TE John Carney K San Francisco 49ers MC	ATL \$750000 @ CAR * ARI \$750000 @ NYJ * WAS \$500000 @ DAL * CAR \$450000 vs ATL * T DAL \$500000 vs WAS * CAR \$700000 vs ATL * BAL \$1000000 @ PIT MIA \$1000000 vs GNB DEN \$750000 @ KAN PIT \$750000 vs BAL CHI \$750000 vs BAL CHI \$750000 vs PHI GNB \$750000 @ TAM NYG \$750000 vs SFO NOR \$750000 vs SFO PHI \$750000 vs SFO PHI \$750000 vs SFO PHI \$750000 vs SFO PHI \$750000 chye> NOR \$750000 chye> TAM \$400000 vs GNB NYG \$500000 chye> TAM \$400000 vs GNB NYG \$500000 chye>	24 5 16 8 7 3 17 2 7 24 12 16 0 0 0 0 1 1 3 0 0 8 0 0 0 0 0 0 0 0 0 0 0 0 0 0 0 0

16-Mar-2009 12:48 PM Eastern

Week 5			Week 7	
Donovan McNabb Michael Turner RB Frank Gore RB Reggie Bush RB Larry Fitzgerald Bernard Berrian Steve Smith Chris Cooley John Carney Dallas Cowboys John Fox John Fox John Beck Joe Flacco Kevin Jones Willie Parker RB Ryan Torain Michael Jenkins Jason Avant Robert Meachem WR Jordy Nelson Alex Smith Anthony Fasano John Kasay San Francisco 49ers RB Michael Jenkins MR	CAR \$700000 vs KAN * TAM \$1000000 @ DEN MIA \$1000000 vs SDG BAL \$1000000 vs TEN CHI \$750000 @ DET PIT \$750000 @ JAC DEN \$750000 vs TAM ATL \$750000 vs WAS NOR \$750000 vs WAS NOR \$750000 vs MIN GNB \$750000 vs ATL TAM \$400000 vs SDG CAR \$450000 vs KAN	13 32 15 41 17 22 2 21 15 39 12 11 0 7 5 0 0 3 0 3 1 1 4 1 1 4 1 1 1 1 1 1 1 1 1 1 1 1 1	Jeff Garcia Frank Gore Reggie Bush Ryan Torain Bernard Berrian Wif Robert Meachem Wif Jordy Nelson Chris Cooley John Carney San Francisco 49ers John Fox Donovan McNabb QE John Beck Joe Flacco Kevin Jones Michael Turner Willie Parker Larry Fitzgerald Michael Jenkins Wif Jason Avant Steve Smith Anthony Fasano FRE RE RE RE RE Larry Fitzgerald Wif Alex Smith Alex Smith Anthony Fasano John Kasay K RE	B SFO \$750000 @ NYG * 8 B NOR \$750000 @ CAR * 6 B DEN \$750000 @ CAR * 6 B DEN \$750000 @ WWE * 0 I'R MIN \$750000 @ CHI * 14 I'R NOR \$750000 @ CAR * 0 I'R GNB \$750000 WS IND * 1 E WAS \$500000 VS CLE * 3 NYG \$750000 VS NOR * 12 NYG \$750000 VS NOR * 12 NYG \$750000 VS MIN 0 NYG \$750000 VS MIN 0 NYG \$750000 VS POPP 0 NYG \$750000 VS POPP 0 NYG \$750000 VS SFO 3 NYG \$750000 VS SEA 2 NYG \$750000 VS SEA 2 NYG \$750000 VS SEA 2
Mike Holmgren HC	SEA \$200000 @ NYG \$17900000	-6	Mike Holmgren HC	
Week 6			Week 8	
Donovan McNabb Reggie Bush RB Frank Gore Michael Turner RB Robert Meachem Bernard Berrian Larry Fitzgerald Chris Cooley John Fox John Fox John Fox John Beck Jeff Garcia RB Willie Parker Kevin Jones RB Jordy Nelson Steve Smith Michael Jenkins Anthony Fasano Alex Smith John Kasay San Francisco 49ers Michael Jenking KR RB KRB KRB KRB KRB KRB KRB KRB KRB K	CAR \$700000 @ TAM * BAL \$1000000 @ IND MIA \$1000000 @ HOU TAM \$1000000 vs CAR DEN \$750000 vs JAC PIT \$750000 @ SPO CHI \$750000 @ ATL GNB \$750000 @ SEA NYG \$750000 @ SEA NYG \$750000 Ws CHI MIA \$400000 vs CHI MIA \$400000 vs CAR CAR \$450000 @ TAM	29 24 25 10 0 24 13 2 2 23 -6 12 0 20 0 0 4 9 1 5 1 10 3 30	John Fox Joe Flacco John Beck Jeff Garcia Reggie Bush Willie Parker Kevin Jones Jordy Nelson Wason Avant Bernard Berrian Anthony Fasano Alex Smith John Carney K HC QE	B SFO \$750000 vs SEA * 18 B ATL \$750000 @ PHI * 8 I'R NYG \$750000 @ PHI * 4 I'R NYG \$750000 @ PHI * 4 I'R NOR \$750000 @ PHI * 5 I'R ATL \$750000 @ PHI * 5 I'R ARI \$750000 @ DET * 7 CAR \$450000 vs ARI * 16 E WAS \$500000 vs ARI * 11 I'ST SFO \$500000 vs ARI * 12 B BAL \$1000000 vs OAK 31 B MIA \$1000000 vs OAK 31 B MIA \$1000000 vs OAK 31 B DEN \$750000 vs OAK 31 B DEN \$7



Week 9		Week 11
Donovan McNabb Michael Turner Ryan Torain RB Larry Fitzgerald Bernard Berrian Steve Smith Chris Cooley Anthony Fasano John Carney Mike Holmgren Jeff Garcia John Beck Joe Flacco Kevin Jones Willie Parker Frank Gore Reggie Bush Michael Jenkins Myr Jason Avant Robert Meachem Jordy Nelson Alex Smith John Kasay San Francisco 49ers John Fox MR RB	B ATL \$750000 @ OAK * 24 B DEN \$750000 vs MIA * 0 B ARI \$750000 vs MIA * 0 R ARI \$750000 vs MIA * 2 R NYG \$750000 vs HOU * 21 R NYG \$750000 vs DAL * 8 E WAS \$500000 vs DAL * 7 E MIA \$400000 @ DEN * 3 NYG \$500000 vs DAL * 5 ST DAL \$500000 vs DAL * 6 B TAM \$1000000 @ NYG * 61 C SEA \$200000 vs PHI * -6 B TAM \$1000000 @ KAN 39 B MIA \$1000000 @ DEN 00 B NIA \$10000000 @ DEN 00 B NIA \$100000000 @ DEN 00 B NIA \$10000000 @ DEN 00 B NIA \$10000000 @ DEN 00 B NIA \$10000000000 & DEN 00 B NIA \$1000000000000000000000000000000000000	Donovan McNabb QB PHI \$1000000
Week 10	\$1.1000000	Week 12
Donovan McNabb Ryan Torain RB Ryan Torain RB Frank Gore Michael Turner RB Bernard Berrian Michael Jenkins Larry Fitzgerald Anthony Fasano John Carney San Francisco 49ers John Fox Joe Flacco GB John Beck Jeff Garcia Reggie Bush Willie Parker Revin Jones Steve Smith Robert Meachem Jason Avant Alex Smith Chris Cooley John Kasay D/S Mike Holmgren RB	B DEN \$750000 @ CLE * 18 B SFO \$750000 @ ARI * 13 B SFO \$750000 vs NOR * 24 R MIN \$750000 vs NOR * 24 R ATL \$750000 vs NOR * 7 R ARI \$750000 vs SFO * 10 E MIA \$400000 vs SFO * 10 NYG \$500000 @ ARI * 48 C CAR \$700000 @ OAK * 12 ST SFO \$500000 @ ARI * 48 C CAR \$700000 @ OAK * 12 B BAL \$1000000 @ HOU 29 B MIA \$1000000 vs SFA 0 B TAM \$1000000 vs SFA 0 B TAM \$1000000 ws SFA 0 B NOR \$750000 @ ATL I/R 0 B PIT \$750000 ws IND 0 B NOR \$750000 @ ATL I/R 0 B PIT \$750000 vs NYD 0 B NOR \$750000 @ HOU 1 B NOR \$750000 @ HOU 1 B NOR \$750000 @ HOU 1 B NOR \$750000 ws SFA 0 B ST AM \$400000 vs SFA 0 B NOR \$750000 @ ATL I/R 0 B ST	Donovan McNabb QB PHI \$1000000 @ BAL * -5 Frank Gore RB SFO \$750000 @ DAL * 4 Willie Parker RB SFO \$750000 vs CIN * 5 Michael Turner RB ATL \$750000 vs CAR * 56 Bernard Berrian WR MIN \$750000 ½ JAC 2 Michael Jenkins WR ATL \$750000 ½ JAC 2 Michael Jenkins WR ATL \$750000 ½ JAC 2 Michael Jenkins WR ARI \$750000 ½ JAC 2 Michael Jenkins WR ARI \$750000 ½ JAC 2 Michael Jenkins WR ARI \$750000 ½ SAC 2 Michael Jenkins WR ARI \$750000 ½ SAC 2 John Carney K NYG \$500000 ½ SAL 1 3 John Fox



Week 13		Playoff Week 1
Joe Flacco Michael Turner Willie Parker Frank Gore Larry Fitzgerald Michael Jenkins Bernard Berrian Chris Cooley John Carney Dallas Cowboys John Fox Donovan McNabb Jeff Garcia John Beck Kevin Jones Reggie Bush Ryan Torain Jason Avant Robert Meachem Steve Smith Jordy Nelson Alex Smith Anthony Fasano John Kasay San Francisco 49ers Mike Shanahan	QB BAL \$1000000 @ CIN * 37 RB ATL \$750000 @ SDG * 20 RB PIT \$750000 @ NWE * 11 RB SFO \$750000 @ BUF * 9 WR ARI \$750000 @ PHI * 18 WR ATL \$750000 @ SDG * 2 WR MIN \$750000 @ WAS * 13 D/ST DAL \$500000 VS SEA * 75 HC CAR \$700000 @ GNB * 12 QB PHI \$10000000 VS SEA * 75 HC CAR \$700000 @ GNB * 12	Joe Flacco
Week 14 Joe Flacco Frank Gore Willie Parker Michael Turner Braylon Edwards Bernard Berrian Larry Fitzgerald Chris Cooley John Carney Dallas Cowboys John Fox John Beck Jeff Garcia Donovan McNabb Ryan Torain Kevin Jones Steve Smith Robert Meachem Jason Avant Michael Jenkins Anthony Fasano Alex Smith John Kasay San Francisco 49ers Mike Shanahan	QB BAL \$1000000 vs WAS * 12 RB SFO \$750000 vs NYJ * 14 RB PIT \$750000 vs DAL * 4 RB ATL \$750000 @ NOR * 15 WR CLE \$750000 @ TEN * 3 WR MIN \$750000 @ DET * 2 WR ARI \$750000 @ BAL * 1 K NYG \$500000 vs STL * 13 TE WAS \$500000 @ BAL * 1 K NYG \$500000 vs PHI * 1 D/ST DAL \$500000 @ PIT * 48 HC CAR \$700000 vs TAM * 12 QB MIA \$1000000 @ BUF 0 QB TAM \$1000000 @ NYG 23 RB DEN \$750000 ws KAN I/R 0 RB CHI \$750000 vs KAN I/R 0 RB CHI \$750000 vs ATL 0 WR NYG \$750000 ws ATL 0 WR NYG \$750000 @ NYG 0 WR ATL \$750000 Ws TAM 8 D/ST SFO \$500000 vs NYJ 27 HC DEN \$650000 vs NYJ 27 HC DEN \$650000 vs NYJ 27 HC DEN \$650000 vs NYJ 12	Joe Flacco

Vila Cowboyz 07

Playoff Week 3

Joe Flacco	QB	BAL	\$1000000	vs JAC	*	20
Michael Turner	RB	ATL	\$750000	vs STL	*	48
Willie Parker	RB	PIT	\$750000	vs CLE	*	26
Frank Gore	RB	SFO	\$750000	vs WAS	*	7
Larry Fitzgerald	WR	ARI	\$750000	vs SEA	*	30
Bernard Berrian	WR	MIN	\$750000	vs NYG	*	14
Braylon Edwards	WR	CLE	\$750000	@ PIT	*	0
Chris Cooley	TE	WAS	\$500000	@ SFO	*	5
John Carney	K	NYG	\$500000	@ MIN	*	21
Dallas Cowboys	D/ST	DAL	\$500000	@ PHI	*	13
John Fox	HC	CAR	\$700000	@ NOR	*	12
Donovan McNabb	QB	PHI	\$1000000	vs DAL		32
Jeff Garcia	QB	TAM	\$1000000	vs OAK		22
John Beck	QB	MIA	\$1000000	@ NYJ		0
Kevin Jones	RB	CHI	\$750000	@ HOU		0
Ryan Torain	RB	DEN	\$750000	@ SDG	I/R	0
Michael Jenkins	WR	ATL	\$750000	vs STL		7
Jason Avant	WR	PHI	\$750000	vs DAL		0
Robert Meachem	WR	NOR	\$750000	vs CAR		9
Steve Smith	WR	NYG	\$750000	@ MIN		2
Alex Smith	TE	TAM	\$400000	vs OAK		0
Anthony Fasano	TE	MIA	\$400000	@ NYJ		9
John Kasay	K	CAR	\$450000	@ NOR		14
San Francisco 49ers	D/ST	SFO	\$500000	vs WAS		32
Mike Shanahan	HC	DEN	\$650000	@ SDG		-6
			\$17600000			